

Laser Professor of Clear Lake, Inc.
230 Biology & Medical Multimedia Courseware Titles for Education
Volume 10, Number 1





"Bringing Technology to Education"

Welcome to Laser Professor's Educational Software Catalog. Your source for the most comprehensive collection of specialized software for the educational and medical community. Since its founding in 1989, Laser Professor has been committed to serving the educational needs of its corporate and training clients. Our team consists of highly qualified advisors who have extensive experience in education, technology development, marketing of interactive technologies, finance and accounting. Members of management have a combined experience of over sixty-three years in developing and marketing multimedia technology. Because of our experience we can offer clients consulting services, develop custom software solutions, or supply the latest software titles off the shelf at reasonable prices. Our knowledge and experience can help ease the transition to the high-tech environment for corporate and educational institutions.

Laser Professor has been the original resellers nationwide for A.D.A.M. software since its arrival on the market. Our Medical Education Sales division has expanded to include the latest available interactive and CD-ROM titles in the educational market. Our staff works closely with Medical Schools, Senior and Junior Colleges, and Medical Technology programs to provide the resources students need to learn and we are actively involved in the development of software.

Laser Professor collaborates with educators to identify available software and hardware specifically suited to the client's unique environment. Custom development includes Web based education.

Laser Professor has extensive experience in establishing multimedia training centers utilizing stand alone systems or broad band networks. These learning centers include business training, OSHA standards, computer skill, memory improvement, academic programs and site specific safety programs.

To find out more about a product, or to order call:

Phone: I-800-555-0335 Local: 281-333-5550 FAX: 281-333-5511

On-Line: www.laserprofessor.com

E-mail: laserprofessor.com

We look forward to serving your needs.

Table of Contents

A.D.A.M.	1-5
Anatomicals	14-15
Alternative Medicine	- 11
Critical Concepts	10
CyberEd	6-7
Cogito	8-9
General	17-25
Nursing	16
Primal	12-13
Student	26-27

Licensing varies by its respective manufacturer. Please call with any questions on licensing agreements.

We accept Mastercard, VISA, American Express, checks, money orders, and Purchase Orders. Products are shipped UPS Ground. Prices are subject to change without notification. Please call to verify product availability and price.

Laser Professor Of Clear Lake, Inc.

Texas QISV

Federal ID #76-0291523

Phone: I-800-550-0335

Local: 281-333-5550

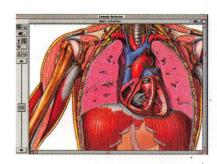
Fax: 281-333-5511

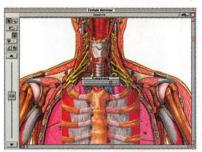
E-mail: laserprofessor.com

A.D.A.M. Interactive Anatomy & 3D Library Volume 1 & 2

A.D.A.M. Interactive Anatomy & 3D Library Volume 1 & 2 is an exciting interactive learning and teaching CD-ROM that dramatically enhances the study of human anatomy and related topics. A powerful application that provides layer-by-layer dissection of the human anatomy, point-and-click identification of over 20,000 anatomical structures, a full suite of search, indexing, and cross-referencing capabilities. Over 400 new supplemental "pinned images" illustrations and cadaver pro-section photographs are included to greater enhance your experience. Not only do you get the highest quality illustrations in the business, but now get photographs from actual human dissection, complete with pinned structures, to compare and learn. 3D models allow the viewer to visualize hundreds of specific structures down to the smallest details. In addition to standard rotation, A.D.A.M.'s 3D models provide for exploded views, transparency effects and fly-through sequences.

A.D.A.M. "Slide Show" - An easy-to-use authoring and annotation tool that supports development of interactive lessons and courseware using A.D.A.M. imagery, while retaining the full interactive capabilities of *Interactive Anatomy*. Lessons can be easily and quickly distributed via diskette, local network, or the Internet. Slide Show provides the solution to add new, specific "pedagogy" to the graphically rich A.D.A.M. Anatomy Database.





Specify Macintosh or Windows

Single \$495 #ADA001 Lab Pack (6) \$1,995 #ADA002

Note: Student products on page 26

AIA - Dissection Manual CD-ROM (John Mikus PH.D.)

A complete guide that directs students through a dissection of each area of the human body and emphasizes those structures needed in an anatomy course, utilizing AIA. Available on CD-ROM or download from the web.

\$20 #ADA003

AIA - Dissection Manual (Sanner & Greer)

A layer by layer approach to dissection, using exercises pre-test in the authors classrooms and laboratories. (424 pages) \$28 #ADA004

AIA - The Practical User's Guide (William C. Kleinelp, Jr.)

Easy to use. A quick introduction to AIA and the preparation of slide shows. (51 pages)

Paperback \$7 #ADA005

A.D.A.M. Anatomy Practice

Students can review thousands of pinned structures within hundreds of anatomical images. Compare up to four images simultaneously including illustrations, radiographs and cadaver photographs. Attach notes to important images and structures for quick study and review. Images and associated notes can be printed for review. A testing mode contains more than 14,000 possible identification questions and over 700 possible objective questions.

Mac/Win Hybrid CD-Rom

Single \$99 #ADA006 Lab Pack (6) \$449 #ADA007

Note: Student products on page 26



A.D.A.M. Practice Practical

A.D.A.M. Practice Practical combines 15,000 questions with over 500

detailed A.D.A.M. illustrations, cadaver photographs and radiographs. Simulate gross anatomy practical exams complete with "pinned" atlas images and time limits, just like in the lab. Customize tests by region, system, or your specific course syllabus. It's a must for every anatomy student.

Mac/Win Hybrid CD-Rom

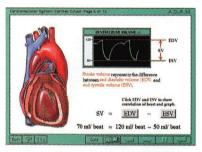
Single \$99 #ADA008 Lab Pack (6) \$449 #ADA009

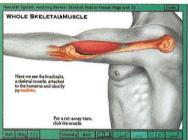
Note: Student products on page 26

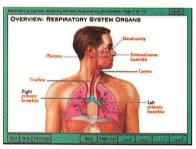
Internet: http://www.laserprofessor.com E-mail: laserprofessor.com

Interactive Physiology Instructor's Edition Bundle

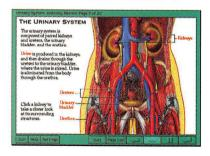
With the *Interactive Physiology Instructor's Edition* you get everything you'll need to convey physiological concepts and practices to your students right at your fingertips. Included with the seven Interactive Physiology CD's, you'll get Anatomy Practice, and a Teachers Guide. Perfect for lecture or lab, this bundle is filled with detailed animation, video, sound and engaging quizzes and games that will help you bring physiology to life.











The Interactive Physiology Instructor's Edition contains the following:

CARDIOVASCULAR SYSTEM

- Heart Physiology Anatomy Review of the Heart
- Intrinsic Conduction System
- Cardiac Action Potential
- Cardiac Cycle
- Cardiac Output
- Anatomy Review of Blood Vessel Structure and Function
- Measuring Blood Pressure
- Factors that Affect Blood Pressure
- Blood Pressure Regulation
- Autoregulation and Capillary Dynamics

MUSCULAR SYSTEM

- Anatomy Review: Skeletal Muscle Tissue
- The Neuromuscular Junction
- Sliding Filament Theory
- Muscle Metabolism
- Contraction of Motor Units
- Contraction of Whole Muscle

RESPIRATORY SYSTEM

- Anatomy Review: Respiratory Structures
- Pulmonary Ventilation
- Gas Exchange
- Gas Transport
- Control of Respiration

NERVOUS SYSTEM I

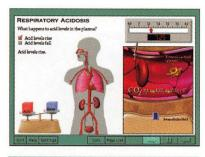
The Neuron: The Action Potential

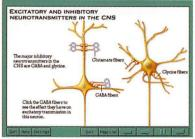
- Orientation
- Anatomy Review
- Action Potential
- Voltage Gated Ion Channels
- Membrane Potential

URINARY SYSTEM

- Anatomy Review
- Glomerular Filtration
- Early Filtrate Processing
- Late Filtrate Processing

A.D.A.M.





FLUIDS & ELECTROLYTES

- Introduction to Body Fluids
- Water Homeostasis
- Electrolyte Homeostasis
- Acid/Base Homeostasis

NERVOUS SYSTEM II

The Neuron: Synaptic Potentials and Neurotransmitters

- Anatomy Review: Synapses
- Chemically Gated Ion Channels
- Synaptic Transmission
- Synaptic Potentials and Cellular Integration

A.D.A.M. Anatomy Practice

Students can review thousands of pinned structures within hundreds of anatomical images. Compare up to four images simultaneously including illustrations, radiographs and cadaver photographs. Attach notes to important images and structures for quick study and review. Images and associated notes can be printed for review. A testing mode contains more than 14,000 possible identification questions and over 700 possible objective questions.

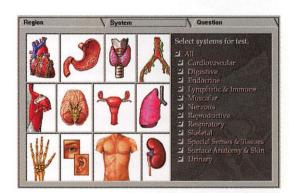
A.D.A.M. Anatomy Practice features:

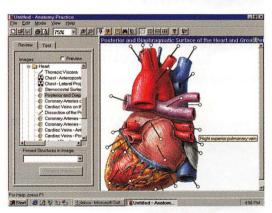
- Review thousands of pinned structures in nearly 500 images
- Navigate easily to view structures in related images
- Print lessons that are available as Microsoft Word documents and Adobe Acrobat PDF files
- Customize tests to focus on specific regions and systems
- Focus testing by using the Search feature to narrow answer options
- Sample Anatomy Practice by requesting a demonstration disk

Mac/Win Hybrid CD-ROM

This package includes Interactive Physiology (7 modules), Anatomy Practice and an Instructor's Guide. Single \$495 #ADA010 Lab Pack (6) \$1,995 #ADA011 Interactive Physiology Modules may be purchased individually Single \$99 #ADA012 Lab Pack (6) \$449 #ADA013

Note: Student products on page 26



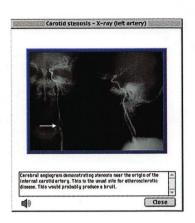


Call for Network and Site Licensing. Visit our web site: laserprofessor.com or call 1-800-550-0335

A.D.A.M.

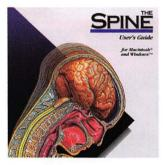
A.D.A.M. Iliad

Iliad is a medical expert software CD-ROM program which covers more than 930 diseases and 1500 syndromes and provides treatment protocols for each including the ICD-9 codes for each diagnosis. There are 13,900 disease manifestations covering topics in Internal Medicine, Sports Medicine, Pediatrics, Dermatology, Psychiatry, OB/GYN, Peripheral Vascular Diseases and Sleep Disorders. Iliad acts as an expert consultant that provides a differential diagnosis, or acts as a second opinion, to critique a presumptive diagnosis. The program can even assist in selecting the most appropriate and cost-effective data at any stage in the patient work up. The program also comes loaded with "90 simulated patient cases" that can be used to test specific diagnostic problem solving skills. Four modes: Consulting, Critiquing, Simulations, and Reference. Iliad can also be used as a medical textbook reference source. The Reference mode allows the user to browse the diagnostic profiles of over 1200 pathology images.



Specify Macintosh or Windows

Single \$295 #ADA014 Lab Pack (6) \$995 #ADA015



A.D.A.M.'s Spine

The Ultimate In Spine Support:

Spinal Anatomy - Contains 9 animation on spinal anatomy from its basic structure to its most detailed mechanics. It begins with the basic bony anatomy and follows with separate detailed demonstrations of the cervical, thoracic, lumbar; and sacral vertebrae. Two additional animation illustrate the structure and function of the soft tissue of the spine and intervertebral discs as well as spinal cord anatomy.

Spinal Injury - Includes 13 animation on various spinal injuries. Injury concepts include: hyperflexion, hyperextension, compression, and spinal cord syndromes. Syndromes demonstrated include: subluxation, unilateral and bilateral dislocation with facet lock, wedge fracture, and burst fracture. A separate anima-

tion demonstrates the common causes and physical results of intervertebral disc degeneration.

Spinal Surgery - Contains 12 animation covering the major surgical procedures for the injured spine. Procedures include: anterior cervical dissectomy; lumbar dissectomy with interbody fusion, foraminotomy; facetectomy; decompression laminectomy; laminotomy and the hip bone autograft harvest. Also included is a surgical hardware and fusion overview demonstrating cervical wire fixation, Harrington rod fixation, Luque rod fixation, Cotrel-DuBosset rod fixation and Steffe plate and pedicle screw fixation.

Spine Bundle CD-ROM allows you to create your own PowerPoint documents, export images or animations.

+VHS Tape-60 minute tape

Mac/Win Hybrid CD-ROM

The Spine Bundle \$149 #ADA016 Lab Pack (6) \$675 #ADA015

Note: Student product on page 26



A.D.A.M. Media

A.D.A.M. Media contains over 400 anatomical illustrations and 65 animation clips for use in presentations and on web pages displayed on an internet. All images are in a JPEG format while movies are in QuickTime format, making them compatible with the most

popular presentation packages such as: PowerPoint, Adobe Photoshop and A.D.A.M. Interactive Anatomy.

Mac/Win Hybrid CD-ROM
Single \$89 #ADA018 Lab Pack (6) \$395 #ADA019



A.D.A.M. MediaPro

A.D.A.M. MediaPro contains over 2,000 anatomical clinical illustrations for you to use in presentations and on web pages displayed on the Internet. These images are organized into 4 collections: Normal, Trauma, Pathological and

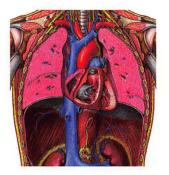
Surgical. The individual collections are then further organized into regional subsets for easier access and identification. All of the images are in a JPEG format, making them compatible with the most popular presentation packages available, such as: PowerPoint and Adobe PhotoShop.

Please Note: A.D.A.M. MediaPro is restricted to authorized educational institutions.

Mac/Win Hybrid CD-ROM
Single \$195 #ADA020 Lab Pack (6) \$749 #ADA021

A.D.A.M. Essentials High School Suite

The Essentials High School Suite provides the ideal interactive anatomy and physiology multimedia software tools for human anatomy and AP biology courses in grades 9-12. The latest award-winning CD-ROM packages (A.D.A.M.'s The Inside Story, Life's Greatest Mysteries, 9 Month Miracle and The Cardiovascular Module from the A.D.A.M./Benjamin-Cummings Interactive Physiology series) are combined with an intuitive Teacher's Guide to create a visually rich and comprehensive high school level curriculum.

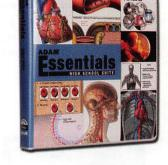


THE INTERACTIVE PHYSIOLOGY CARDIOVASCULAR MODULE

Dynamically presented topics relating to heart and blood vessel physiology to help master difficult concepts. Detailed animation brings complex physiological systems to live. Topics covered in this system include:

Anatomy Review: The Heart

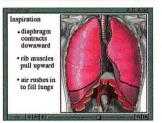
- Cardiac action potential
- Cardiac output
- Intrinsic conduction system
- Cardiac cycle



Anatomy Review: Blood Vessel Structure and Function

- Factors that affect the blood pressure
- Blood pressure regulation
- Measuring blood pressure
- Autoregulation and capillary dynamics



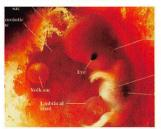


A.D.A.M. THE INSIDE STORY

A.D.A.M. The Inside Story '97 School Edition is a multimedia introduction to the secrets of the human body. Explore the body layer-by-layer, then join modern day Adam and Eve as the body's miracles come alive with entertaining animation, video, and sound in their Family Scrapbook. The combination of A.D.A.M.'s high-quality imagery and compelling "inside the body" approach to learning make this title an invaluable tool for introductory study of the human body. Makes a great compliment to any Anatomy and Physiology Health Physical Education Human Biology or Health Career Class.

LIFE'S GREATEST MYSTERIES

Ever wonder why you can remember some things, yet forget others? What causes gray hair? Headaches? Or cancer? *Life's Greatest Mysteries* uses amazing animation, fascinating factoids, interactive games, and *A.D.A.M.* Software's award-winning medical illustrations to give you and your family answers to dozens of life's most intriguing questions.




NINE MONTH MIRACLE

Nine Month Miracle - School Edition, is a Winner of Newsweek Magazine's prestigious "Editor's Choice" award. A fascinating multimedia journey into the miracle of pregnancy and childbirth, focusing on fetal development.

A.D.A.M.'s Essential Suite includes a Teacher's Guide covering the four CD-ROM's above.

Specify Macintosh or Windows

Single \$149 #ADA022 Lab Pack (5) \$449 #ADA023



A.D.A.M. The Inside Story Complete

A.D.A.M. The Inside Story Complete provides the ideal interactive anatomy and multimedia software tools for Life Sciences. A.D.A.M. The Inside Story, and Life's Greatest Mysteries, are combined with an intuitive Teacher's Guide CD to create a visually rich and comprehensive curriculum, covering the two CD-ROM's above.

Specify Macintosh or Windows

Single \$79 #ADA024 Lab Pack (5) \$249 #ADA025

Cyber Ed delivers the power of interactive multimedia in your science curriculum, with a series of CD-ROMs that meet high educational standards. Programs that present complete, accurate and up-to-date biological concepts and theories in an interesting and motivational manner. Dedicated to updating their programs with the latest in scientific thought. Abstract concepts and hard to visualize processes become clear with computer animation that incorporate full color 3D models, photographs, electron-micrographs, and two-dimensional renderings.

The CD-ROM will compliment most textbooks at the secondary and introductory college levels.

Titles





INTRODUCTION TO BIOLOGY SERIES

#CYB001	Biology: The Study of Life	\$79
#CYB002	NEW - Exploring Biology: Careers & Issues	\$139
#CYB003	Intro Series (less 5%)	\$208
Mac/Win F	Hybrid CD-ROM	




THE ENERGY & CHEMISTRY OF LIFE

#CYB004	Cellular Respiration	\$139
#CYB005	Photosynthesis	\$139
#CYB006	Enzymes	\$129
#CYB007	Biochemistry: The Chemistry of Life	\$139
#CYB008	Energy & Chemistry of Life Series (less 10%)	\$494
Mac/Win H	Iybrid CD-ROM	



CELL STRUCTURE & SPECIALIZATION

#CYB009	UPGRADE - Inside the Cell	\$119
#CYB010	The Plasma Membrane & Cellular Transport	\$99
#CYB011	Mitosis	\$129
#CYB012	Meiosis	\$139
#CYB013	Blood & Immunity	\$139
#CYB014	Cell Structure & Specialization Series (less 10%)	\$566
Mac/Win F	Hybrid CD-ROM	



GENETICS & EVOLUTION

#CYB015	Mendel's Principles of Heredity	\$129
#CYB016	DNA: The Molecule of Life	\$109
#CYB017	From DNA to Protein	\$129
#CYB018	Investigating Heredity	\$129
#CYB019	NEW - Genetic Engineering	\$139
#CYB020	Evolution	\$139
#CYB021	Total Genetics & Evolution Series (less 10%)	\$701
Mac/Win H	Hybrid CD-ROM	



ECOLOGY SERIES

#CYB022	The Biosphere	\$99
#CYB023	Food Chains & Webs	\$89
#CYB024	Population Ecology	\$99
#CYB025	NEW - Human Impacts on the Environment	\$109
#CYB026	Ecology Series (less 5%)	\$379
Mac/Win H	Hybrid CD-ROM	

CYBER ED







FROM VIRUSES TO PLANTS SERIES

#CYB027	Viruses & Bacteria	\$129
#CYB028	Protista	\$99
#CYB029	Fungi	\$129
#CYB030	The Leaf	\$99
#CYB031	Roots & Stems	\$99
#CYB032	From Viruses to Plants Series (less 10%)	\$503
Mac/Win F	Juhrid CD-ROM	

THE ANIMAL KINGDOM SERIES

#CYB033	NEW - Sponges	\$99
#CYB034	NEW - Cnidarians	\$99
#CYB035	NEW - Mollusks	\$119
#CYB036	NEW - Arthropods	\$129
#CYB037	NEW - The Vertebrates	\$119
#CYB038	Birds: Characteristics & Adaptations	\$89
#CYB039	Total Animal Kingdom Series (less 10%)	\$620
Mac/Win F	Hybrid CD-ROM	

COMPLETE 32 TITLE SERIES

#CYB040	Complete 32 (less 20%)	\$3,062
Mac/Win Hy	brid CD-ROM	

1999 NEW TITLE SERIES

Including the Following Titles:

Arthopods, Cnidarians, Exploring Biology: Careers & Issues, Genetic Engineering, Human Impacts on the Environment, Mollusks, Sponges, and The Vertebrates.

#CYB041 1999 New Titles Series (less 5%)

Mac/Win Hybrid CD-ROM

\$841

DissectionWorks Series

Developed by teachers for teachers, these programs combine the detailed study of dissection with computer technology to bring you an effective means of sharing the intricacies of anatomy. Ideal for standard biology or life science classes, as well as special education / remedial courses.

#CYB042	Frog	\$59
#CYB043	Fetal Pig	\$59
#CYB044	Crayfish	\$59
#CYB045	Earthworm	\$59
#CYB046	Perch	\$59
#CYB047	DissectionWorks Deluxe	\$199
A AVA TILL	'LCD DOM	

Mac/Win Hybrid CD-ROM

Interactive Biology Micro Test Bank

Is a powerful, easy to use test generation package that simplifies the time consuming task of maintaining question banks and creating tests. Teachers can now create their own custom printed and computer scored on-screen tests using over 1700 categorized questions correlated to the Interactive Biology Series. Select test question once and the program will create both printed and on-screen tests using one test bank.


Specify Macintosh or Windows
Single \$199 Network \$649 Questions Disk Only \$104
#CYB048

For a more detailed description of CyberEds' products, visit our web site: laserprofessor.com or give us a call at: 1-800-550-0335

Biological Sciences

Beginning Microbiology

Covers topics students must master including: microbial disease and pathogenesis, and ecology. Students explore the human biota, including its structure and function, disease and infection; through a fully illustrated and narrated interactive illustration.




Mac/Windows Hybrid CD-ROM
Single \$149 #COG001 Lab Pack (5) \$559 #COG002

Microbiology for Majors

Covers topics students must master: cell structure, growth and reproduction, microbial genetics, classification.


Mac/Windows Hybrid CD-ROM Single **\$149 #COG003** Lab Pack (5) **\$559 #COG004**



Genetics

Clarifies the difficult concepts required in the syllabus of every undergraduate-level genetics course.

Mac/Windows Hybrid CD-ROM Single **\$149 #COG005** Lab Pack (5) **\$559 #COG006**



Molecular Cell Biology

An interactive review of the concepts cell biology students must learn including: cellular chemistry, cytoskeleton and cell movement, cell cycle and DNA repair, gene expressions.



an electronic companion to

Mac/Windows Hybrid CD-ROM Single \$149 #COG007 Lab Pack (5) \$559 #COG008

Biochemistry

Covers topics biochemistry students must master including: protein structure and functions, carbohydrates, nucleic acids and lipids.

Mac/Windows Hybrid CD-ROM
Single \$149 #COG009 Lab Pack (5) \$559 #COG010

Biostatistics

Covers topics students must master using realistic applied examples of populations, samples and qualitative data. Filled with dynamic animation, video clips and interactive exercises.




biochemistry

Mac/Windows Hybrid CD-ROM
Single \$149 #COG011 Lab Pack (5) \$559 #COG012

Complete Nutrition

Review and self-testing for college-level nutrition students covering: metabolism, carbohydrates, lipids, proteins and life-cycle nutrition. Filled with dynamic and engaging animation, video clips and interactive exercises.



Mac/Windows Hybrid CD-ROM
Single \$149 #COG013 Lab Pack (5) \$559 #COG014

Essential Nutrition

Engaging review and self-testing that will help students comprehend: diet planning, digestion and absorption, energy and weight control, nutrition assessment, food handling and safety.



Mac/Windows Hybrid CD-ROM
Single \$149 #COG015 Lab Pack (5) \$559 #COG016




General Chemistry

Support lectures covering topics in the leading chemistry textbooks including Electronic Structure of Atoms, Thermodynamics, and Nuclear Chemistry. Offering self-testing questions and answers, with hints, feedback and scoring.

Mac/Windows Hybrid CD-ROM Single \$149 #COG017 Lab Pack (5) \$559 #COG018


Eye-to-Mind CD-ROMS



Unit of Life: The Cell

Entertainment-quality graphics in thoroughly educational learning reference for science buffs of all levels. Includes a magnifier of microscopic structures, audio glossary, and 2 screen savers taken from the CD-ROM.

Mac/Windows Hybrid CD-ROM
Single \$149 #COG019 Lab Pack (5) \$559 #COG020



Understanding HIV and AIDS

Narrated 3-D animation, interactive graphics, and video clips detailing the HIV lifecycle. An excellent learning tool for health care professionals and for students studying this virus. Includes an on-screen transcript, audio glossary, and 2 screen savers taken from the CD-ROM.

Mac/Windows Hybrid CD-ROM
Single \$149 #COG021 Lab Pack (5) \$559 #COG022

Six Experimental Organisms

Developed for use in biology, genetics, and developmental biology classes, in university and professional libraries, and in biotechnology and pharmaceutical companies. This clear, well-organized CD-ROM surveys six of the most important model systems currently in biological and biomedical research laboratories: the mouse, phage lambda, Drosophila, Arabidopsis, C. elegans, and yeast.

#COG023 Mac/Win Hybrid CD-ROM \$499

VHS SERIES

#COG024	The Mouse	\$125
#COG025	Drosophila	\$125
#COG026	Arabidopsis	\$125
#COG027	A Nematode	\$125
#COG028	Phage Lambida	\$125
#COG029	Yeast	\$125
#COG030	Complete Set of Six Programs	\$675

Working With Proteins

From immunity to metabolism, cell movement to cell division, no biological function takes place without the involvement of proteins. The six programs in the *Working With Proteins* series address such questions from a practical perspective.

#COG037 Mac/Win Hybrid CD-ROM \$499

VHS SERIES

#COG038	Fractionating a Cell	•	\$125
	Column Chromatography		\$125
#COG040	Determining Mass and Shape		\$125
#COG041	Activity Assay		\$125
	Sequencing a Protein		\$125
	Solving Crystal Structures		\$125
#COG044	Complete Set of Six Programs		\$675

Using Microscopy

A compelling and accessible introduction to the core tools and techniques of biological microscopy as they are used in the real world research.

#COG031 Mac/Win Hybrid CD-ROM \$449

VHS SERIES

#COG032	Getting Started	\$125
#COG033	Generating Contrast	\$125
#COG034	Electron Microscopy	\$125
#COG035	Probing Living Cells	\$125
#COG036	Complete Set of Four Programs	\$675

Call us at **1-800-550-0335** if you have any questions or need a particular item not listed in our catalog. Or you can visit our web site: **www.laserprofessor.com** for information.

CRITICAL CONCEPTS




SimBioSys ECG

Takes you into the world of one of the most widely-used medical diagnostic tools, electrocardiography. *ECG* teaches you the fundamentals of 12-lead interpretation and rhythm recognition in an easy-to-use, state of-the-art program. The material is presented using a thorough, interactive, on-line tutorial

with exercises, and animation. Over 50 patient cases are provided for evaluation. *ECG* provides guidance and immediate feedback as you learn to identify findings in 12-lead *ECGs*. A quiz is presented after each section of the curriculum while the Rhythm Racer™ is a fun and challenging test of how quickly and accurately you recognize rhythms.

Windows Only \$99 #CC001



SimBioSys Physiology Labs

Alter parameters such as cardiac contractility and lung recoil; watch as your subject responds and reacts in real-time. Interventions such as these allow you to understand how the body works by observing their effects on different systems. The SimBioSys engine reproduces over

1,000 physiological parameters to create a real-time simulation program that allows virtual experimentation.

Labs contains an interactive curriculum with animations, exercises, and quizzes. Nineteen chapters cover respiratory, cardiovascular, fluid exchange, and general physiology. Throughout the program, sixtyeight exercises utilize real-time physiological simulations to illustrate important concepts.

Windows Only Individual \$99 #CC003 (cannot create exercises) Plus Version \$599 #CC004 (creates exercises & on-line access)



SimBioSys PFT


PFT is a must for health professionals who should understand the fundamentals of pulmonary function testing. PFT illustrates important concepts and principles in a dynamic, interactive format. The on-line tutorial takes you through the curriculum step-by-step. Topic include respiratory system

dynamics, gas exchange measurements, respiratory strength, disease patterns in pulmonary function, and patient case studies. *PFT* together with *SimBioSys ABG* forms a complete curriculum on pulmonary physiology.

Windows Only \$99 #CC006

SimBioSys ABG

ABG is a structured interactive course on the interpretation of blood gases and acid-base disorders. It focuses on what you need to know to properly and accurately read and interpret blood gas measurements. It includes 48 cases, known, unknown, covering all the blood gas derangements you are likely to see in

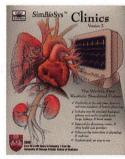


clinical practice. *ABG* test your knowledge throughout the entire program with section quizzes and case interpretation quizzes. A speed drill section scores you on how quickly and accurately you are able to decipher blood gas results. In addition, choose from numerous parameters and create your own cases easily, including a quiz and patient history.

Windows Only \$74 #CC002

SimBioSys Clinics

Practice your medical skills on critically ill patients in need of the correct diagnosis and treatment. Start up *Clinics* and enter the world of a modem intensive care unit with the tools of the hospital at your fingertips. Perform diagnostic procedures including a physical exam, lab test, ECGs, radio-

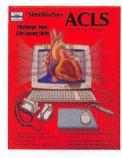


graphs, and echocardiographs. Intervene by administering drugs and fluids, controlling a mechanical ventilator, or placing various catheters. The simulator updates the physiology of your computerized patient with your every move as if it were a real patient. *Clinics* contains ten critically ill patients and one normal patient. The normal patient can be used as a baseline for understanding important medical concepts.

Mac/Win Hybrid CD-ROM \$195 #CC005

SimBioSys ACLS


ACLS is a true simulator so you are not constrained to follow a predefined treatment path. Do the right procedures, do the wrong procedures, do procedures out of order: learn from your mistakes. Two modes are offered: practice and test. Use the "Where Am I" help page if you are reviewing or just learning protocols.



Advice is available at the press of a button. *ACLS* tabulates a score for each case on how well you followed the A.H.A. standards and indicates where points were added or deducted. In addition, a log book records every move you make. Both the scoresheet and log book can be printed. *ACLS* has 55 cases.

Windows Only \$89 #CC007

ALTERNATIVE MEDICINE



Essentials of Homeopathy

Everything you ever wanted to learn about Homeopathy. This comprehensive work guides you through the general essentials: etiology, pathology, diagnosis, physical exam, food/diet, vitamins, fasting, urine, blood

pressure, anatomy and physiology, body manipulation, therapy techniques and disease/treatments. The Quick Reference Guide cover potency and dose, difference between serums and nosodes, tablets or tincture and which is best, safeguard and some things to avoid, 135 everyday remedies and their chief characteristics and your medicine chest. The quick reference Repertory discusses over 470 health issues, their symptoms and their remedies.

Windows Only
Single \$49 #HOP001



Natural Health Encyclopaedia

Help maintain you health through the natural use of vitamins, minerals, amino acids, and other commonly used substances. This comprehensive work is written by Dia Sprigg, world renowned health

author. The 34 Health Topics covers anti-inflammatory, anti-oxidant, cancer, glandular system, hair, metabolism, neurological, pediatrics, reproductive, and weight. In "Herb" over 100 most used herbs are discussed with over 125 color photos, botanical and common names, parts used, principal uses, dosages, nutritional content, chemical constituents, benefits, functions and warning. Read about Vitamins & Minerals, Amino Acids, and miscellaneous supplements.

Windows Only
Single \$39 #HOP003



The Herbalist

David Hoffmann's comprehensive CD-ROM on herbal medicine. See over 170 beautiful full color herb photos. Hear David describe the herbs and their medicinal uses with informative narrations. Enjoy Jim Duke's herb music and verse. Contains an extensive herbal glossary,

medical and scientific citations, plant taxonomy and English to Latin cross reference. Included is extensive information on Basic Principles of Herbalism such as how to choose the right herb, Human Systems such as digestive, cardio-vascular, respiratory, nervous, and reproductive systems. The Action of Herbs, such as anti-inflammatories and diuretics, and Medical Details on over 180 herbs, such as chamomile, ginger, feverfew and saw palmetto.

Mac/Win Hybrid CD-ROM Single **\$49 #HOP002**

The Complete Acupuncture

If you ever wanted to learn about acupuncture, this CD-ROM has it all. It details the body points and needles used, moxibustion, diagnosis and treatment of common diseases, as well as use in medicine, surgery, gynecology, pediatrics, opthamology, and skin diseases. Over 534 clinical research studies using acupuncture and described in great depth. Videos include an acupuncture demonstration and comprehensive lecture lab by Wei Liu, Doctor of Chinese Medicine. Also included are body charts, a glossary of acupuncture, and a versatile, full text search.

Windows Only
Single \$49 #HOP004



Tradition Chinese Medicine and Pharmacology

This comprehensive CD-ROM looks at Chinese traditional medicine in terms of its holistic philosophical outlook. It draws frequent comparisons between the methodology of modern Western medicine and science and that of traditional Chinese medicine. Text and diagrams on the interrelationship and clinical applications of the basic philosophical elements are included. In addition, there are explanations of physiology, pathology, etiology, diagnostic methodology and syndrome differentiation as related to yan-fu (internal) organs and the channels and collaterals. It contains extensive clinical experience on internal medicine, gynecology and pediatrics. There are 322 herbs and 137 formulas covered.

Mac/Win Hybrid CD-ROM Single **\$49 #HOP005**

> Internet: http://www.laserprofessor.com E-mail: laserprofessor.com

PRIMAL



Interactive Skeleton: Professional Edition

The world's first complete 3D digital skeleton. Every bone can be viewed in 3D and labeled from any point of view. All landmarks and muscle attachments appear as 3D areas, which can be labeled. The content includes not just bones but a range of dissection images, radiographs, and text covering all anatomical features. *The Professional Edition* provides a powerful software suite for teachers to design

their own courses around the content, build customized quizzes, grade students' answers electronically, and print our high resolution images for overhead projection, etc.

Macintosh/Windows Hybrid CD-ROM

Single \$59 #PRI001 Spanish Language Version \$59 #PRI002 German Language Version \$59 #PRI003

Interactive Skeleton: Sports & Kinetic Edition

The Sports & Kinetic Edition contains this full 3D model, plus a range of new material for all sports-related specialists. The 3D skeleton comes alive with the addition of a range of muscle action video linked to the skeletal model. All surface anatomy is labeled, and an entirely new sports text covers major functional anatomy. An ideal resource for anyone involved in sports medicine, athletic training, rehabilitation, and coaching.

Mac/Win Hybrid CD-ROM Single **\$60 #PRI004**

Interactive Hand: Surgery Edition

Interactive Hand presents many new and comprehensive descriptions, which have been impossible to describe through 2D diagrams. These include the carpal ligaments,



extensor apparatus, the proximal interphalangeal joints and volar plates, and the components of the palmar fascia. This is a two disk set. The CD-ROM set takes the user through a number of surgical procedures, displaying the anatomical landmarks relevant to surgery. The first disc covers 3D anatomy and related topics, the second disc contains surgical procedures guide.

Mac/Win Hybrid CD-ROM Single **\$200 #PRI005**

Interactive Hand: Therapy Edition

A version of the *Interactive Hand* specially designed for occupational and physical therapists. Created by a former president of the American Association of Hand Therapists, the disc contains core 3D anatomy and uses video clips to build a complete anatomy relevant to therapists and muscle testing, surface palpation, and nerve testing. Increase your 3D understanding of the anatomy and review. Master clinical techniques of anatomical palpation and manual muscle testing.

Mac/Win Hybrid CD-ROM Single **\$60 #PRI007**

Interactive Foot & Ankle

The Interactive Foot & Ankle is the first complete and accurate three-dimensional anatomical model of its kind. Built from a full MRI data set of a cadaveric distal lower limb, this model forms the perfect



center piece for a disc with both Anatomical and Radiology sections. Every visible structure can be clicked on to reveal detailed anatomical and clinical text, comprehensive enough for people in training and detailed enough for experts. A Radiology Section, with full accompanying text, takes a look within the ankle joint itself and correlates MR slices with the equivalent slice through the 3D model. A Quiz, including multiple-choice questions, enables self-assessment and completes this educational and reference tool.

Mac/Win Hybrid CD-ROM Single **\$150 #PRI006**

Interactive Shoulder

This CD-ROM features a complete 3D model of the shoulder.
Combining all the functionality of other Primal Pictures' CD-ROMs, this disc also provides latest imagery on the bio-mechanics of the joint, and a rich range of pathological data.



Mac/Win Hybrid CD-ROM Single **\$65 #PRI008**

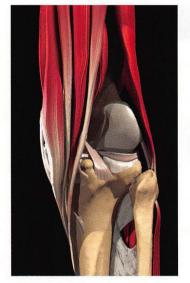




Interactive Knee: **Surgery Edition**

Interactive Knee presents full knee anatomy in three dimensions. It is the ultimate educational, training, and presentation resource for all those involved in knee surgery and rehabilitation. The user can rotate the 3D model, click on any structure to label it, and peel away up to 18 layers from skin to bone. Based on very high resolution Magnetic Resonance Imaging and a full set of knee MRI data is also included on the disc.

Mac/Win Hybrid CD-ROM Single \$150 #PRI009



Interactive Knee: Radiology Edition

Interactive Knee Radiology Edition is a comprehensive radiological resource, which is only available in this CD-ROM format. This edition correlates the 3D full color model to multi-planar MRI data. The user can cut through orthogonal slices of the 3D model in any plane, and label any feature or structure. There is also a selection of MRI pathology (all labeled).

Windows Only Single \$150 #PRI010

Interactive Knee: Anatomy Edition

The core 3D model, plus a selection of bio-mechanical animation. Designed as a comprehensive introduction to knee anatomy for sports and rehabilitation specialists, athletic trainers, medical students and their teachers.

Mac/Win Hybrid CD-ROM Single \$60 #PRI011

LECTURE LAB

Lecture Lab

Lecture Lab is a powerful, time-saving and practical software for anyone with a slide or image library. You can organize this resource, add labels, produce indexes, and write notes with "hot link" to images. Create your work as HTML pages, and



you can share your newly created piece on the internet.

Windows Only Single \$50 #PRI012

Interactive Wrist

The world's most complete 3D model of the human wrist is now accompanied by a complete radiological resource on this most complex of joints. Full pathological data is also included along with dynamic imaging of the joint in motion. The 3D Model can be viewed from a variety of angles and every view can be correlated to slice Magnetic Resonance (MR) data. The Model is highly detailed featuring all muscles, ligaments, and nerves and vasculature.

Mac/Win Hybrid CD-ROM Single \$250 #PRI014

Minor Surgery & Skin Lesions

For the first time a CD-ROM encompasses the full array of subjects related to minor surgery. It provides instant access to high resolution 3D computer anima-



tion, text, sound, video, and clinical stills on diagnosis, management, and practical techniques. An easy-to-use introduction to minor surgical techniques and basic dermatology for GPs, family physicians, nurse practioners and a wide range of health professionals.

Windows Only Single \$65 #PRI013

> Visit our web site to browse our on-line catalog at: www.laserprofessor.com

ANATOMICALS

200 Stomach

Full size cut-away section of stomach shows gastric ulcer, duodenal ulcer & esophageal inflammation.

(8" x 11/4" x 61/4")

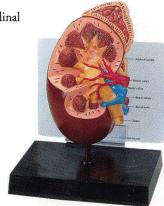
\$50

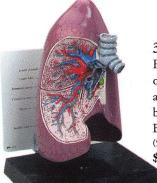


325 Kidney

Two times life size longitudinal section of right kidney and adrenal gland. (4" x 2½" x 6½")

\$45





310 Right Lung

Full size. Cut-away of right side of lung. Model shows bronchus, arteries, veins, two lymph nodes, bronchial passages and Trachea Bifurcation.

(5½" x 4½" x 9")

\$55



330 Liver/Gallbladder

Full size liver and gallbladder with cut-away section showing inner anatomy of gallbladder, including gallstone. (8½" x 4½" x 4¾")

\$50

335 Rectum

One and one half times life size cut-away model displaying Ulcerative Colitis, Internal and External Hemorrhoids, Annular Cancer, Sessile Polyp, Submucosal Abscess, Skin Tag, Pedunculated Polyp, Supralevator Abscess, Ischiorectal Abscess, Cryptitis, Diverticulum, Condyloma Acuminatom, Fissure, Condyloma, Latum. (6" x 2½" x 7")

\$55

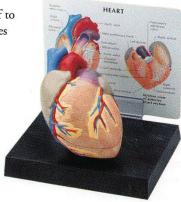


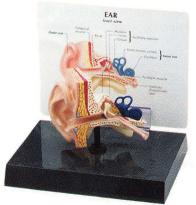
250 Heart

Two-piece model opens in half to show inner chambers and valves of heart.

(4" x 3½" x 6")

\$55





225 Ear

Full size model shows canal and inner ear mechanisms. (4" x 2½" x 3")

\$50



260 Artery

Oversized "Y" section with cut away to show gradual build up of cholesterol deposits. (6½" x 1½" x 4")

\$45

ANATOMICALS



375 Skin Acne

Enlarged cross section of skin. Relief detail displays acne pistule (pimple) on one side and open comedo(blackhead) on backside. Also shown are Epidermis, Dermis & Subcutaneous tissue details of normal skin. (4"dia. x 41/4")

\$55



285 Sinus

Cut-away model depicts a near median section through the nose and nasal passages.

Details include nasal cavity, soft and hard palate, uvula, and pharangeal tonsil. Back side shows ethmoid and maxillary sinus cavities.

(4½" x ½" x 5½")

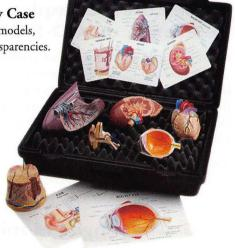
\$50

800 Storage/Carry Case Safely transport your models,

Safely transport your models, display cards and transparencies. (Case only)

(21" x 14" x 6")

\$37



275 Eye

Oversized model with cutaway to show inner anatomy. Lens and cornea removable.

(5" x 4" x 3¾") \$50



400 Full Spine

Features occipital bone, cervical vertebral artery, full spinal nerve and soft discs with herniated disc at L13-L4. Spine fully articulates. Stand Included.

(10 x 10" x 32")

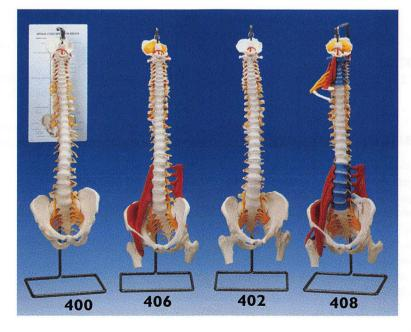
\$150

406 Basic Muscled Spine

All the features of the Spine with Femur Heads with the following muscles add: suboccipital triangle, intertransverse long and short rotators (thoracic region), quadratus lumborum, psoas major pyriformis and iliacus, brain stem and cerebellum. Stand Included.

(10" x 10' x 36")

\$275



402 Full Spine with Femur Heads

Same as #400. (10" x 10" x 36") \$175

408 Deluxe Muscled Spine

Same as the Basic Muscled Spine with the following muscles and ligaments added: Long capitis, levator-scapulea scapulea medius (posterior and anterior) all attached to the first and second rib on the right side; gluteus medius and minimus, gemelius superior and inferior with obturator internus, lumbar section erector muscles and full sacroiliac ligaments. Stand included.

\$475

Internet: www.laserprofessor.com
E-mail: laserprofessor.com

1-800-550-0335

NURSING

Patient Care Skills


Patient Care Skills on CD-ROM is a fully interactive software training program, designed for any educational curriculum, which includes patient care training. Ideal for nursing, home health, or multi-skill patient care. Student users interact through case study questions, video, animation, sound, and graphics to learn the basics of patient care including personal care skills, vital signs, toileting, intake and output, transfers, and much more. This stimulating and entertaining format maintains interest along with developing critical thinking and problem solving skills. The program, includes OBRA requirements for nursing assistants, can be used for skill training, laboratory review, and validation of skills. A complete course management system allows the instructor to maintain records and documentation of program scores and completion.

Windows Only
Institutional \$195 #TOT001
Network (25 users) \$750 #TOT002
Note: Student product on page 27

Providing Oxygen Therapy and Aerosolized Treatments

This software training program provides an interesting and entertaining approach to learning oxygen therapy and the most commonly administered aerosolized treatments. This program can be used for cross-training or multi-skill training of current employees or students. This easy to use program will make a great adjunct to your current educational course or can be used independently to document proficiency in providing oxygen therapy and aerosolized treatments.

Windows Only
Institutional \$190 #TOT003
Network (25 users) \$700 #TOT004
Note: Student product on page 27



Cancer Nursing

The electronic version of "Cancer Nursing, Fourth Edition", provides instant computer access to the complete text, including illustrations and tables of this classic, best-seller reference. The user can locate content via a key word index or by

a topical table of contents. *Cancer Nursing* presents the most comprehensive information on oncology nursing with an extensive art program and reference from leading oncology nursing experts.

Specify Macintosh or Windows
Single/Institutional \$150 #JAB001

Davis' Electronic Drug Guide For Nurses

Access all drug monographs from Davis' best selling drug guide—this includes over 1600 prescription and nonprescription drugs by generic and trade names, drug classifications, and combination products. The Drug Classification button takes the user to a detailed description of drug classes. It includes all appendices from Davis' Drug Guide for Nurse; a dosage calculator, injection sites, and data on 475 combination products.

Windows Only
Single \$59 #FAD001 Institutional (1 to 5 users) \$199 #FAD002

Lippincott's Complete Nursing Reference on CD-ROM

Far reaching and well organized, this CD offers at-a-touch access to a spectrum of best selling nursing resources, including: The Lipincott Manual of Nursing Practice, Guide to Physical Examination and History Taking, Nursing Care Plans and Documentation, A Manual of Laboratory and Diagnostic Tests, Lippincott's Nursing Drug Guide.

Mac/Win Hybrid CD-ROM Single **\$125 #LWW001**

ECG-Challenger Monitoring Basic for Nurses

Is a collection of over 130 high resolution images and illustrations, and 181 questions and text items that will have you quickly reading ECGs and Rhythm Strips. It includes:

- Essentials of cardiac anatomy and physiology required for effective monitoring
- How to select leads and establish monitoring
- Graphic interpretation of the ECG
- Components of the ECG tracing
- Fundamentals of ECG rhythm interpretation
- Troubleshooting common monitoring problems

Windows Only Single \$119 #CCH001

A.D.A.M. Physician's Home Assistant

A.D.A.M.Physician's Home Assistant is a CD-ROM offering a complete interactive medical guide featuring an extensive encyclopedia for referencing disease and treatment options, symptom analysis and drug interaction verification. The library contains over 600 photographs and illustrations indicating what to look for before seeking professional help. Find out and learn about various tests and procedures, including the costs and recovery time associated with them. Learn simple First Aid techniques and receive poison control information for treating minor emergencies occurring around the home. Best of all you can record, print and index years of medical history for use when seeing any new healthcare provider.

Mac/Win Hybrid CD-ROM Single **\$39** #ADA026



A.D.A.M. Pediatrician Home Assistant

Pediatrician Home Assistant™ was developed by a team of health care professionals including doctors, nurses,

pharmacists, and nutritionist. It features an extensive encyclopedia for referencing disease and treatment options, system analysis, and drug interaction verification. Learn emergency First Aid procedures and receive poison control information with just a click of the mouse.

Mac/Win Hybrid CD-ROM Singles **\$39** #ADA027

Interactive First Aid

This highly interactive CD-ROM program assists instructors by supplying realistic scenarios and situations to classroom work. Covers all the basic information and content with hyperlinks to graphics, pictures and additional information. Dynamic movie scenarios provide the basis for gathering information and making decisions on which action to take.


Windows Only Single \$495 #JAB002

Brainiac!

Brainiac! is the computerized interactive neuroanatomy atlas that will help you learn the detailed anatomy of the human brain faster and mover easily. Packed with all these valuable features:

- Four modules–Gyri, Coronal, Horizontal, and Pal Weigert Stained Brainstem Sections
- Review mode and test mode with scoring
- Easy point and click interface

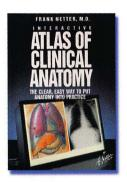
Specify Macintosh or Windows
Single \$149 #MMS001
Site License (20 concurrent users) \$995 #MMS002



Netter's Interactive Atlas of Human Anatomy

This interactive program has outstanding educational features – search for plates by body region, organ system, key word; create personal study guides; use built-in tests or create custom exams; magnify details; print out plates for use in patient education.

Specify Macintosh or Windows
Single \$99 #NOV001 Institutional \$650 #NOV002



Interactive Atlas of Clinical Anatomy

The Atlas presents an enormous amount of material in a well-integrated, flexible, intuitive program. It includes many of Dr. Netter's timeless illustrations from the 12-book "The Netter Collection of Medical Illustrations". With 240 radiographs, 350 clinical illustrations, new cross-sections, videos from "The

Visible Human Project", presentation capabilities, and tutorials.

Specify Macintosh or Windows
Single \$199 #NOV003 Institutional \$1,295 #NOV004

The Anatomy Project


Each title describes a region of the body chapter-by-chapter and comprises approximately 50 minutes of movie tutorial with expert voice-over commentary, approximately 100 self-assessment questions and answers with video remediation, an atlas, summaries, and a glossary. This is a major self-directed learning, teaching and reference tool, not only within the field of anatomy but also, equally, for each of the specialties covered.

- Basic Human Anatomy #PAR001
- Neuroanatomy 1: The Forebrain #PAR002
- Neuroanatomy 2: The Midbrain & the Hindbrain #PAR003
- Neuroanatomy 3: The Spinal Cord, Meninges & Blood Supply #PAR004
- The Heart, Mediastinum & Great Vessels #PAR005
- The Respiratory Tract #PAR006
- The Eye #PAR007
- The Hand #PAR008
- The Abdominal Wall & Back #PAR009

The Abdominal Cavity & Digestive Tube and The Abdominal Viscera coming soon.

Mac/Win Hybrid CD-ROM Each Module **\$99**

Internet: www.laserprofessor.com
E-mail: laserprofessor.com



Stedman's Electronic Medical Dictionary

Contains 100,000+ medical words and over 800 images directly from *Stedman's Medical Dictionary, Twenty-Sixth Edition* complete with definitions, written pronunciation guidelines, etymologies, and hyphenations!


It is the only electronic medical dictionary to date with easy access from the Tool Menu of major Windows word processing programs (yet it's word processor independent). Each image is linked to its appropriate term in the dictionary allowing you to see the word and its meaning with ease and speed.

Mac/Win Hybrid CD-ROM
Single \$79 #LWW002 Network \$279 #LWW003

Stedman's Plus Medical/Pharmaceutical Spellchecker

Accurate spelling for your medical reports, articles, research papers, documents, presentations and other communications has never been this fast or so easy! *Stedman's Plus 7.0* spellchecks nearly 500,000 total medical, drug, and bioscience terms for 57 major medical specialties, including: Orthopedics, Oncology, Cardiology, OB/GYN, Radiology, Pathology/Lab Medicine. 500,000 terms including all new trade and generic drug names approved in prior year.

Mac/Win Hybrid CD-ROM
Network (2 to 5 users) \$349 #LWW004



MedTerms Illustrated

Learn and master medical terminology. This 10 lesson computer-assisted training program is based on a proven, classroom-based curriculum developed at the University of Texas Health Science Center at San Antonio. It takes users

step-by-step through 300 prefixes, root words and suffixes—all thematically grouped for maximum learning and retention. A self-paced 19 hour course that uses self-correcting exercises, screen base tutorial, and pre-and post tests to reinforce new knowledge through continuous feedback.

Windows Only
Single \$59 #VIC001 Institutional (unlimited) \$495 #VIC002

The Merck Manual Illustrated 17th Edition

All three outstanding references on 1 CD-ROM! *The Merck Manual 17th*, revised to reflect an ever-increasing and changing body of medical knowledge. This edition includes the twenty-three indexed main section covering all areas of medicine and specialties plus detailed coverage of pediatrics, obstetrics, gynecology, pharmacology and dental disorders.


The Merck Manual of Geriatrics, 2nd Edition focuses on the particular concerns of the elderly from dementia to the rights of older patients. Merrian-Webster' Medical Dictionary sold as a separate product but offered here free with purchase. It offers access by definition, spelling, partial work, pharmaceutical name, sounds-like and many more. Plus hundreds of added color illustrations and photographs.

Mac/Win Hybrid CD-ROM
Single \$95 #CMC001 Institutional \$195 #CMC002

Atlas of the Visible Human Male

This Atlas completely catalogs the internal human male in a way never before possible, with 3,000 full-color pictures. The latest in high definition computers were used to compile images taken from three different perspectives. This atlas is a valuable reference to professionals, students, and anyone else who is interested in the study of the human body.

Hardcover Book \$99 #JAB003



MedEMT: Emergency Medical Training

This interactive multimedia training course was developed to meet the Department of Transportation's National Standard Curriculum for training EMT-

Basic. This 100 hour course features 75 full-motion videos and animations, as well as more than 1,000 2D and 3D illustrations, accompanied by text describing all of the skills and procedures required. The institutional version includes training for up to 100 students.

Windows Only–2 Disc Set
Single \$69 #VIC003 Institutional (25 users) \$295 #VIC004
Call for additional institutional pricing

Food/Analyst PLUS

Huge food database for nutritional analysis. See what you are eating by specific nutrients such as calories, fat sugar, protein, cholesterol, vitamins and much more. 23,000 foods and 100 nutrients! Contains the USDA's Handbook 8, Standard Reference, USDA Survey Database, Canadian Nutrient File (English and French), USDA HER 48 on sugar, and over 8,000 food manufacturer's brand name foods. Add your own foods, cost meals/recipes. Dietian's advise on over 75 nutrition subjects, nutrient sorts (high to low of foods containing each nutrient), export person data files for use with statistical analysis or database programs, RDA graphs, colorful calorie pie charts and multiple reports. Very easy to use, includes extensive context sensitive help. Used by the American Dietetic Association.

Windows Only Single \$199 #HOP006

Dine Healthy

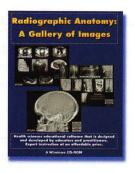
Teaches good nutrition and fitness. Bar charts show how well or how poorly you are eating with recommendations for food choice changes. An exercise section tracks caloric expenditure and calculates caloric intake.

- Analyzes single foods, diets and recipes for 1 to 26 nutrients including dietary fiber, cholesterol, sodium, and fat. Food lookup is fast: by common name, brand name, nickname or code.
- Charts and monitors your progress in weight control.
- Database contains 10,000 foods analyzed for nutrients and food components.
- Highlights diet problems for quick and easy food changes.
- Records your different activities for analysis of caloric expenditures based on weight and gender.

Specify Macintosh or Windows
Single \$129 #DIN001 Lab Pack (5) \$295 #DIN002

The optional Curriculum Guide is a loose leaf-binder that provides everything necessary to build an entire course around *Dine Healthy*: complete set of lesson plans,handouts, and a diskette of transparencies. The guide adheres to Health Education, Food and Consumer Science and General Science Standards.

Curriculum Guide \$39 #DIN003

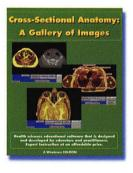


Radiographic Anatomy: A Gallery of Images

An extensive collection of radiographs, including plain films, angiograms, CT scans, MRIs, and much more that address all regions of the human body. This program is designed to teach and reinforce human anatomy using a visual

medium, radiology, that is common to the health care sciences; applicable to medical nursing, and allied health programs as well as physician review. Each large, nearly full screen image has an optional descriptive text, identification labels, and extensive self-testing modes that permit the user to assess their knowledge base. Health sciences educational software designed and developed by educators and practitioners.

Windows Only
Network (unlimited per server) \$395 #SCH001
Note: Student products on page 27

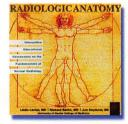


Cross-Sectional Anatomy: A Gallery of Images

Based on the National Library of Medicine's Visible Human Project, this program teaches human anatomy from the perspective of the cross-sectional plane. The Visible Human Project comprises nearly 7.000 images from the

Visible Male and Visible Female. You don't have time to go through the 7,000 images! This program uses slightly over 200 male and female cadaveric and CT images selected to depict the major anatomical features of the body regions. Each image has an optional descriptive text, identification labels, and extensive self-testing modes permitting the user to assess their knowledge base. Clinical cases are added to the collection to allow the user to apply the normal anatomy learned. The content is applicable to medical, nursing, and allied health programs.

Windows Only
Network (unlimited per server) \$395 #SCH002
Note: Student products on page 27



Radiologic Anatomy

An interactive learning tool that will allow you to study all areas of the human gross anatomy. *Radiologic Anatomy* features over 230 fully-labeled normal images, and over 250 abnormal films, anatomic correlations (hundreds of cadaveric images) and a self-evaluation format with immediate feedback.

Mac/Win Hybrid CD-ROM
Single \$99 #GSI001 Institutional \$1,000 #GSI002

Internet: http://www.laserprofessor.com E-mail: laserprofessor.com

The Cardiovascular System Series

The Cardiovascular System Series was developed for instructors and students. Each comprehensive module in the series allows users to study cardiac anatomy and physiology using the latest multimedia technology. There are two CD-ROMs for each module. Disc 1 contains tutorials with text, images, audio, animations, quizzes and a glossary. Disc 2 contains high resolution images for presentations.

Students can:

- Understand complex medical and scientific concepts at their own pace
- Monitor their own learning progress with self-assessment tests and prompts to revisit the tutorial when extra help is needed
- Automatically access definitions from the glossary with hot-linked labels
- Print out and practice with the selection of past exam questions
- Copy text into their own course notes with the built-in notepad
- · Look up related reading material with the Bibliography

Instructors can:

- Create comprehensive lecture notes by including text from the tutorial scripts into their own documents and presentations.
- Produce vivid slides of the high resolution full color anatomical, histological, and graphical imagery included in the Image Bank disc
- Import colorful artwork into other software and add their own labels
- Project overhead presentations to supplement lecture theater classes

MODULE 1: FUNCTIONAL ANATOMY OF THE HEART

Surface Anatomy Cardiac Architecture Mitral and Tricuspid Valves Coronary Arteries and Veins Fetal Circulation The Pericardium
The Four Chambers
Pulmonary and Aortic Valves
Electrical Conducting System

MODULE 2: CELLULAR MECHANISMS IN CARDIAC PHYSIOLOGY

Cardiac Muscle Contraction Electrical Activity of the Heart Nervous Control of Blood Pressure Adrenergic and Cholinergic Receptor Renal Control of Blood Pressure

Mac/Win Hybrid CD-ROM
Each Module / Single Workstation \$275 #AND001
Each Module / 10-User Site License \$750 #AND002
Call for Site Licensing Agreements

MODULE 3: CARDIAC MUSCLE ACTION AND BLOOD FLOW

Passage of Blood Parameters of Blood Flow
Cardiac Output Cardiac Input
Propagation of the Action Potential Cardiac Muscle Mechanics

MODULE 4: INTRODUCTIONS TO PHYSICAL SIGNS IN CARDIOLOGY

Cardiac Examination Electrocardiography (ECGs)
Chest X-rays Echocardiography
Cardiac Angiography Heart Sounds and The Cardiac Cycle

The Cardiac Cycle Multimedia MedSeries

Enables students to visualize and understand blood flow and the heart's complex structure at their own pace using tutorials, full color art, animations and quizzes.

Subjects Covered:

- Anatomy of the Heart's Chambers
- Volume Changes and Blood Flow
- Pressure Changes and Pressure Volume Loop
- Heart Sounds and the Cardiac

Mac/Win Hybrid CD-ROM Single/Institutional \$49 #AND003 10-User Site License \$249 #AND004 Call for Site Licensing Agreements

Electrophysiology of the Heart Multimedia MedSeries

Enables students to visualize and understand the heart's complex electrical activity at their own pace using tutorials, full color art, animations, and quizzes.

Subjects Covered:

- Anatomy of the Electrical Conducting System
- Generation of the Action Potential
- Propagation of the Action Potential
- Introduction to Electrocardiograms (ECGs)

Mac/Win Hybrid CD-ROM Single/Institutional \$49 #AND005 10-User Site License \$249 #AND006 Call for Site Licensing Agreements



Anatomy and Physiology Technologist


Funded by the National Science Foundation, *Anatomy and Physiology Technologist* offers students an exciting new way to study the fundamentals of anatomy and physiology. The12-Interactive lessons complement a two semester, community college-level course. This program is ideal for advanced placement of high school students; or for college level tech prep, pre-med, or biomedical engineering students or for traditional, entry level college students.

Lessons Include:

Biomedical Imaging Tissue Study Bone Structure & Strength Analysis Digital Brain Atlas Blood Cells Smoking & Emphysema Cell Factory
Evaluation of Skin Layers
Articulations
Brain's Blood Supply
Cardiac Dynamics
Digestive Landscapes

Specify Macintosh or Windows Single \$199 #CIP001

Site License (3-5 users) includes 3 Guidebooks/3 CD-ROMs **\$549** (6-10-users) includes 5 Guidebooks/5 CD-ROMs **\$1,049**



Gamuts In Radiology

Using this CD-ROM, the radiologist can instantly correlate radiographic findings with over 8,000 possible diagnoses organized in more than 1,500 Gamuts. This software program combines the power of expert system

software with the radiologist's reasoning and expertise. Even minimal information can be converted into an authoritative list of possible diagnoses with just a few clicks of the mouse. In addition, over 1,000 images are included, so the program doubles as a comprehensive teaching file.

Windows Only Single/Institutional \$185 #SPV001

Direct Smear Atlas

Is a compilation of more than 230 high quality photomicrographs taken from Gram-Stained smear preparations of actual patient specimens. This CD is designed to help the user achieve proficiency in reading gram stains. The program offers access to smears by specimen site, morphology category, alphabetically by species or by clinical name, and a special self test function lets you measure your proficiency as you learn.

Windows Only

Single \$75 #LWW005 Institutional \$495 #LWW006

Hematology: A CD-ROM Atlas

This electronic hematology atlas is designed to help identify and study morphology of cells from peripheral blood and bone marrow. It supplies abundant illustrations and features a quiz with performance feedback.

Windows Only

Single \$60 #LWW007 Institutional \$495 #LWW008



Essentials of Cardiac Rhythm Recognition

This CD-ROM actively involves you in an exciting approach to cardiac rhythm interpretation. four major sections cover electrical activity of the heart and sinus rhythms; atrial dysrhythmias; junctional and ventricular dysrhythmias; and heart blocks. Also included is Stedman's

Electronic Medical Dictionary. A wide section of rhythm strips and narration is incorporated. Educational and easy to use this CD provides users wit targeted feedback and reinforcement of central concepts and tests for mastery of content.

Windows Only

Single \$49 #LWW009 Institutional \$395 #LWW010

Auscultation of Breath Sounds

Learn everything you need to know about auscultating posterior and anterior views of the chest with this CD-ROM. View real time videos of actual exams plus diagrams that highlight proper procedures and placement of the stethoscope. Identify normal and abnormal breath sounds in an outstanding audio section that recreates these sounds and explains their significance.

Windows Only

Single \$49 #LWW011 Institutional \$495 #LWW012

Call for Site Licensing Agreements or to order: 1-800-550-0335

Or visit our web site: laserprofessor.com



Hemodynamics Simulator

Improve your management of patients with cardiovascular instability. A computer program that will help you review hemodynamic monitoring, cardiovascular physiology and vasoactive infusion. 20 self directed lessons explore non-invasive versus a direct arterial blood pressure measurements. With the *Hemodynamic Simulator* you can determine

hemodynamic profiles in a variety of clinical condition. You will be able to:

- Optimize and monitor the blood pressure, cardiac output and filling pressures with fluids and vasoactive infusions
- Monitor Hemodynamics in Simulated cases
- Administer vasoactive infusions and observe onset, dosing and recovery for multiple medications in a variety of clinical conditions

Windows Only (CD or Diskette)
Single \$69 #ANE001 Institutional \$399 #ANE002



ACLS Simulator

Incorporates two modules: Rhythm for ECG rhythm recognition and Pulse, a real time megacode simulator. Contains the most recent algorithms, medications, and dosages from the American Heart Association guidelines published in the Textbook of Advanced Cardiac Life Support. interpret the ECG, assess the patient, control the airway, breathing and circulation defibrillate and administer medications. Provides

tutorials on rhythm recognition, treatment and medications. Includes 28 simulated case studies.

Mac/Win Hybrid CD-ROM (CD or Diskette)

Single \$69 #ANE003 Institutional \$399 #ANE004

Sedation Simulator

This is the perfect program to review the management of conscious sedation. Administer a variety of sedative agents, monitor the simulated patient and manage a number of emergency scenarios. 40 different patients are presented and you must manage the airway, ventilation, fluids and medications. Many emergency situations will occur requiring rapid diagnosis and proper treatment to avoid disaster.

Windows Only (CD or Diskette)
Single \$99 #ANE005 Institutional \$499 #ANE006



Critical Care Simulator

A real time graphical computer that reproduces patient care in an Intensive Care Unit. 20 different critically ill patients are presented and you must manage the airway, ventilation, fluids, and medications to improve the simulated patient's condition. Optimize the patient's hemodynamic state with invasive monitoring and vasoactive infusion. Review hemodynamics and vasoactive infusions, and practice managing

simulated medical emergencies.

Specify Macintosh or Windows (Diskette only)
Single \$99 #ANE007 Institutional \$499 #ANE008



Anesthesia Simulator

A real time graphical Simulator that produces the anesthesia environment on a computer screen. It is the only computer program that can help prepare for emergency situations in anesthesia. Control the airway and ventilation, administer fluids and medication, and perform regional blocks to manage 80 different cases including obstetric and pediatric anesthesia, plus 20 new drugs.

Mac/Win Hybrid CD-ROM (CD or Diskette)
Single \$299 #ANE009 Institutional \$699 #ANE010

Flash Code

You can learn while you do it! Fast, simple, accurate and painless coding.

ICD Version: Contains the ICD codes, alphabetical index, Table of Drugs, Chemicals and Neoplasms. Codes can be saved, printed or pasted/exported to other medical software.

Specify Macintosh or Windows Single \$149 #DBL001

ICD/CPT Versions: Builds on the features found in the ICD version by adding the AMA CPT codes and provides links between CPT codes and corresponding ICD codes. Easily lets you build your own links.

Specify Macintosh or Windows Single **\$249 #DBL002**

ICD/CPT/HCPCS Version: Same as above plus HCFA HCPCS codes.

Specify Macintosh or Windows Single **\$299 #DBL003**

Cardiac Arrest CD-ROM

A simulator like no other! *Cardiac Arrest* cast you in the role of emergency physician. The patient's history is presented and the resuscitation effort begins. You read the ECG on the computer screen, interpret the vital signs and laboratory data, and give treatment orders. There are 45 patient data files and each patient behaves differently every time resuscitation is attempted.

Windows Only

Single \$89 #MAD001 Institutional \$498 #MAD002

Code Team

This ACLS training system is used world-wide by EMT's paramedics, respiratory therapists, nurses and physicians. *Code Team* is three programs:

- Cardio Quiz, which covers ALS topics in 10 self teaching quizzes. The program covers airway management, IV techniques, cardiac drugs, case management priorities, Basic Life Support review and more.
- EKG Teaching program teaches rhythm strip interpretation with tutorials and quizzes. It covers normal and abnormal ECG parts and rhythms, with pathology pattern and recognition such as hypercalcemia, hyperkalemia, and hypothermia.
- ACLS Protocols teaches you to apply the American Heart Association's arrhythmia treatment algorithms to clinical situations. The program allows you to select from multiple scenarios, then manage the patient by interpreting the on screen data and ECGs while entering treatment orders.

Windows Only

Single \$79 #MAD003 Institutional \$398 #MAD004

ACLS Teaching Series

Includes: Cardiac Arrest and Code Team
Single \$129 #MAD005 Institutional \$498 #MAD006

Trauma One

Solidifies your approach to the trauma victim. It teaches therapeutic priorities, threshold for action, and completeness of workup. *Trauma One* presents a trauma victim and you begin management. Undertake stabilization measures, obtain historical and physical exam information, order tests, and perform procedures on your patient. See the interventions in the "trauma room" on your screen. Meanwhile the computer is out to get you. It's looking for weaknesses in your approach, one oversight and the computer will nail you.

Windows Only

12 Patients **\$109 #MAD007** 36 Patients **\$139 #MAD008** Institutional **\$498 #MAD009**

MicroEKG

MicroEKG starts with the basic: Cardiac anatomy, ECG theory, lead placement, wave-forms, and intervals. next you'll learn rhythm strip interpretation. Learn possible meanings of abnormal wave forms, abnormal intervals and arrhythmias. Once you've mastered the basics, MicroEKG goes on to the 12 lead ECG. Through interactive tutorials and quizzes you'll learn to interpret ZRS axis, infarct diagnosis, infarct location, and infarct age. You'll learn the causes of ST depression. You'll master diagnosis oc chamber enlargement or hypertrophy, acute and chronic pericarditis, ischemia, and much more.

Windows Only

Single \$89 #MAD010 Institutional \$498 #MAD011

Chest Pain Simulator

Practice the workup, diagnosis, and treatment of chest pain patients with this "chest pain ER" trainer. *Chest Pain Simulator* teaches a rapid, safe, and thorough approach to chest pain. It includes history and exam, testing, differential diagnosis, and thrombolytic therapy.

Windows Only

Single \$99 #MAD012 Institutional \$498 #MAD013

Blood Gases

This valuable training aid teaches some of the most difficult, yet most important material in medicine. Learn Aa gradient calculation and interpretation, beside acid-base balance interpretation bicarbonate dosage calculation and more. This program will even interpret blood gas values.

Windows Only

Single \$69 #MAD014 Institutional \$298 #MAD015

EmergiMed CD

Includes all six training programs:

Cardiac Arrest

Code Team

Chest Pain Simulator

Trauma One

MicroEKG

Blood Gases

Windows Only \$298 #MAD016 Institutional \$1499 #MAD017

CURRICULUM MODULES

Med-Tech is a comprehensive health occupations laboratory, it features instrumentation that enables the student to conduct hands-on measurements such as ECG's EEG's muscle potential, emotional response, audiograms and voice prints. Students explore scientific methods and the principles of wellness. "Hands on" activities with multimedia. This will allow Instructors and administrators to monitor student activity; record test results; and verify each student's level of understanding.

Your Skin

We're So Emotional-Stress Measurement

The Skin's Sensors

The Electrical Resistance of Your Skin

Electricity and the Human Body

Surface Voltages of the Skin

The Skin, Our Protector

Skin, Hair and Nail Care

Skin and Oral Temperature

Skin Disorders

Diseases of the Skin

Module 1 \$1,350 #MED001

Hearing, Speech & Oral Hygiene

How Well Do You Hear?

How Does the Ear Work?

The Components of Soundwaves

Hearing Problems and Diseases

The Mechanics of Speech

Speech Analysis and Voice Prints

Speech Disorders

Language & Language Disorders

Oral Hygiene

Dental Lab Procedures

Module 2 **\$3,195 #MED002**

Scientific Methods

Measure for Measure

Chart, Graphs and Tables

Reading Record Charts

Computers at Work

Scientific Methods I

scientific Methods II

Body Mechanics

Safety Practices

Introduction to Body Chemistry

Health Statistics

Module 3 \$1.800 #MED003

The Sense Of Sight

How the Eyes Work

The Movement Of the Eyes

Types of Lenses

How Well Do You See?

Correcting Your Vision

Cones and Rods

Eye Protection and Safety

Fiber Optics

Solar Cells

Diseases of the Eyes

Module 4 \$3,695 #MED004

Muscles, Bones and Nerves

Our Muscles, Sports and Fitness

Get in Shape, Part I

Get in Shape, Part II

Remember Your Muscles

Blood Pressure and Exercise

Muscle Power

Nerve Conduction

Bones: The Skeletal System

Bone and Joint Disorders

Biomechanics

Module 5 \$3,850 #MED005

The Electrical Activity of the Heart

The Anatomy & Physiology of the Heart, I

The Anatomy & Physiology of the Heart, II

Electrical Conduction

The Electrocardiogram (ECG/EKG)

ECG Preparation

Recording Your Own ECG

The ECG Cycle

Disorders (Arrhythmias) of the Heart

ECG Telemetry

The Pacemaker and Defibrillator

Module 6 \$5,720 #MED006

Circulation

The Anatomy & Physiology of the Heart, I

The Anatomy & Physiology of the Heart, II

Your Heart as a Pump

Blood Circulation, The Systemic System

Blood Composition-Its Components

Blood Typing

Blood Pressure Measurement

Computerized Blood Pressure

The Lymphatic System

Blood Diseases & Bloodborne Pathogens

Module 7 \$3,720 #MED007

Internal Organs

Respiratory Rate

Your Lungs at Work

Respiratory Diseases

The Kidneys

The Liver

The Gall Bladder and Pancreas

The Digestive System

Water and Electrolytes-Body Fluids

The Endocrine Glands

Diabetes

Module 8 \$2,450 #MED008

CURRICULUM MODULES

The Brain and its Waves

The Structure of the Brain

The Brain Stem and Spinal Cord

Preparing for an EEG

Performing an EEG

Responses to an EEG

The Autonomic Nervous System

Computing Brain Frequency on the Computer

Finding the Alpha and Theta Rhythms

Where are Vision, Hearing and Movement Recorded?

Training the Brain and Body to Relax

Module 9 \$3,280 #MED009

Nutrition, Taste and Smell

How Healthy is Your Body?

The Sense of Smell

The Sense of Taste

Nutrition

Do Calories Count

Food Labels

Vitamin and Mineral Supplements

Electric Energy from Food

Diets and Meal Planning

Eating Disorders

Module 10 \$2,150 #MED010

Professional Communications

Observational Skills

Written Communications

Presentation Skills

Telephone Skills

Patient and Staff Communications

Grief Counseling

Employability Skills

Job Applications and Resumes

Job Interview Skills

Using Medical Terminology

Module 11 \$1,600 #MED011

Health Care Systems and Health Occupations

Introduction to Health Occupations I

Introduction to Health Occupations II

History Milestones in Health Care

Health Care Delivery Systems

Legal and Ethical Issues

Ages and Stages-Human Needs

Community Resources

Current Health Hazards

Future Trends in Health Care

Module 12 \$1,600 #MED012

Forensic Science and DNA

Finding the Thief

The Voice Print

Fingerprinting

The Polygraph

The Charges of Atoms and Molecules

Electrophoresis Preparation

Electrophoresis Procedures

DNA Structure and Fingerprinting

DNA Spooling

Histology, Cells, and Tissues

Module 13 \$4,500 #MED013

Well, Wellness

Infection and Disease Invasion

How Do Diseases Spread?

Barriers to Infection and Prevention

Pain Drugs and their Effects

First Aid

Mental Health

Sexually Transmitted Diseases

Sleep Disorders

Your Health History

CPR and Heimlich Maneuver

Module 14 \$1,950 #MED014

Personal Growth & Development

We're all Different

Self-Esteem

Stress Management I

Stress Management 2

Goal-Setting

Decision-Making

Conflict Resolution Smoking and its Effects

Substance Abuse

Family and Personal Communications

Module 15 \$1,650 #MED015

Environmental Health

Ecology

Layers of the Atmosphere

The Ozone Layer

Water Testing

Acid Rain

Recycling Waste

Lead Poisoning

Toxicology

The Magic Of Magnets

The Effects of Magnetic Energy on Plants

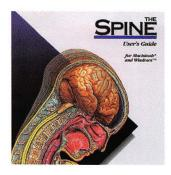
Module 16 \$1,550 #MED016

Total Med-Tech Program \$44,065 #MED017

Integrating Health, Science, Math, and Technology. Ten activities per module. Materials are provided for 16 workstations. Multimedia CD-ROMS and Videocassettes. Curriculum modules include Laboratory Instrumentation, CD-ROMs, VHS Tapes, Hands on Activities, and Test.

Internet: www.laserprofessor.com E-mail: laserprofessor.com

For the Student



A.D.A.M.'s Spine For Chiropractic

The Ultimate In Spine Education:

Spine Model - A full size model of the Spine, features occipital bone, cervical vertebral artery, full spinal nerve and soft discs with herniated disc at L3-L4. Spine fully articulates. Stand Included. (10" x 10" x 32")

A.D.A.M.'s Spine - A full color CD-ROM packed with animations of Spine anatomy, injury and surgery. Categories include Spinal Anatomy, Spinal Injury, Spinal Surgery (see page 4 for detailed description).

Mac/Win Hybrid CD-ROM*
Student Bundle \$249 #STU001
*Or VHS video cassette




The A+ Bundle



Full versions of A.D.A.M. Interactive Anatomy and A.D.A.M. Interactive Physiology (7 modules). A.D.A.M.'s Interactive Anatomy is an exciting interactive learning and teaching CD-ROM that dramatically enhances the teaching and study of human anatomy and related topics. This new Student version has all the features and benefits of the institutional version. A.D.A.M's Interactive Physiology (7 modules) is designed to clarify the most complex physiological processes in an undergraduate Anatomy & Physiology or Physiology course.

Specify Macintosh or Windows Student \$158 #STU002



A.D.A.M. Comprehensive

A.D.A.M. Comprehensive combines 1,100 colorful, fully-dissectible layers with powerful interactive tools for complete exploration of the body's systems and structures. Quickly locate and identify over 22,000 images in four views and three magnifications. Highlight structures to diminish them from their

surroundings, and reinforce the understanding of origin, insertion, and interstructural relationships. Pronunciation, Histology, Radiology, and Cross Sectional Anatomy.

Specify Macintosh or Windows Student \$49 #STU003

A.D.A.M.The Inside Story

See page 5 for detailed description.

Specify Macintosh or Windows Student \$29 #STU004

A.D.A.M. Anatomy Practice

See page 3 for detailed description Mac/Win Hybrid CD-ROM Student **\$49** #STU005

A.D.A.M. Practice Practical

See page 1 for detailed description Mac/Win Hybrid CD-ROM Student **\$49** #STU006

A.D.A.M. Interactive Physiology (7CDs)

See page 2 for detailed description Mac/Win Hybrid CD-ROM Student \$149 #STU007

A.D.A.M. Interactive Anatomy

See page 1 for detailed description Mac/Win Hybrid CD-ROM Student \$59 #STU008

Electronic Companions Series

All of Cogito's Electronic Companions are offered to the student. See pages 7-8 for detailed descriptions.

Mac/Win Hybrid CD-ROM Student \$34 (each) #STU009

For the Student

Interactive Skeleton

The Student Edition contains full 3D models, all accompanying images (such as dissection), the computer text, sound and quiz. See page 12 for full detailed description.

Mac/Win Hybrid CD-ROM

Student Edition \$25 #STU010

Student Edition - Spanish \$25 #STU011

Student Edition - German \$25 #STU012

SimBioSys Student Clinics

It is similar to the full version but has limitations including six patient cases. In addition, echocardiograms, xrays, the flow sheet, and 12 lead ECGs are not supported. CME credit is not available. (see page 10)

Specify Macintosh or Windows

Student \$79 #STU013

SimBioSys Student Physiology Labs

Is similar to the full version but less flexibility. Viewers, desktops, cases, and exercises cannot be created. There are six patient cases. Additionally, echocardiograms, x-rays, the flow sheet, and 12 lead ECGs are not supported. (see page 10)

Specify Macintosh or Windows

Student \$99 #STU014

Patient Care Skills

See page 16 for a detailed description.

Windows Only

Student \$60 #STU015

Providing Oxygen Therapy and Aerosolized Treatments

See page 16 for a detailed description.

Windows Only

Student \$60 #STU016

Brainiac!

Brainiac! is the computerized interactive neuroanatomy atlas that will help you learn the detailed anatomy of the human brain faster and mover easily. Packed with all these valuable features:

- Four modules—Gyri, Coronal, Horizontal, and Pal Weigert Stained Brainstem Sections
- Review mode and test mode with scoring
- Easy point and click interface

(See page 17)

Windows Only

Student \$49 #STU017

Radiographic Anatomy: A Gallery of Images

See page 19 for a detailed description.

Windows Only

Student \$25 #STU018

Cross-Sectional Anatomy: A Gallery of Images

See page 19 for a detailed description.

Windows Only


Student \$25 #STU019

Ultimate Anatomy Bundle

A.D.A.M. and The University of George Washington team up to offer the Ultimate Anatomy Bundle. You'll get 3 CD-ROMs; A.D.A.M. Interactive Anatomy, Radiographs Anatomy, and Cross-Sectional Anatomy.



Student \$99 #STU020



A.D.A.M. Nine Month Miracle

See page 5 for a detailed description.

Specify Macintosh or Windows

Student \$29 #STU021

A.D.A.M. Life Greatest Mystery

See page 5 for a detailed description.

Specify Macintosh or Windows

Student \$29 #STU022

Interactive First Aid

See page 17 for a detailed description

Specify Macintosh or Windows

Student \$23 #STU023

Visit our web site to see other student software not listed:

www.laserprofessor.com

INDEX

ALTERNATIVE MEDICINE		Ecology Series	6	HIV	
Essentials of Homeopathy	11	The Energy and Chemistry of Life	6	Understanding HIV and AIDS	9
Natural Health Encyclopaedia	11	From Viruses to Plants Series	7		
The Complete Acupuncture	П	Genetics	8	MEDICAL LABS	
The Herbalist	П	Genetics and Evolution	6	Direct Smear Atlas	21
Tradition Chinese Medicine & Pharmacology	11	Interactive Biology Micro Test Bank	7	SimBioSys ABG	10
ANATOMICAL		Introduction to Biology Series Microbiology Beginning	6 8	MEDICAL TERMINOLOGY	
200 Stomach	14	Microbiology for Majors	8	MedTerms Illustrated	18
225 Ear	14	Molecular Cell Biology	8		
250 Heart	14	Unit Of Life: The Cell	9	NEUROANATOMY	
260 Artery	14		17.	Brainiac	17, 27
275 Eye	15	CARDIOLOGY		Forebrain	17
285 Sinus	15	ACLS Simulator	22	Midbrain & Hindbrain	17
310 Right Lung	14	ACLS Teaching Series	23	Spinal Cord, Meninges & Blood Supply	17
325 Kidney	14	Blood Gases	23	NURSING/HOME CARE	
330 Liver/Gallbladder	14	Cardiac Arrest	23 20	Cancer Nursing	16
335 Rectum	14	The Cardiovascular System Series	20	Davis' Electronic Drug Guide	18
375 Skin Acne	15	The Cardiac Cycle Code Team	23	ECG Challenger Monitoring	16
400 Full Spine	15	Chest Pain Simulator	23	Interactive First Aid	17
402 Full spine with Femurs 406 Basic Muscle Spine	15 15	Essentials of Cardiac Rhythm Recognition	21	Lippincott's Complete Nursing	16
408 Deluxe Muscled Spine	15	Electrophysiology of the Heart	20	Patient Care Skills	16, 27
400 Deluxe Huscied Spille	13	Heart. Mediastinum & General Vessels	17	Providing Oxygen & Aerosolized Treatments	16, 27
ANATOMY/PHYSIOLOGY		MicroEKG	23	NUTRITION	
A+Bundle	26	SimBioSys ACL	10	Complete Nutrition	8
Abdominal Wall and Back	17	SimBioSys ECG	10	Dine Healthy	19
A.D.A.M. Anatomy Practice	1,26	SimBioSys PFT	10	Complete Nutrition	8
A.D.A.M. Comprehensive	26	Trauma One	23	Essential Nutrition	8
A.D.A.M. Essential H.S. Suite	5	C		Food/Analyst PLUS	19
A.D.A.M. Inside Story Complete	5	CHIROPRACTIC	4.07		
A.D.A.M. Inside Story	26	A.D.A.M.'s Spine	4, 26	RADIOLOGY	
A.D.A.M. Interactive Anatomy	1, 26	CHEMISTRY		Gamuts in Radiology	21
A.D.A.M. Interactive Manuals	1	General Chemistry	8	Interactive Knee: Radiology Edition	13
John Mikus, Ph.D - Manual Sanner & Greer - Manual	1	,		Interactive Wrist	13
W. Kleinelp - Manual		CODING		Radiographic Anatomy	19
A.D.A.M. Media	i	Flash Code	22	Radiologic Anatomy	19
A.D.A.M. MediaPro	4	CURRICULUM MODULES		RESEARCH	
A.D.A.M. Nine Month Miracle	5, 26	Brain and its Waves, The	25	Six Experimental Organisms	9
A.D.A.M. Practice Practical	1, 26	Circulation	24	Using Microscopy	9
A.D.A.M.'s Spine	4	Electrical Activity of the Heart, The	24	Working with Proteins	9
Anatomy Project	17	Environmental Health	25		
Anatomy and Physiology Technologist	21	Forensic Science and DNA	25	RESPIRATORY	1200
Atlas of Visible Human Male	18	Health Care Systems and Health Occupations	25	Auscultation of Breath Sounds	21
Cross-Sectional Anatomy	19	Hearing, Speech, & Oral Hygiene	24	Respiratory - Interactive Physiology	2
Eye, The	17	Internal Organs	24	SURGICAL	
Hand, The	17	Muscles, Bones, and Nerves	24	A.D.A.M.'s Spine	
Interactive Hand	12	Nutrition, Taste, and Smell	25	Minor Surgery & Skin Lesions	13
Interactive Knee	13	Personal Growth & Development	25	Interactive Hand: Surgery Edition	12
Interactive Physiology Bundle Interactive Physiology Cardio	2, 26 2	Professional Communications	25	Interactive Knee: Surgery Edition	13
Interactive Physiology Fluids/Electrolytes	3	Scientific Methods	24		
Interactive Physiology Muscular	2	Sense of Sight, The Well, Well Wellness	24 25		
Interactive Physiology Nervous	2	Your Skin	23		
Interactive Physiology Nervous II	3	Tour Skiii	27		
Interactive Physiology Respiratory	2	DICTIONARY/REFERENCE/SPELLCHE	CKER		
Interactive Physiology Urinary	2	Stedman's Electronic Medical Dictionary	18		
Interactive Shoulder	12	Stedman's+ Medical/Pharmaceutical Spellchecke			
Interactive Skeleton	12, 27	The Merck Manual Illustrated 17th Edition	18		
Lecture Lab	13	DIAGNOSTIC			
Netter's Interactive Atlas Clinical Anatomy	17	A.D.A.M. Iliad 4.5	4		
Netter's Interactive Atlas Human Anatomy	17	A.D.A.M. Pediatrician's Home Assistant	17		
SimBioSys Physiology Labs	10, 27	A.D.A.M. Physician's Home Assistant	17		
Ultimate Anatomy Bundle	27		10, 27		
ANESTHESIA/SEDATION					
Anesthesia Simulator	22	EMERGENCY MEDICINE			
Sedation Simulator	22	MedEMT: Emergency Medical Training	18		
BIOLOGY		Critical Care Simulator	22		
Animal Kingdom Series	7	EmergiMed CD	23		
Biochemistry	7 8	HEMOTOLOGY			
Biostatistics	8	Hemotology: A CD-ROM Atlas	21		
Cell Structure and Specialization	6	Hemodynamics Simulator	22		
Dissortion Works Sories	7	157%			

ORDER FORM

MAIL ORDERS TO:

Laser Professor of Clear Lake, Inc. 351 Lakeside Lane, Suite 308 Houston, Texas 77058

Ordered By: (PLEASE PRINT) NAME ADDRESS CITY STATE ZIP DAYTIME PHONE ITEM NO. DESCRIPTION / TITLE

PHONE ORDERS:

Call I-800-550-0335 or FAX 281-333-5511 to place your order.

-		•			_	
3	n	IL	םכ	ea	10:	(only if different than Ordered by)
_	-					(only in difference chain of dered by)

NAME			_
ADDRESS			
CITY	STATE	ZIP	
DAYTIME PHONE			

ITEM NO.	DESCRIPTION / TITLE		QTY.	WINDOWS OR MACINTOSH	PRICE	TOTAL
					1000	
MENT MET	HOD:				SUBTOTAL	
	ey Order	MasterCard Pus (2)	TERRO NERVE		SALES TAX	
					SHIPPING	
SA 🗆 Maste	erCard	an Express			ORDER TOTAL	

Prices are subject to change. Please call to verify price and availability. Orders are shipped UPS ground. Shipping fees are \$10 for the first item plus \$2 for each additional items unless otherwise noted.

Returns: Any product in this catalog may be returned unopened within 30 days of receipt, less shipping fees. Any defective product may be exchanged for a replacement product.

Visit our on-line catalog at: www.laserprofessor.com

Expiration Date _____

Laser Professor Of Clear Lake, Inc.

Texas QISV

Federal ID #76-0291523

Phone: I-800-550-0335

Local: 281-333-5550 Fax: 281-333-5511

E-mail: laserprofessor.com



__ Signature _



Laser Professor of Clear Lake, Inc. 351 Lakeside Lane, Suite 308 Houston, Texas 77058 BULK RATE US POSTAGE

PAID

DULLES, VA PERMIT NO. 283

CURRENT PRICES QUOTED UPON REQUEST. ALL PRIMAL PRODUCTS ARE SHOWN IN BRITISH STERLING. PLEASE CALL FOR CURRENT U.S. PRICING. Halandalan Han Hillandala Hadlan Handalah da bahala