Gift Guide: The Absolutely Coolest Stuff for the Mac Connoisseur...starts on page 131



It's Still Not a Mac.

**PLUS** 

**Multimedia Monitors**Which One's Really Best?

**PageMaker 6** Is This The QuarkXPress Killer?

# MacUser Contents

DECEMBER 1995 / VOLUME 11 NUMBER 12



### **NEW ON THE MENU**

Web Tools Tortureless tagging. / Clone Watch New model zips. / PaperPort Documents go digital. / Speed Doubler Aptly named utility pumps up Power Macs. / PCI Cards QuickDraw options. / ZMac Utility of the Month Quick Lab Retriever. / Plus Macintosh price index. / 44

### **COLUMNS**

**Letters** Readers crack the code, pick on PageMaker, and live and die by the 2:1 rule. / **13** 

Maggie Canon Sandra Bullock's Mac.

Andy Ihnatko Don't tempt fate. / 39

**John C. Dvorak** Encyclopedic information at your fingertips. / **236** 

How to Reach Us / 8

Product Index / 198

Advertiser Index / 202

Marketplace / 208



On the cover / Who needs Windows 95?

## REVIEWS & QUICK CLICKS

**Apple Power Mac 7200/90** and **8500/120** Second-generation Power Macs support industry-standard PCI cards. / **55** 

Adobe PageMaker 6.0 Welcome upgrade offers several nifty new features but suffers somewhat in the ownership transition. / 58

**Claris Emailer** E-mail program ideal for those with multiple mail services. / **68** 



**Apple GeoPort Telecom Adapter Kit** This kit turns your Macintosh into a bona fide telecom center, with speakerphone, digital answering machine, and fax-modem capabilities. / **70** 

HP DeskJet 1600CM and Lexmark Color Jetprinter 4079 *plus* Two inkjet printers offer color capabilities at bargain prices. / 72

Panasonic PowerDrive<sup>2</sup> LF-1000AB Switch-hitting storage device plays your CD-ROMs and backs up your data. / **76** 



**82** / Three new drawing tablets go pen to pen.

Merriam-Webster's Collegiate Dictionary
Cutting-edge electronic dictionary goes beyond
definition. / 77

**WordPerfect 3.5** Top-of-the-line word processor is quick and responsive — and HTML-savvy. / **78** 

Wacom ArtPad II, Wacom ArtZ II, and Summagraphics Summa Expression Why mouse around when you could be stylin' with pen and tablet? / 82

A Passion for Art An inside look at a private collection of exceptional art. / 87

File Genie Pro Find and catalog all those files. / 89

**FontChameleon Starter Kit** Make your own TrueType and PostScript fonts. / **89** 

**Snap Mail 2.0** Reasonably priced e-mail system is perfect for small to medium-sized businesses. / **90** 

**PhotoMaker** Poor person's Photoshop does a good job of image editing, at an unbelievable price. / **91** 

FreeMail 4.0 Create your own private e-mail system for next to nothing. / 93

APS HyperQIC Easy-to-use tape backup device holds 4 GB of compressed data per cartridge. / 95



**87** / Brushes with greatness on CD-ROM.

COVER STORY

# Windows

### THE NAKED TRUTH

ABOUT MICROSOFT'S NEW OS AND WHY YOU SHOULD CARE.

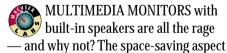
SEPARATE THE FACTS from the considerable hype, and you'll find an operating system current Windows users will love. But is it really as good as the Mac's? We think not, and we'll tell you why. By Rik Myslewski / 99

### **FEATURES**

### **Breaking the Speed Limit**

DIVIDE AND CONQUER — that's the approach RAID drives take to provide you with the speed you need for handling large files. MacUser Labs tested 17 RAID 0 systems with capacities of at least 4 GB. BY KELLI WISETH / 104

### Sight and Sound



alone was enough for us to take a gander. MacUser Labs put seven of these all-in-one monitors through sight and sound checks to find out whether they make the grade. BY NIKKI ECHLER / 116

### **Quick Labs**

PROBLEM: WE JUST CAN'T KEEP UP with all the great 💞 products introduced each month. Solution: Quick Labs, a monthly bulletin of lab results on the latest printers, monitors, and storage systems. / 126

### DTP & GRAPHICS / 128


her publishing picks. / 131

GIFT Favorite Things **guide** Pamela presents

**Graphics How-To** 

Transparent overlays the easy way. / 134

**Expert Tips** A good Internet authoring language and other visions of sugarplums. / 136



### **NETWORKING / 138**

**Net Tools** Six tips for backing up a net. / 141

Mac to PC Can Apple's NT-like strategy gain cred with users? / 143

### HANDS ON / 146

**Defend Your Data** Low-cost security.



GIFT Mobile Mac Guide to pint-sized **guide** PowerBook products. / 151

Net Traveler Finding the books. / 155 Help Folder Bob and Chris answer all your questions. / 156

### PERSONAL MAC / 160



Don't Let Them **Eat Fruitcake** Andy's first-ever Mac-head guide to way-cool gifts. / 160



The Two Dads Two dads come up with kid pleasers. / 164



GIFT The Game Room Match the **guide** game to the loved one — and you're all set. / 168

MacUser (ISSN 0884-0997) is published monthly by Ziff-Davis Publishing Company, L.P., One Park Avenue, New York, NY 10016. Editorial Offices: 950 Tower Lane, 18th Floor, Foster City, CA 94404. Telephone: 415-378-5600. U.S. subscription rates are \$27 for 12 issues, \$45 for 24 issues, and \$62 for 36 issues. Additional postage for Canada: Add \$16 per year to the U.S. rates for surface mail. Single-copy price is \$3.95. Canadian GST registration #R-140496720. Canada Post International Publications Mail Product (Canadian Distribution) Sales Agreement No. 278521. POSTMASTER: Send address changes to MacUser, P.O. Box 56986, Boulder, CO 80322-6986. Second-class postage paid at New York, NY 10016, and at other mailing offices. Printed in the USA.



#### Group Publisher

Chris Dobbrow

#### Editor-in-Chief

Maggie Canon

#### Editorial

Editor James S. Bradbury Managing Editor Nancy Groth Technical Director Henry Bortman Executive Editors Cheryl England, Susan Janus, Rik Myslewski, Pamela Pfiffner Senior Editors Karen J. Ohlson, Jim Shatz-Akin Senior Associate Managing Editor Claire H. Breen Chief Copy Editor Eva Langfeldt Associate Technical Editor Rhoda Simmons Associate Editors Carolyn Bickford, Shelly Brisbin, Nancy Peterson, Sean J. Safreed, Jason Snell Copy Editor Jon Zobenica Assistant Editors Nikki Echler, Roman Loyola

Contributing Editors Sharon Zardetto Aker, David Biedny, Christopher Breen, Don Crabb, Bruce Fraser, Andy Ihnatko, Ted Landau, Bob LeVitus, John Rizzo, Stephan C. Somogyi, Michael Swaine, Gregory Wasson, Kelli Wiseth

Contributing Anti-Editor John C. Dvorak Executive Assistant to the Editor-in-Chief Teresa Campbell

Research Assistant Rebecca Olson

#### MacUser Labs

Group Labs Director Jeffrey S. Pittelkau Associate Labs Director Nathan Garcia Senior Project Leaders Kristina De Nike, Jeffrey K. Milstead Project Leaders Patrick Casey, Rick Oldano Technical Specialists James Galbraith, Martin Wong Lab Administrator Chris Moreno

#### ZD Labs

Director Robert W. Kane

#### Design

Art & Design Director Lisa Orsini Senior Art Director Diane Dempsey Art Production Manager Jan McKenzie Rogers Technical Illustrator Mark W. Sweeney Assistant Art Director Stephani Finks

### Advertising/Sales

Advertising Coordinators Jennifer Sawyer, Elizabeth Turney Sales Assistant Colleen Dasher

#### Production

Production Director Carlos Lugo Production Manager Jill Waldman Assistant Production Manager Monique Risso

#### Marketing

Group Marketing Director Laurel Clark Skillman Group Research Director Neil Karlin Marketing Manager Renee Bula Sales Development Manager Cheri L. McKeithan Marketing Coordinator Stephanie Arnold

#### Operations

Group Business Director Bret A. Violette Group Business Manager Mary E. Colbert Assistant to the Group Publisher Lola Tanouye Assistant to the Group National Ad Director Gina Michelucci Assistant to Account Representatives **Deborah Monaghan** 

#### Online: ZD Net/Mac

Director of Macintosh Services Ben Templin Managing Editor Scott Love Senior Editor Mark Simmons Project Manager Andrew Kim Associate Editors Matthew Johan, Jodi Naas, Sasha Pave

#### ZIFF-DAVIS PUBLISHING GROUP

Chairman and CEO Eric Hippeau

#### **Business Media Group**

President

Ronni Sonnenberg Executive Vice President Claude P. Sheer

Vice President, Central Advertising Sales

**Bob Bader** 

Don Byrnes, Al DiGuido, Dan Farber, J. Samuel Huev, Michael Miller, Paul Somerson, Jim Stafford

Managing Director of Ziff-Davis Preferred Customer Program (ZDPC) Lucy Wohltman

Director of Public Relations

Brenda Wheeler

#### **Marketing and Development Group**

#### President Jeffrey Ballowe

Vice President, Alliance Marketing Janet Ryan Vice President, Business Development T. L. Thompson Vice President, Ziff-Davis Magazine Networks Joe Gillespie Vice President, Marketing and Development Group **Herbert Stern**Vice President, Marketing Services **Jim Manning** Vice President, Corporate Research Elda Vale Executive Directors, Magazine Networks Ellen Atkinson,

#### Anna Zornosa

Marketing Director, Ziff-Davis Magazine Networks Michael Perkowski

Managing Director, ZDPC Jeff Bruce Directors, Ziff-Davis Magazine Networks Anne Fitzpatrick, Kelly Lowman, Scott Murphy, Alicia Saribalis Vice President, Product Testing Mark Van Name Director, ZD Labs Robert W. Kane Director, ZD Benchmark Operation Bill Catchings

### Ziff-Davis Publishing Company, Corporate

President, Business Media Group Ronni Sonnenberg President, Computer Intelligence/InfoCorp Bob Brown President, Consumer Media Group J. Scott Briggs President, International Media Group J. B. Holston III President, Marketing and Development Group Jeffrey Ballowe Executive Vice President, Business Media Group Claude P. Sheer Senior Vice President, Circulation Baird Davis Vice President, Assistant to the Chairman Tom McGrade Vice President, Central Advertising Sales Bob Bader Vice President, Chief Financial Officer Timothy C. O'Brien Vice President, Circulation Services James F. Ramaley Vice President, General Counsel, and Secretary J. Malcolm Morris Vice President, Human Resources Rayna Brown Vice President, Planning Darryl Otte Vice President, Production Roger Herrmann Vice President, Technology Bill Machrone Treasurer Thomas L. Wright Chief Information Officer  $\check{Wellington}$  Y. Chiu Executive Director, Licensing Gertrud Borchardt Director of Public Relations Gregory Jarboe

In memory of John J. Anderson 1956 – 1989 and Derek Van Alstyne 1967 - 1989





Entire contents © 1995 Ziff-Davis Publishing Company, L.P. All rights reserved; reproduction in whole or in part without permission is prohibited. *MacUser* is a registered trademark of Ziff-Davis Publishing Company, L.P. MacUser is an independent journal, not affiliated in any way with Apple Computer, Inc.



### How to Reach Us

MACUSER WANTS to hear from you. Send correspondence to MacUser, 950 Tower Lane, 18th Floor, Foster City, CA 94404; 415-378-5600. Send e-mail to letters@macuser.com (Internet) or 72511,422 (CIS). We can't look up stories from past issues, recommend products, or diagnose problems. Call Apple toll-free at 800-538-9696, ext. 500, for information on user groups. By submitting a tip to MacUser, directly or via ZD Net/Mac, you agree that Ziff-Davis Publishing Company, L.P., and its affiliates and licensees can reproduce, publish, display, and distribute your tip worldwide in all print and electronic media and in all other forms, manner, and media now known or hereinafter devised.

#### Subscription Inquiries/Change of Address

FOR SUBSCRIPTION SERVICE questions, address changes, or ordering information, call 303-665-8930; fax 303-604-7455 in the U.S. or Canada: call 303-604-7445 or fax 303-604-0540 if elsewhere; or write to MacUser, P.O. Box 56986, Boulder, CO 80322-6986. New subscriptions and address changes take six to eight weeks. For back issues (subject to availability), send \$7 per issue, \$8 outside the U.S., to Back Issues Dept., Ziff-Davis Publishing Company, L.P., P.O. Box 53131, Boulder, CO 80322-3131. We periodically make lists of our customers available to carefully screened mailers of quality goods and services. If you do not wish to receive such mailings, please let us know by writing to us at MacUser, P.O. Box 56986, Boulder, CO 80322-6986. MacUser (ISSN 0884-0997) is published monthly by Ziff-Davis Publishing Company, L.P., One Park Avenue, New York, NY 10016. Editorial Offices: 950 Tower Lane, 18th Floor, Foster City, CA 94404. Telephone: 415-378-5600. U.S. subscription rates are \$27 for 12 issues, \$45 for 24 issues, and \$62 for 36 issues. Additional postage for Canada: Add \$16 per year to the U.S. rates for surface mail. Single-copy price is \$3.95. Canadian GST registration #R-140496720. Canada Post International Publications Mail Product (Canadian Distribution) Sales Agreement No. 278521.

POSTMASTER: Send address changes to

MacUser, P.O. Box 56986, Boulder, CO 80322-6986. Second-class postage paid at New York, NY 10016, and at other mailing offices.

#### ZD Net/Mac: MacUser Online

ZD NET/MAC IS a commercial online service that provides selected articles, reviews, and electronic supplements to MacUser. In addition, you will find thousands of reviewed shareware files and have a chance to interact with editors. To order a free starter kit to access ZD Net/Mac hosted on CompuServe, call 800-848-8199. On CompuServe, just type GO ZMC:MACUSER. On eWorld, use Shortcut:MACUSER. Mac-*User's* home on the **World Wide Web** is http:// www.macuser.ziff.com/~macuser/.

#### MacUser on CD-ROM

FIND MACUSER ON Computer Select, a CD-ROM from Computer Library. To subscribe, call 800-827-7889, ext. 708. If you're calling from Canada, 212-503-4400; from Europe, 44-344-710091; or from anywhere else, 212-503-4425.

### **Complaints About Advertisers**

MACUSER EDITORS are not responsible for the contents of the ads in the magazine. However, if you bought a product advertised in MacUser, are dissatisfied, and can't resolve the problem, write to Ad Department, MacUser, 950 Tower Lane, 18th Floor, Foster City, CA 94404.

#### **Permissions and Reprints**

MATERIAL IN THIS PUBLICATION may not be reproduced in any form without permission. Written requests for permission should be addressed to Chantal Tucker, Ziff-Davis Publishing Company, One Park Avenue, New York, NY 10016, or faxed to 212-503-5420. For price quotes on reprints, please call Ziff-Davis Reprints toll-free at 800-825-4237.

#### **Product Announcements and Updates**

 $SEND\,PRODUCT\,INFORMATION\,to\,Jason\,Snell$ (News), and send new products to Kristin M. Balleisen (Reviews) at MacUser, 950 Tower Lane, 18th Floor, Foster City, CA 94404.

### Words for Word

JUST WHEN IT SEEMED like most had given up and conceded the battle on Word, Andy's column ("Word's Worth," September '95, page 25) hit and hit hard. "Simpler and better" is a phrase too often lost on software manufacturers today. Thanks for bringing this ideal back into focus.

**LETTERS** 

Tom Brown MgtGeneral@aol.com

THANK YOU FOR exactly expressing my feelings about Word 6.01. Your brutal, scathing honesty is refreshing in an industry where so many blindly accept and regurgitate corporate propaganda.

Daniel Dissett ddissett@netcom.com

THANKS FOR your support of Claris Mac-Write Pro. MacWrite Pro is as easy to use as you described — it's quick, takes minimal resources, and performs well for importing a variety of other formats.

For serious work, I drag out Frame-Maker, which dims the lights when I load it up. But for everyday quickies, MacWrite Pro is the one I use.

Walt Dean waltdn@aol.com

ANDY IHNATKO must be using a different Microsoft Word 6.01 than I am. As a professional writer, I use Word 6.01 all day long, and I love it! It does everything one could ever ask for in a word processor — and more. Mr. Ihnatko ends his negative column by implying that the ideal word

### WRITE TO LETTERS

c/o MacUser 950 Tower Lane 18th Floor Foster City, CA 94404 letters@macuser.com

All letters become the property of *MacUser*, and we reserve the right to edit any letters we print. Include a return address and a daytime phone number. If you write to us via e-mail, please specify whether you want your electronic address printed.

processor provides users with a blank, icon-free screen for uncomplicated work. That's exactly what you get with Word 6.01 — just choose the Full Screen option from the View menu. Maybe Mr. Ihnatko should familiarize himself more with Word 6.01 before criticizing it so strongly.

Mike Murphy MurphyMM@aol.com

### **Home Video**

THANKS FOR one of the best issues yet. In particular, your article on perfect videos ("Do-It-Yourself Video," September '95, page 68) was timely and instructive. Thanks.

Libby Adams ladamskc@cyclops.pei.edu

YOUR ARTICLE was helpful and informative, but you did underrate the Quadra 630's video capabilities. Using software other than Apple's Video Player, you can generate frame rates comparable to those of the first AV Macs. Just use Adobe Premiere and Fusion Recorder instead of Video Player.

Eugene Whang eugene\_whang@icafe.com

YOUR COVER STORY sounded great until I read the details. *Easy* translates to a full day of work for each minute of video. *Perfect* means a small picture at a slow rate. And *affordable* means buying a digitizing board and a high-capacity hard drive, not to say a fairly fast Mac.

My own choice has been to opt for linear editing, beginning with S-video and ending with VHS. By the time I learn how to write scripts and shoot video, equipment for digitizing should be able to make *truly* perfect videos at a more affordable price.

Dennis Fay
Dennis Fay@aol.com

### **Code Blue**

GREAT ARTICLE on obscure Mac error codes ("Cracking the Error Code," September '95, page 116)! Another good tool for



### **OPEN FOLDER**

Plug-and-play has always been one of Apple's strengths, or so we thought. But Glenn Cole warned us via e-mail about something he discovered recently: It seems a formerly Mac-only catalog has begun selling Intel-based PCs. "The catalog includes a table that shows the features of several systems at a glance. One column is labeled 'Plug & Play.' You guessed it — the labels for all the Macs say 'no.'" And that's not all, Glenn: Macs don't come with a sound card, either. What's Apple trying to pull here?

The ferret-savvy among our readership wrote in this month after intrepid columnist Andy Ihnatko tried to pull a fast one in his September column. As reader Geoff Weinberg pointed out, Andy's missing ferret couldn't possibly be of the black-footed variety: "The black-footed ferret is endangered. You must have a sable domestic ferret, which has black feet." Geoff also recommended we educate ourselves by visiting some relevant Web sites. Ferret enough.

Black is in, whether it's the color of your ferret's feet or even your computer. Witness incoming college freshman Michelle Savage, who wrote: "Does the Power Mac 7100/80 come in black?" Sadly, Apple's still committed to the gray look. Maybe it's time to revive the custom-painted-computer business: a new designer Mac just for artistic types, outfitted all in black and sporting a beret; a camouflage CPU for members of the Mac Militia; and of course, a trompe l'oeil Mac for Martha Stewart fans.

Witty banter like this is what makes us what we are today, and readers are noticing. "I can think of no better place to put this than Open Folder," wrote Paul Sutton. "Have you noticed that there are two Apple Newtons? There's Apple's PDA and the snack from the makers of Fig Newtons. Next up: the new Apple Juice, a CD-ROM biography of O.J. Simpson." Paul, because you're a fan of Open Folder, we're going to say this nicely: Leave the joke telling to the professionals, OK?

### **LETTERS**

finding out what the errors mean is the shareware package MacErrors, by Marty Wachter and Phil Kearney.

With this program, all you have to do is type in the error number, and it gives you a description of the error. It's available at ftp://mirrors.aol.com/pub/info-mac/info/mac-errors-121.hqx.

Michael J. Bell MikeB85105@aol.com

### Having a Ball

I COULDN'T AGREE MORE with John Dvorak ("Dropping the Ball, Again," September '95, page 202) about how Apple has failed to market the Mac's advantages. The Mac has sound capability, graphics capability, plug-and-play, networking, speech synthesis, speech recognition, QuickTime, and more. The text editor works with fonts, sounds, pictures, and movies! PCs require a Sound Blaster or other sound card (which is often incompatible with, say, a modem). For that matter, a *mouse* is often incompatible with a modem.

Andy Lyttle via the Internet

ONCE IN A WHILE, after I've read through *MacUser* three times, I flip to the last few pages of the magazine hoping to find an enlightening and interesting piece written by Mr. Dvorak. Unfortunately, he always seems to write in circles. He is undoubtedly the gloomiest columnist writing for your publication. I think he's a spy or perhaps some kind of saboteur working for a PC competitor.

Dvorak is a cool name, though. It even *sounds* gloomy.

Randy Yñiguez RanRoc@aol.com

I JUST FINISHED reading John Dvorak's column, and I'm incensed. Not because I think Mr. Dvorak is wrong, but because no matter how hard I try, I can't find a single error in his criticisms of Apple. He's horribly right, and we'd better all hope Apple wakes up and realizes it.

Kurt Tappe ktappe@omni.voicenet.com

ALTHOUGH JOHN DVORAK complains about Apple's modems, I read elsewhere in your issue about the Apple Color LaserWriter 12/600 PS (Reviews, September '95, page 39). I remember the original LaserWriter, which popularized high-quality graphic output. Now, the Color LaserWriter sounds like it will popularize color output.

Apple isn't good at *everything*, but sometimes it hits a home run. I can forgive the overpriced hard drives, slow modems, and confusing product families, because the company's strokes of genius make up for the problems.

Scott Schroeder scott\_schroeder@ins.com

### **Compact Discussion**

I WAS DISAPPOINTED with two aspects of "Fast Drives, Loud Speakers" (September '95, page 86). First, you should have included the AppleCD 300e among the 2x drives you reviewed, especially since you recommended it back in December '94 ("Built for Speed," page 76). It would have been helpful to know whether to buy a cheap 2x drive or a 4x drive during this transition period in the technology.

Second, you limited your discussion to the drives and neglected to mention what discs, if any, were bundled. The last time I bought a CD-ROM drive, this was considered a crucial part of the decision. Has this changed?

### D. Mark Snellenberger dsnell@cinti.cent.com

/ The AppleCD 300e is no longer a shipping product, so we couldn't include it among the drives we tested. In general, we don't recommend purchasing a 2x drive — they're roughly the same price as 4x drives and are quickly disappearing from the scene. And the concept of bundling software with drives seems to have fallen out of vogue — only a couple of the drives we looked at included CD-ROMs, and those were mostly demo discs. / CE

### Eh, Sonny?

I WAS IMPRESSED that your article on speakers ("Blasting on a Budget," September '95, page 92) went beyond the glitz and straight to sound-quality tests. However, it's obvious by looking at the graphs that these speakers aren't great high-fidelity components. Multimedia speakers are ripoffs! The components included are low-quality, and the speakers are extremely expensive.

If you're after a \$40 pair of computer

speakers, go to a garage sale and get an old eight-track stereo with inputs. It will have a headphone jack and speakers that should easily outperform the tiny multimedia speakers available in that price range. True, there's no magnetic shielding, but if you're looking for a strong stereo effect, you shouldn't have the speakers a foot away from each other anyway.

Trevor Strohman tstrohma@theodolite.ae.calpoly.edu

/ Not to mention that with your new stereo, you'll once again be able to play that Cat Stevens eight-track you found in your garage. / JS

### **Collage Commendation**

YOUR REVIEW of Fauve's Xres (September '95, page 56) states, "Another incredibly useful feature is Xres' ability to apply editing operations to multiple objects simultaneously, a capability you won't find in Specular Collage, Photoshop 3.0, Live Picture, or Fractal Design Painter."

Collage *does* allow you to affect multiple objects for filtering and object manipulation, and it has done so since version 1.0.

Andrei Herasimchuk, Specular International andrei@specular.com

/ An oversight on our part. We stand corrected. / SJ  $\,$ 

### **Page-Layout Pig**

IN YOUR ARTICLE announcing the release of PageMaker 6.0 (DTP & Graphics, September '95, page 98), you failed to mention an important fact: the amount of RAM necessary to run this program: a whopping 10 MB for Power Macs and 8 MB for 680x0 Macs. Ouch!

I've been a loyal PageMaker user for years and years and always try to get the latest release, but that's an awful big chunk of my valuable RAM!

I think I'll stay with version 5.0.

Carol Wolfe
CWCOMFT@aol.com

#### The Resolution Revolution

BRIAN LAWLER incorrectly blames Prof. H. Nyquist for the "2:1 rule" for setting scanner resolution in relation to screen ruling, and he errs in asserting that Nyquist said signal power needs to exceed twice the noise level to be effective ("The Resolution Solution," September '95, page 101).

Nyquist said the minimum bandwidth necessary to avoid crosstalk in a telegraphic

### **LETTERS**

signal is half the pulse rate. In the DTP industry, this seems to get frequently confused with Shannon's Sampling Theorem, published 20 years later. Shannon showed mathematically that a signal can be perfectly re-created by sampling it at twice its highest frequency.

What this means is that you should scan at two times the highest "frequency" in your image — that is, at the highest number of transitions in density per inch.

**Chris Lynn** 74362.2045@compuserve.com

IWAS THRILLED to see your rule-breaking article. One of my greatest frustrations in working with prepress and other imaging professionals is their marriage to the 2:1 rule. And reminding readers not to use dpi and ppi interchangeably was icing on the cake. Thanks for making my job easier! Joel Wolfson, Digital Photographics & Imaging via the Internet

TALK ABOUT MAKING a simple process complicated! Your advice was dangerous and overly convoluted.

I live and die by the 2:1 rule, not because I don't know I can get away with less resolution, but because I like the flexibility: I can resize the photo up or down as much as 20 percent in my page-layout program without concern about quality. Also, it is much easier to calculate the resolution you need — most designers are not mathematicians, and giving us a formula such as Qx /pix %is bound to confuse us and lead us into trouble.

#### Marc Zeedar zmarc@designwrite.com

/ As we said in the article, resolution is a controversial subject. Most images do not suffer by being scanned at oversample ratios far less than 2:1, but it's up to you to test the process to determine the ratio that works best for you. Our goal was to get people to think about resolution as a function of making halftones and to arm them with the math - and the concepts - needed to avoid unnecessarily large files. A 250-MB image certainly isn't necessary for a postcard.

One of the biggest problems reported by servicebureau operators is that customers bring in oversized files for output, slowing production, sending costs skyrocketing, and resulting in significant output problems. All of this can be avoided if one pays attention to the correct scanning of images. / BPL

### **LETTERS**

### **Cross-Platform Rage**

I CAN'T TELL YOU how much I enjoyed John Rizzo's "Cross-Platform Myths Debunked" (September '95, page 113). I'm an employee of one such large company that has recently undergone the same fate as the company Rizzo mentions in his article. Having been one of the first people at that company to have a Mac, it really hurts to see so arbitrary a move made by my company.

I sensed a certain rage in John's tone in this article, and I just wanted to tell you that it put me more in touch with my own rage and disappointment with my company.

Paul Bartell via the Internet

YOUR ARTICLE PROVIDES some interesting and useful tips on adapting crossplatform networks for PCs and Macs, but your advice is severely devalued by the whiny attitude so many Mac users take when making comparisons with PCs. Please, discontinue the practice of whining about PCs. Just give us some legitimate, factually presented solutions to these issues.

Ken Gouah kgough@localnet.com

### **Modem Down**

YOU GAVE the Global Village TelePort Platinum only three and a half mice, but it's worth at least four! Its fax software is superior, supporting grayscale and group faxing, and is PowerPC-native.

The Supra SupraFAXModem 288 does have more indicators, but most home users don't really care about or can't comprehend modem manuals or modem readouts! They want it to be easy to use and to work right out of the box, and that's what Global Village delivers.

**Orryan Schriver** orryans@compusmart.ab.ca

YOU SAY THAT "since over half of MacUser readers use Macs and PCs, U.S. Robotics' snub of its Mac customers is less painful than it might otherwise be" (Letters, September '95, page 13). Condoning improper support for the Mac platform is unforgivable, especially from a Mac magazine. It is not a major task to write a simple flashmemory upgrade program for a Mac.

Therefore, the lack of such a program by a vendor clearly indicates that it is not interested in supporting the Mac platform, and we Mac users should steer clear of this vendor and give our business to vendors who do support the Mac market.

If we continue to condone shoddy support for the Mac, we will continue to get it. **Thomas Myers** 

/ We don't believe that calling a support practice "painful" is the same as condoning it. And, for our money, the quality and performance of U.S. Robotics modems are worth the hassle. You're right about one thing, though: Flash upgrade software is not rocket science, and U.S. Robotics deserves spankies for not making its software Mac-compatible. / RM

#### Sites & Sounds

ITA@aol.com

I MUST APPLAUD YOU for your article on how to find music on the Internet ("Interface the Music," September '95, page 125). However, you did make one large omission in your list of sites: You neglected the Internet Underground Music Archive (http:// www.southern.com/IUMA/index.html), possibly the largest collection of sound and music files on the planet.

**Ethan Butterfield** ethanb@hawaii.edu

/Of course, it's next to impossible to list all the great music sites. We also had to leave out the Musi-Cal searchable concert calendar (http:// www.calendar.com/concerts/), a very cool place to find out when your favorite band is coming to town. / SB 🞇

### CORRECTIONS

Some XChange product prices were listed incorrectly (September '95, page 99). The Photoshop Import XTension is \$99. Image-Editor and ImageEfxts are sold together for

The correct toll-free number for Desktop Graphics Services (New on the Menu, September '95, page 36) is 800-391-0681.

The September '95 Quick Labs (page 96) incorrectly listed the Nanao FlexScan FX2•21 as the F2.21.

The correct scanning area of the Epson ES-1200C ("Low-Cost Color Scanners," October '95, page 94) is 8.5 x 11.7 inches.

**Brian Clark**, Steve Falkenburg, and John Werner should also have been credited for their contributions to Value-Added News-Watcher ("The 1995 MacUser Shareware Awards," October '95, page 133).

The correct phone number for Wacom (DTP & Graphics, September '95, page 99) is 206-750-8882.



# We Oughta Be in Pictures

## HOLLYWOOD JUST LOVES COMPUTERS.

# These days, everybody who's anybody in Tinseltown is tapping into the Internet,

toting a PowerBook to power lunches, and being courted shamelessly by hordes of product-placement elves from high-tech companies (including Apple). And at the production end of the business, work that once required UNIX workstations has migrated down to the desktop. Products from companies such as Avid, Radius, and Adobe have helped make Macs the system of choice for delivering ever more sophisticated digital-video capabilities to the studios. More than ever, technology is playing a starring role, both on- and off-screen.

So how come computers always get such a bum rap at the movies?

Hollywood hasn't changed the way it portrays computers since the HAL 9000 tried to terminate Dave's life support in 2001: A Space Odyssey. Instead, movies have continued to reflect our collective anxiety about computers (see Tron, War Games, or even The Terminator). Even the megahit Jurassic Park, which couldn't have been created without the magic of computers, featured an evil hacker and a lot of lecturing about the imperfectability of technology. In the '50s, it was the dawning nuclear age. In the '90s, it's genetic testing and computercontrolled amusement parks. Either way, the end result is giant-lizard movies in which the hapless humans get eaten.

Last year, though, computer paranoia must have bubbled especially near the surface of the tar pit of our national consciousness, because Hollywood delivered a bumper crop of sinister-silicon scenarios. Let's see, there was *Virtuosity* (basically, a *Tron* update); *Johnny Mnemonic* (gee, if only *my* hard-disk drive looked like Keanu Reeves); and my personal favorite, *The Net*. In *The Net*, typically gorgeous girl geek

Sandra Bullock hacks code and runs circles (and isn't she in terrific shape for someone who eats only M&M's and pizza?) around a dangerous gang that uses computers to distort and erase personal financial and legal records in horrifically inconvenient ways.

The idea of having one's entire life erased

If Alfred Hitchcock

were alive today,

Rear Windows 95.

he'd probably

be planning

by a DOS command is truly terrifying. But although *The Net's* scenario is more than a little implausible, at least it's a fair expression of a legitimate concern. Too many of us place blind faith in the security and privacy of the personal data that resides

on our own computers and in commercial databases. When's the last time somebody asked for your Social Security number and you unthinkingly provided it? And have you ever considered that your personal disk drive might be subpoenaed? Are you ready to have everything on your disk discussed in open court?

I didn't think so.

After watching all these movies, I had to ask myself, are computers making progress in their cinematic portrayal? Well, at least the Mac usually is the computer of choice of the good guys (thanks, Sandra). But in the long run, I'd have to say no. Movie computers still suffer from fairly ominous typecasting. If Alfred Hitchcock were alive today, he'd probably be planning *Rear Windows 95*. And yet, maybe a change is in the air . . . .

### Image Makeover

As I said, during the past few years, Hollywood has become more like Siliconwood, as execs and talent alike have fallen hard for

high tech. And yet, that works both ways. Just as waiters want to act and actors want to direct, the grand pooh-bahs of the digital world yearn to be media moguls or at least to rub elbows with them. Witness Paul Allen's \$500 million investment in Dreamworks SKG, for example. Or Bill Gates' \$2 billion dabbling in TCI. Yes, indeed, one might expect a few "computers are our friends" movies to spring full-blown from these foreheads.

Suppose that instead of appearing in movies like *The Net*, in which the computer plays the heavy, Sandra Bullock had made *While Your PowerBook Was Sleeping*, a screwball comedy about the mix-ups that occur when two attrac-

tive young Seattle-ites accidentally swap 5300c's at the local Starbucks? And I'm sure Bill Gates could do worse than to bankroll a remake of that other Bill (Murray) opus *What About Bob?* (we're dying to know the answer to that one).

My favorite scenario, though, is where Apple and Walt Disney Studios collaborate on an animated feature in which the plucky Mac saves the universe from being forced to use just one tyrannical operating system. Disney, after all, is a Mac company. The product tie-ins alone (imagine taking the kids to Burger King and getting a pint-sized plastic peripheral with every Kid's Meal) would make it worth it.

Meanwhile, if all this movie talk has you hankering for a big bag of popcorn (and would you like that with virtual butter?), check out *The Net*. And keep an eye peeled for some good-looking *MacUser* bags making a cameo in the next-to-last scene.



# Crash, Boom, Bang

## MY FRIENDS, WITH YOUR INDULGENCE,

# I would like to broaden the scope of this column a tad; nudge its topical parameters

just enough to the left and right to answer, strictly as a public service, mind you, a fundamental and troubling question regarding the ineffable nature of the infinite and expanding Universe and Humanity's relationship within it.

The ineffable nature of the infinite and expanding Universe is to be a profoundly rotten bastard to the innocent simps struggling for survival inside it. The Universe is about as calm and mature as a nine-year-old boy who has just been told that McDonald's is all out of the Action X-Men Happy Meal toys and that all it has left are Legends of the PGA Senior Tour sweat-bands — and, brothers and sisters, we're the ones who promised the infinite and ineffable Universe a Wolverine Sup-R-Slash Cycle if he finished his homework early.

Right about now, the more astute of you are probably toying with the theory that at the moment, I might be crawling out from the wreckage of a startling and unpleasant experience with my Mac. Run with that thought, because, yes, on the day this column was due — during the very month when due to a family emergency, I had to be given a long extension on my deadline my trusty Apple 13-inch RGB decided that four years of displaying my self-indulgent pop-culture references was enough. The column, which was one simple edit away from completion, was on that Mac. It was the only Mac monitor in the house at the time, none of my so-called friends would loan me theirs, the Mac-to-VGA adapter I drove to New Hampshire for didn't work, and I couldn't start File Sharing by blindly typing and clicking (although I tried).

This has had not a small effect upon my outlook on life, as you have guessed. Let me

now share with you my thoughts on hardware failures. First and foremost, for heaven's sake, don't make the same mistake I made yesterday. My entire system was up and running just fine, and I even had a bunch of documents open and waiting for me. So what did I do? I shut the machine

Karma has all the time in

the world, and it knows

what you fear. Never

underestimate Karma.

down for the night it's a classic case of not leaving well enough alone. Why did I shut it down? To save electricity, of all things, when everyone knows that by keeping dozens of high-load ap-

pliances on around the clock, we help pump bucketloads of valuable ozone back into our atmosphere, where it belongs.

The second-biggest mistake you can make is to actually turn the thing on; it's the leading cause of system failure. Because Karma, as I've noted before, is a bewildering and savage thing. Oh, it's real all right. It watches silently as you perform memory upgrades without properly grounding yourself beforehand. Every time I did something inadvisable to the motherboard with a soldering iron; every time I unplugged an AppleTalk, ADB, or — yes — even SCSI cable without first powering down the entire system; every time I cleaned a dirty NuBus card by tossing it into the dishwasher, Karma was there, taking photos and silently biding its time.

See, metaphysically slapping your hand as the immediate punishment for having done something foolish is beneath Karma. "After all, you do already have a mother," Karma laughs, taking another drag from its cigarillo. No, Karma's style is to cause the entire world to come crashing down upon you because you ultimately did something simple and harmless. Karma got me for flipping a power switch. It got a good friend of mine for merely reaching for his mouse on a dry winter's day. Karma has all the time in the world, and it knows what you fear. Never underestimate Karma. As luck would have it, I've anonymously received via the Internet a list of Karma's favorite charities, and you can bet I'll be giving generously from now on.

Well, that pretty much covers the "Prevention" section of this special column on hardware malfunctions. Now let's talk about what to do after disaster strikes. What worked well for me

was having had the forethought to invest in several good, cheap keyboards instead of one expensive, high-quality one. The malfunction had nothing to do with the keyboard, of course, but when I finally realized that I was well and truly hosed and that what with the sheer amount of frequentflier miles my editor's accumulated and the ease with which one can purchase a handgun in a major city such as Boston, these might indeed be my final hours on God's green earth, I could act upon that impulse to slam my fist into the keyboard. Cheap keyboards are kind to the hands and shatter into a satisfying spray of key caps immediately upon impact, and after you've brushed all the springs and shards of plastic off the desk, you can simply walk into your closet and pull out another one. I'd recommend my own keyboard to you, but unfortunately, I can't find the corner of the thing that has the product logo. I think it's under the radiator.

Now, I don't want you people worrying yourselves about needless acts of mindless

aggression. Just pull the keyboard out in front of you; take a deep cleansing breath; and when you start to feel that soothing wave of serenity wash over you, beat the pudding out of that thing quick, before the serenity overtakes you completely and talks you out of doing it. If computer companies didn't want you to do this, they wouldn't have sold the keyboard to you so cheaply. One area in which manufacturers excel is in preventing their users from injuring themselves so severely that their customer base begins to erode. That's why, for instance, every single piece of software you buy is accompanied by an inch-thick softbound manual. That way, when the impulse to pound your head against the table again and again inevitably overtakes you, the wide layer of manuals will be there to cushion the blow. The original IBM PC shipped with three hardbound three-ring binders, and as a recent article in a leading magazine has theorized, it was a sudden and shocking drop in customer base that gave Microsoft its first major toehold in market share.

So concerned is the Industry about stress-induced injuries taking potential customers out of the lineup that the IEEE actually developed mandatory guidelines for makers of portable computers, setting strict limits on the ratio of user-interface impenetrability to physical mass. Take the very first portable computer, the Osborne 1. Considering the CP/M operating system (in which the command for copying a file is PIP), the Industry imagined the untold horrors of hundreds of machines being heaved out of windows and raining down upon the terrorized populace, so Osborne was forced to make the machine the size and weight of a medium-sized desk, only without so many convenient handles. At the other end of the spectrum, we have Apple's Newton MessagePad. Its trivial size and weight are not a testament so much to its advanced engineering as to its friendly operating system. Although Newtons are smaller and lighter than a paperback Tom Clancy novel, the IEEE's standards board ultimately decided that the elegance of the Newton OS made the PDA's

high throwability a trivial source of concern. During the summer of 1993, however, the IEEE did lobby heavily for sidewalks to be kept clear, as a nation of users struggled to teach their new Newtons to recognize their handwriting.

So here I am, finishing up this column on my faithful PowerBook, Lilith, with the phone off the hook. The massive, headlinegrabbing political exposé I had planned for this issue will have to wait until I manage to bring in a new monitor or get the old one working again. Of course, I could have simply cracked open my Writing Mac, torn out the hard drive holding that nearly completed column, and grabbed the file with Lilith and a temporary drive enclosure. That, unfortunately, is the sort of solution you come up with only after having written 1,000 words of a substitute column. Now if you'll excuse me, there's an open grave somewhere I have to leap into.

Assuming that Andy's friends and family stop him in time, Andy may be reached at andyi@world.std.com. Assuming that they don't, well, you'll always have the URL for Andy Ihnatko's Colossal Waste of Bandwidth: http://www.zdnet.com/~macuser/.

# NEW ON THE MENU

# HP's Ultimate SOHO Machine?

### New color inkjet printer doubles as an economical copier.

IS THIS THE ULTIMATE machine for small offices, home offices, and corporate workgroups? By combining an inkjet printer with color-copier technology, Hewlett-Packard may hit the mark with its new CopyJet M. With an estimated price of \$3,199, the HP CopyJet M satisfies the needs of those whose output requirements include short-run color copying as well as economical color printing.

Looking like a bulky HP DeskJet 1200C/PS (in fact it's based on the same engine and uses the same ink cartridges), the CopyJet M is first and

foremost an inkjet printer. Equipped with PostScript Level 2 and PCL 5c, it prints at 300 x 300 dpi in color and 600 x 300 dpi in monochrome. Like other HP color printers, the CopyJet M includes HP's ColorSmart technology, which improves the look of various graphic types, and its Resolution Enhancement technology (REt), which sharpens the edges of black text.

Print speeds are standard for an inkjet printer: In Econofast mode, color letter-sized pages print at 1.5 ppm and monochrome pages at 7 ppm. Speeds for high-quality printing slip to 4 ppm for monochrome and 2 minutes per color page. Expect print times of about 3 ppm for pages containing text and graphics. The printer accepts 180 sheets of plain bond, special inkjet, or glossy paper as large as 8.5 x 14 inches or 50 sheets of transparent media. The unit



automatically detects when the paper tray contains transparencies and makes the appropriate engine adjustments for printing on that medium.

Sound good so far? Here's the best

On top of the printer rests a flatbed scanning station for copying pages as large as legal size and — thanks to its hinged, removable lid — thicker documents such as books. A front panel gives you access to such copier functions as adjusting lightness/ darkness; choosing the number of copies, up to 99 per job; reducing and

scaling originals down to 50 percent and up to 400 percent, with eight presets or in 1-percent increments; and selecting copy modes that match the source material, such as photographic images.

Copies are made at 300 dpi, and on copies that contain both text and graphics, HP's new text-recognition technology enhances black text without altering color images. In copy mode, the CopyJet M produces four monochrome copies per minute and one color copy per minute. Thanks to inkjet technology, its per-copy costs are low: only 7 cents per plain-paper copy, with costs rising for other media.

Because it's designed for small workgroups, the CopyJet M comes with HP's JetDirect printer-server card, for connecting to LocalTalk or Ethernet networks. It ships with 7 MB of RAM, expandable to 39 MB. 800-752-0900. / Pamela Pfiffner

### **ELECTRONIC PUBLISHING /**

### Webtop Publishing Here at Last

A DECADE AGO, PageMaker sparked a revolution by bringing paper-publishing tools to the masses. Now Adobe and Netscape Communications are following in Aldus' footsteps, with products that may make creating sites on the World Wide Web as easy as editing a wordprocessing document.

Until now, putting material on the Web has meant dealing with the codes and tags of HTML (HyperText Markup Language). True, there have been utilities to make creating Web pages easier — but all of them still required knowledge of HTML. Now, Netscape Navigator

Gold (\$79) and Adobe's PageMill (\$195) give users WYSIWYGWeb tools that let them type or paste text into a window and apply styles to it without seeing one <b> or <h1> tag.

Netscape Navigator Gold. Incorporating all the new features of Netscape Navigator 2.0 (see related story), Netscape Navigator Gold allows you to edit HTML documents in the same window you use in order to surf the Web. You can drag and drop images, QuickTime movies, and other items into the Navigator Gold window. Essentially, if you can view something in Netscape Navigator 2.0, you can create it by using Netscape Navigator Gold.

PageMill. Acquired by Adobe from Ceneca Communications, PageMill doesn't support all the HTML bells and whistles that are supported by Netscape Navigator 2.0, but it makes creating pages easy: You can drag and drop images into a PageMill window, and they're automatically converted into Web-standard GIF files. Clicking on buttons in PageMill's tool bar lets you create interactive forms in seconds. Double-clicking on an image lets you set its transparency color and even create a clickable image map.

SiteMill. Navigator Gold and PageMill allow you to edit only one Web page at a time. Adobe's SiteMill (\$795) lets you administer all the text and image files that make up a Web **CLONE WATCH /** 

## New from Power: Speed and a Tower

### Faster processor sparks new design.

ALWAYS ON THE LOOKOUT for a new feature or two to entice customers, Power Computing is adding the Power 120 to its lineup. The 120's claim to fame is a 120-MHz PowerPC 601 processor, which offers a slight speed boost over the Power 100, which is equipped with a 100-MHz PowerPC. Not to be outdone, Radius is also readying a clone that uses a 120-MHz PowerPC.

Power Computing. The extra speed offered by the 120-MHz 601 in the Power 120 comes at a price premium of \$300 compared to the Power 100. For example, a Power 120 with 16 MB of RAM, an 850-MB hard drive, and a 2-MB VRAM card (but no CD-ROM drive) will run \$2,819. A comparably configured Power 100 can be had for \$2,519.

With the new processor comes a new

case: a minitower. Power now offers both the Power 100 and the Power 120 in minitower models in addition to Power's traditional desktop form factor. The advantage of the minitower design is an additional front-accessible drive bay suitable for removable-media drives. The extra room adds about \$100 to the price of a similarly configured desktop model.

Still missing from the Power Computing price list are PCI-based models. The Power 120, like the Power 100, is a NuBus-based system. As we reported earlier (New on the Menu, August '95, page 27), Power will market systems containing PCI as well as NuBus slots — the only company to do so — but pricing and availability information on these forthcoming models wasn't available at press time. Our sources indicate, though,



**Power's tower** makes possible greater drive expansion than the company's desktop model.

that they're just around the corner.

Radius. Speaking of rumors, sources close to Radius claim that that clone vendor is nearly ready to unveil a new desktop model. Apparently, Radius also thinks 120 MHz is a good speed for a 601 processor. And, perhaps taking a cue from Power, the new Radius design reportedly will provide its I/O functions (serial ports, Ethernet, and the like) on a daughtercard rather than on the motherboard. / Henry Bortman

### **Netscape Goes Live with Navigator 2.0**

NETSCAPE NAVIGATOR HAS snared an estimated 70 percent of the Web-client market in the past year, but Netscape Communications isn't resting on its laurels. Netscape Navigator 2.0 (\$49, free to users in education) adds a host of new features certain to please Web surfers. **Live Objects.** Navigator 2.0's most exciting

feature is its support for Live Objects — the playing or displaying of multimedia items directly within Navigator. As we've already reported, Navigator 2.0 will be able to display Adobe Acrobat documents (New on the Menu, July '95, page 24), Macromedia Director files, and applications written in Sun Microsystems'

site. In addition to incorporating all the page-editing functionality of PageMill, SiteMill lets you view which files a given page links to and which pages link to that page and highlights incorrect links in red. And if you move or rename a file or discover that one of your external links has changed, SiteMill will automatically update every link in your site so it points to the correct URL.

Netscape plans to offer a similar tool, called Site Manager, that will be available only as a part of its LiveWire server package (\$500) for Windows and UNIX, ceding the Mac siteadministration game to Adobe — at least for the time being. Adobe, 415-842-6810. Netscape, 415-528-2555; info@netscape.com. / Jason Snell



**PageMill lets you** edit Web pages as they appear, with no arcane HTML codes.

Java language (New on the Menu, September '95, page 31). Just about any other media type imaginable can be supported from within Netscape via a plug-in; plug-ins for QuickTime and QuickTime VR, Novell's Envoy, Progressive Networks' RealAudio, SGML, VRML, and many others are expected to be available when Navigator 2.0 ships in early December.

Mail Reader. Navigator 1.0 worked as a Usenet newsclient, but version 2.0 goes it one better by working as a POP/SMTP e-mail client too. Although its initial feature set doesn't measure up to Qualcomm's Eudora or Claris Emailer, it does help Navigator seem like the ClarisWorks of the Internet.

Frame-Up. Other new features include Frames, which lets Navigator display multiple documents — whether they're HTML, PDF, or some other format — in one window; SmartMarks, bookmarks that alert you when the Web site they point to has been updated; hierarchic, threaded news reading; and improved security options, including support for digital signatures, which may eliminate the need for Web users to enter passwords to authenticate their identities. 415-528-2555. / JS

# Color Lasers Gear Up

### Printers from newcomer Lexmark, veteran QMS.

THE FIRST. FAST FLURRY of color laser printers has passed, and now a second wave is gathering momentum. A player new to this market, Lexmark, introduces the Optra C. and color-laser veteran QMS fills out the midrange of its product line, with the magicolor cx.

**Lexmark Optra C.** Based on the same Canon engine as the Apple ColorLaserWriter 12/ 600PS — which means the same bulky



dimensions as that printer — the Optra C prints color pages at 600 x 600 dpi, with settings for three types of output on plain paper: continuous tone, for photographic images; stochastic, for smooth color blends; and ColorGrade, Lexmark's halftone technique. The special Contone Gloss setting enhances output on coated stock. The printer also supports color matching for Pantone inks and color-management software such as Apple's ColorSync 2.0 and Agfa's FotoTune.

But despite its graphics capabilities, the \$7,500 Optra C is designed to be a fast, network-ready printer. It's rated to print color pages at 3 ppm and monochrome pages at 12 ppm. It comes with LocalTalk, parallel, and serial connections (Ethernet and token ring are options) as well as Lexmark's MarkVision network-management software. The PostScript Level 2 printer ships with 8 MB of RAM, upgradable to 64 MB. An internal hard drive and flashmemory SIMMs are optional.

Lexmark has also introduced four PostScript monochrome laser printers. The Optra R+ (\$1,749), Optra Rt+ (\$1,999), Optra Lx+ (\$2,699), and Optra Lxi+ (\$3,549) all offer up to 16 ppm and up to 1,200 x 1,200 dpi. The models are distinguished by paper capacity, processor speeds, and networking options. 800-891-0331 or 606-232-3000.

QMS magicolor cx. Oriented to the graphicarts market, the magicolor cx offers 600-x-600-dpi color printing, enhanced by QMS' ColorSmooth technology, which modulates dot placement for smooth color transitions. The printer's QuickDraw GX driver provides access to QMS' new Qcolor software, which automatically optimizes output for text or different types of images. The Qcolor technology also supports the ICC standard, used in Apple's ColorSync technology. Print

speeds are rated at 12 ppm in monochrome mode and 3 to 6 ppm in color mode, depending on ink coverage

Priced at \$7,999 — about \$3,000 more than the rock-bottom magicolor LX — the magicolor cx ships with 32 MB of RAM (upgradable to 64 MB), an internal hard drive, a 40-MHz RISC controller, and an Ethernet or token-ring interface. QMS' CrownCopy attachment (\$1,499) allows the printer to function as a color copier. 800-523-2696 or 334-633-4300. / Pamela Pfiffner

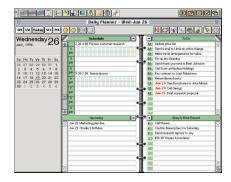
### **ORGANIZERS** /

### By-the-Book PIMs

1994 WAS THE YEAR of the PIM, but 1995 has been comparatively quiet on the personalinformation-manager front. However, breaking the silence are two new PIMs, one based on a tried-and-true paper organizer, the other created just for the digital world.

Day-Timer Organizer. Based on the popular Day-Timer organizers, this PIM tries to retain the look and feel of its paper predecessors. Previously available only for Windows, Day-Timer Organizer 2.0 (\$60) offers cross-platform compatibility plus network communication on AppleTalk or Novell networks. It offers extensive drag-and-drop support and can print to paper formats used by Day-Timer paper organizers (as well as competing products). And Day-Timer Organizer organizes money as well as time — its Expense Tracker is meant to reduce the time you spend filling out expense reports. Day-Timer Technologies, 415-572-6260.

Consultant. This new PIM sports a sleek design and is smart enough to understand English commands — typing "Meet Bob Jones tomorrow from 10 to 11" will automatically be translated into an appointment entry, with contact information for Bob Jones attached. Consultant (\$99) also offers Gantt charts for use in managing projects, and an optional hardware add-on uses Caller ID to automatically bring up information about an incoming call. Chronos. 801-375-4602. / Jason Snell



### **MACUSER/ZMAC UTILITY OF THE MONTH**

### **Quick Lab Retriever**

MONTHLY ROUNDUPS of the latest monochrome printers, hard drives, and color monitors — called Quick Labs — have been appearing in *MacUser* since the July '95 issue. No sooner are these products released than MacUser Labs tests and evaluates them to keep you upto-date on the newest hardware. But keeping up with the dozens of Quick Labs reviews each and every month is itself a challenge. The solution is this month's ZMac Utility, Quick Lab Retriever, a FileMaker Pro database containing the complete lineup of past and present Quick Labs reviews. Instead of pawing through a stack of *MacUser* back issues, just fire up Quick Lab Retriever.

Quick Lab Retriever will be updated with new reviews every month. Updates will also be available as compact, convenient text files you can download and import into your copy of the database. And if you don't have FileMaker Pro 2.0 or later, worry not; a special run-time version of Quick Lab Retriever will be available, bundled with Claris' FileMaker Pro User software.

Quick Lab Retriever will be available on October 30 from ZD Net/Mac, on CompuServe (GO ZMC:MACUTIL) and eWorld (shortcut:MacUser). / Scott Love

**INPUT DEVICE /** 

# Visioneer Goes Gray

### PaperPort Vx scans grayscale, business cards.

PAPER CLUTTER persists as a problem in the lives of most office workers. Visioneer hopes to make organizing your documents faster and easier with the PaperPort Vx, an update to the popular original that now offers enhanced 8-bit gray-scale scanning, new software for business-card scanning and copying, and a host of minor enhancements.



The PaperPort Vx is slimmer than its predecessor. Capturing images at 400 dpi, the scanner is both faster and sharper than the previous model. Also, the gray-scale capability enables the software to improve the contrast of a captured document. This means better readability on-screen and in documents destined for fax machines.

Visioneer has included extra options in version 3.5 of the PaperPort software. In addition to a faster OCR engine, it has added Corex's CardScan SE, for capturing

business-card information, and Picture-Work's Copier application, for automating the copying of scanned documents. The bundled document-management software sports new tools for sharpening lines to improve readability and a manual straightening tool to help you set your digital documents straight.

Current users can upgrade to version 3.5 of the PaperPort Vx software (now PowerPC-native) for \$70. The PaperPort Vx has an estimated street price of \$369. 415-812-6400. / Sean J. Safreed

### Speed Doubler Lives Up to Its Name

DELAYED AND OVERPROMISED, Speed Doubler seemed destined not to live up to the claims its developer, Connectix, has made. Our skepticism is turning toward fanaticism, because our preliminary tests reveal that Speed Doubler really boosts the speed of all Power Macs.

For the uninitiated, Speed Doubler is a set of extensions that speeds up Finder operations and replaces the 680x0 emulator and the disk-caching software. Speed Doubler translates the 680x0 code found in some applications and in current system software with an emulator that's even faster than the improved emulator that shipped with the new PCI-based Power Macs. Speed Doubler's disk cache is smarter than Apple's too, thus speeding up disk operations.

We ran several tests in Word 5.1a — our favorite non-PowerPC-native application — on a Power Mac 7500/100 to find out what Speed Doubler could do. Scrolling through a 50-page document was 38 percent faster with Speed Doubler installed, not much of a gain. However, opening a MacWrite document showed a 150-percent improvement and finding and replacing a text item showed a 120-percent improvement. / SJS



PRODUCTS TESTED	SCROLL 50 PAGES (	OF TEXT	CONVERT MACWI DOCUMENT TO W		FIND AND REPLA	ICE TEXT
Power Mac 7500/100 with SpeedDoubler Power Mac 7500/100	29 40		6 15		5	
	TIME IN SECONDS	SLOWER	TIME IN SECONDS	SLOWER	TIME IN SECONDS	SLOWER

### **VIDEO CARDS /**

### **New PCI Cards On Tap**

LIMITED QUANTITIES and limited options have plagued users wanting to upgrade to faster PCI display cards. Now, PC-display-card maker Matrox offers the MGA Millennium with QuickDraw 3D acceleration and Number Nine Visual Technology brings the 128-bit Imagine128 display card to PCI-based Power Macs.

MGA Millennium. With a name like that of a ship from a sci-fi flick, this new video card from Matrox offers both QuickDraw and QuickDraw 3D acceleration as well as support for high resolutions. The \$589 card comes with 4 MB of a new type of video RAM called WindowRAM (WRAM). Matrox claims that WRAM is faster and cheaper than the VRAM used on most display cards.

For working with 2-D graphics, the MGA Millennium supports 16-bit color at resolutions of up to 1,600 x 1,200 pixels or 24-bit color at resolutions of up to 1,152 x 870 pixels. QuickDraw 3D users will have to settle for lower resolutions if they want 24-bit color, however. QuickDraw 3D rendering requires twice the memory to smooth the animation of 3-D objects. In this mode, the card supports 24-bit color only at a resolution of 640 x 480 pixels. But with a \$499 4-MB memory upgrade installed, the Millennium can support 24-bit color at resolutions of up to 1,024 x 768 pixels. For QuickDraw 3D users willing to settle for 16bit color, the card can display resolutions of up to 1,280 x 1,024 pixels and still accelerate QuickDraw 3D rendering. 514-685-2630.

Imagine 128 for Power Mac. Highly praised by the PC press, the Imagine 128 is a 128-bit PCI-based display card with Quick-Draw acceleration and 4 or 8 MB of VRAM. The accelerator moves data in 128-bit chunks, so four 32-bit pixels move at one time from the graphics chip to VRAM, which Number Nine claims provides faster redraw, even with millions of colors.

With 4 MB of VRAM, the card supports 16-bit color on displays that have resolutions of up to 1,600 x 1,200 pixels; the 8-MB version can do 24-bit color at the same resolution. Both versions support all the Mac-standard resolutions, from 640 x 480 to 1,152 x 870 pixels, by use of on-the-fly resolutionswitching software. The bundled controlpanel software can also power down the monitor when it's not in use and calibrate the display for better color matching. 4-MB version, \$899; 8-MB version, \$1,599. 617-674-0009. / SJS

**INPUT DEVICES /** 

# **Mouse Traps**

IF YOU HATE MEECES to pieces, it's time to try the latest in Mac input devices — the trackpad, a smooth, flat surface you drag your finger across to move your cursor. And if that sounds too kinky, Kensington's latest trackball may fill the bill.

Trackpads aren't just for PowerBook users. Alps Electric has several freestanding desktop models, but its latest integrates the trackpad into a keyboard that takes up little more space on your desk than any other keyboard does. The GlidePoint Keyboard (\$160) also has a built-in wrist rest and a Delete key near the space bar so you don't have to reach so far to erase your mistakes.



The trackpadonly model, the Desktop Glide-Point (\$100), now

comes with an adjustable stand so you can change the angle of the pad to suit you. Like the keyboard model, this trackpad comes with three programmable buttons. For desktop-computer as well as PowerBook users, Alps additionally makes a combination keypad/trackpad, the GlidePoint Keypad (\$150). 408-432-6000.

Kensington, long a leader in alternative mice, unveils the Turbo Mouse 5.0 (about \$110), a trackball that sports four (up from two) programmable buttons. The Turbo Mouse's new ergonomic design works for both right- and left-handed users and includes easy-to-click buttons. New software lets you control the trackball's on-screen acceleration and movement. And in case you're still stuck on mice, Kensington recently introduced an affordable two-button mouse, the Kensington Mouse (\$60). 800-535-4242 or 415-572-2700. / Nancy Peterson




### CD-ROMS /

### **Up Your Science Savvy**

IF YOU SAT SLACK-JAWED through your science classes, there's no need to do a 24-hour Nova marathon to get up to speed — just cram with the following CD-ROMs:

Life's Greatest Mysteries. Want to know the origin of your headache? Wonder why you dreamed about multicolored reptiles last night? Answers to these and more than 50 other questions about the mind and body are found in A.D.A.M. Software's newest CD-ROM. Hosted by A.D.A.M.'s newest animated character, Bob Winkle, you'll explore the four different sections of the disk the Mind, the Body, Illness, and Curiosities — to find out why our stomachs growl, how we catch colds, and why we have two eyes. Beats old wives' tales by a mile. \$40. 800-955-9920 or 619-693-1200.

The Eyewitness Encyclopedia of Nature. Want to commune with nature without leaving the house? It's easy with DK Multimedia's new CD-ROM, Eyewitness



Encyclopedia of Nature. Using its unique interface, you can open "drawers" and learn all about more than 250 plants and animals or find their habitat on an interactive globe. Traverse the North American desert to see what species are indigenous to the area, or jump to the animal of your choice to get a closer look. \$80. 212-213-4800.

Earthscapes in Time: The See-Through Atlas. The latest CD-ROM in Now What? Software's popular Small Blue Planet series, Earthscapes in Time takes the interactive atlas one step further. Using images from NASA, the CIA, and Landsat, you can view both the natural and human-induced global transformations that have occurred over the last 30 years. Observe images of Mt. St. Helen's volcanic eruption and read about its impact on global weather, or view the effect of increased irrigation on the quickly shrinking Aral Sea. \$50. 800-322-1954 or 415-885-1689. / Kristin Balleisen

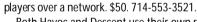
### **New Games Go High-Tech**

WHIZ-BANG TECHNOLOGIES such as QuickDraw 3D and QuickTime VR are great, but when will you be able to use them in applications that matter? Where are the games? They'll be available just in time to make your holiday wish

Havoc, from Reality Bytes, is one of the first games that can use a QuickDraw 3D accelerator card. The game lets you control a BattleCycle, HoverCraft, or HyperTank while trekking through futuristic worlds. Network play is available through LocalTalk, modem, or TCP/IP. \$69. 617-621-2500.

**Descent**, a popular PC game that's finally

coming to the Mac, also uses QuickDraw 3D. In this game, you must fly through an alien base and rescue a bunch of hostages. Descent, distributed by MacPlay, supports up to eight




Both Havoc and Descent use their own rendering engine if you don't have QuickDraw 3D.

The first action-adventure game that uses QuickTime VR comes from Morpheus Interactive. Secrets of the Luxor Pyramid is an adventure game that was created in conjunction with the Luxor Hotel in Las Vegas. \$60. 801-652-5300.

But the most ambitious project is Anark's Galapagos; you control Mendel, a synthetic organism that uses an algorithm that enables it to learn what you teach it. As you journey through Galapagos, Mendel develops an "intel-

> liaence." since there is no right or wrong way to teach it, two players can have Mendels with differbehavior ent patterns. \$60. 303-545-2592. / Roman Loyola



### **NEW & NOTABLE**

### HARDWARE /

▼ Sony PC Cam. Sporting a pipe-cleaner-style neck, Sony's PC Cam is a full-color NTSC camera

that requires a Mac with AV capabilities (it also works with a TV or a VCR). Expected to be especially useful for businesses doing

videoconferencing, the PC Cam offers a manual focus and a manual iris. \$499. 800-352-7669

NEC MultiSpin 4Xc. This quad-speed CD-ROM drive is based on the Eddy Awardwinning Nakamichi CD changer technology. You can load as many as seven CD-ROMs at once into the MultiSpin 4Xc and mount them all —

the drive automatically shuffles the discs as your Mac accesses them. \$349. 708-860-9500. MicroNet Advantage 1.3GB Optical Drive. Rotating at a fast 3,600 rpm, this 5.25-inch optical drive's mechanism can read and write 650-MB and 1.3-GB optical cartridges. The drive comes standard with a 4-MB cache, \$2,155; additional 1.3-GB cartridges, \$108.714-453-6000.

Mega Drive Systems Enterprise E-8 and E-2. Targeted at digital-video and prepress professionals, these two removable-storage systems support Fast and Wide SCSI-2 drives. The Enterprise E-8 (\$1,999) is an eight-slot storage hub; the Enterprise E-2 (\$449) is a two-slot storage hub. 310-247-0006.

Consumer Technology Northwest TView. This computer-to-TV video adapter is compatible with Macs and PCs, automatically sensing which platform it's connected to. \$449. 800-356-3983 or 503-643-1662.

#### **SOFTWARE /**

MailKeeper. ► Serving as an intelligent text database, MailKeeper automatically categorizes and stores e-mail and other important text. Text can be stored in MailKeeper via drag-anddrop or a key combination. \$40. Nisus Software. 619-481-1477.

StatView 4.5. The latest

version of this data-analysis program adds 20 new analysis and graphing templates, survival analysis, quality control, the ability to import and export Microsoft Excel documents, and a complete set of Apple Guide-based help. \$595; upgrade from previous versions, \$149. 510-540-1949.

Mac Manager. Formerly called Menu Master Mac, this security utility controls access to Macs by making users log in and by restricting them to certain areas of Mac Manager's Finder-like interface. Mac Manager can control the amount of time a user can stay logged in, track the number of pages a user prints, and watch what CD-ROMs and floppies are inserted. Price varies, depending on number of users. Electronic Learning Systems. 800-443-7971 or 904-375-0558.

First Person: Mumia Abu-Jamal. This CD-ROM focuses on Mumia Abu-Jamal, the controversial death-row inmate. It includes the text of his book Live from Death Row, essays, and 50 of his radio commentaries. \$30. 212-431-5199.

Captivate 4.5. Tanned, rested, and ready for action is the latest version of the venerable screen-capture utility Capture. The newly named Captivate 4.5 includes the usual assortment of screen-capture abilities, a viewer capable of displaying images in a variety of file formats, and an image-cataloging utility that lets you organize and preview your screen captures. \$90. Mainstay. 805-484-9400.

StuffIt InstallerMaker 3.0. This utility that lets developers create one-click software installers adds a slew of new features. Now installers can move files from place to place, envelop dozens of different packages within a single file, update files all by themselves, and even perform deinstalls. Prices vary. Aladdin Systems. 408-761-6200; info@aladdin.com.

Monopoly CD-ROM. Just in time for Monopoly's 60th anniversary comes Parker Brothers' Monopoly CD-ROM, which lets you become a virtual dog, shoe, car, or other token as you bounce along a virtual Monopoly board, complete with 3-D rendered scenes ranging from the run-down squalor of Baltic Ave. to the opulence of Park Place. \$40. 800-874-4607 or 714-

List All

Created: Thu Aug 31 13:21:46 1995

The only workaround they Recategorize Hide Info

Press #. or esc to Cancel

833-8710.

Dust. Whoa, pardner — Cyberflix, the maker of sci-fi CD-ROMs Jump Raven and Lunicus, is going back in time with this Wild West adventure, set in 1882. As a man on the run, you enter

the dying town of Diamondback and interact with 40 unique characters. \$50. 800-483-8632 or 615-546-1157.

A Zillion Kajillion Clichés. We'll be a monkey's uncle: This program, from the makers of A Zillion Kajillion Rhymes, might be a sure-fire hit for those troubled souls needing just the right cliché, if you get our drift. \$40. Eccentric Software. 206-628-2687.

### **MACINTOSH PRICE INDEX**

THE UNITED COMPUTER EXCHANGE index reflects average sales prices of new and used Macs as of September 7, 1995. Prices (except those for compact models, Performas, and LCs) do not include a monitor or a keyboard. The United Computer Exchange is a national clearinghouse of used microcomputer equipment.

Mac Model	New	Used
SE/30 (5/40)	•	\$450
Classic II (4/40)	•	\$375
Color Classic (4/80)	•	\$650
LC III (4/80)	•	\$375
Performa 475 (4/160)	•	\$800
Performa 550 CD (5/160)	•	\$700
Performa 575 CD (5/250)	•	\$975
Ilsi (5/40)	•	\$300
Ilci (5/80)	•	\$475
IIfx (8/160)		\$575
Quadra 605 (4/80)	•	\$500
Quadra 610 (8/160)	•	\$600
Quadra 630 (4/250)	•	\$750
Quadra 650 (8/230)	•	\$1,100
Quadra 660av CD (8/230)	•	\$950
Quadra 700 (8/230)	•	\$875
Quadra 800 (8/230)	•	\$1,400
Quadra 840av CD (8/230)	•	\$1,750
Quadra 900 (8/230)	•	\$1,300
Quadra 950 (8/230)	•	\$1,650
Power Mac 6100/60 (8/250)	•	\$1,000
Power Mac 6100/66 CD (8/350)	\$1,499	\$1,250
Power Mac 7100/66 (8/250)	•	\$1,350
Power Mac 7100/80 CD (8/700)	•	\$1,700
Power Mac 8100/80 (8/250)	•	\$1,800
Power Mac		
8100/100 CD (16/1GB)	•	\$2,250
Power Mac		
8100/110 CD (16/2GB)	\$3,799	\$3,000
PowerBook 145B (4/80)	•	\$700
PowerBook 150 (4/120)	\$999	\$700
PowerBook 165 (4/80)	•	\$900
PowerBook 165c (4/80)	•	\$1,100
PowerBook 170 (4/40)	•	\$875
PowerBook 180 (4/80)	•	\$1,300
PowerBook 180c (4/80)	•	\$1,500
PowerBook 520 (4/160)	\$1,399	\$1,200
PowerBook 520c (4/160)	\$1,899	\$1,500
PowerBook 540 (4/240)	•	\$1,550
PowerBook 540c (4/320)	\$2,699	
<b>Duo 250</b> (4/200)	•	\$1,075
<b>Duo 270c</b> (4/240)	•	\$1,700
<b>Duo 280</b> (12/240)	•	\$1,600
<b>Duo 280c</b> (4/320)	\$3,379	\$1,850
• = discontinued model		

For more pricing information on these and other models, call 800-755-3033 or 770-955-0569, or visit http://www.uce.com. And find it on ZD Net/Mac, in Library 1 (Special Reports) of the MacUser Forum (GO ZMC:MACUSER). On eWorld, go to shortcut MACUSER, in MacUser Software Library: MacUser Special Files.

# REVIEWS & Quick Clicks



# Apple Power Mac 7200/90 and 8500/120 Apple's new PCI Power Macs stand and deliver.

HEARD THE HYPE and seen the specs of Apple's second-generation Power Macs? By now you probably have. But what's it like getting down to work with the new machines day to day? How fast are they *really?* What can you do to get the most out of them? And if you're considering trading in an older Mac or a PC for one of the new machines, which model should you choose?

To help you answer these questions and more, we spent several weeks working intensively with production units of two of the new PCI models — the Power Mac 7200/90 and the Power Mac 8500/120. We found

that, by and large, the new machines lived up quite well to our expectations. However, there are several issues that potential buyers should be aware of, particularly those who are considering the purchase of a Power Mac 7200.

Apple Power Mac 7200/90	)
To be honest, we found Apple's en	t

To be honest, we found Apple's entry-level PCI Power Mac to be a bit underwhelming — at first. Sure, it has some great features. You get a quad-speed CD-ROM drive and dual Ethernet ports, including a 10BASE-T connector that requires no extra-cost transceiver. And the system is far more expandable than previous low-cost Macs — it comes with an empty drive bay, three slots for PCI expansion cards, and four DIMM (dual in-line memory module) slots that can accommodate as much as 256 MB of RAM. And don't forget the machine's

hassle-free enclosure, which allows you to plug hardware and memory into the slots in — quite literally — less than a minute.

That's a gigantic improvement over last year's entry-level Power Mac, the single-slot 6100 model, *especially* when you consider that the 7200 costs only slightly more than its predecessor. With 8 MB of RAM, a 500-MB hard drive, and a quad-speed CD-ROM drive, the 7200/90 sells for about \$1,900. Of course, you'll need additional RAM if you intend to run anything more substantial than, say, Claris-Works. But even when you figure in an additional \$350 to \$400 for more RAM, the price is still attractive.

What first gave us pause about the 7200/90, however, was its speed. Even though its PowerPC 601 processor has a 90-MHz clock chip and the machine ships with a new version of the Mac OS (System 7.5.2) that's supposed to contain more native PowerPC code than previous releases, the 7200/90 simply isn't as fast out of the box in benchmark tests or real-life usage as a two-year-old 80-MHz Power Mac 8100.

Fortunately, the problem is easy to fix if you're able and willing to spend a few hundred dollars more. For about \$250, you can add a 256K cache DIMM, which boosts the 7200's processor and display speed by 30 percent or more. It then equals and *surpasses* the speed of the 8100/80.

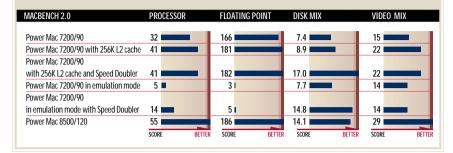
For about \$55, you can get an additional speed boost by loading Connectix's Speed Doubler software, which accelerates applications and Mac OS routines that aren't PowerPC-native. In our speed tests, Speed Doubler slashed the amount of time reguired to sort a 12.596-record FileMaker Pro database from more than a minute to 38 seconds. We also added another megabyte of video RAM, at a cost of about \$100, to the 1 MB that comes with the 7200. Not only does the additional VRAM get you more colors at higher resolutions but it also produces a noticeable speedup for some graphics functions, including scrolling in many applications.

Altogether, these enhancements — including the cost of the 8 MB of RAM — add about \$750 to the price of the system. But what you get for your investment is a genuine speedster. And the 7200's three PCI slots provide still more flexibility. The first third-party cards announced for the new PCI bus



### SPEED-TESTING THE NEW POWER MACS

A stock Power Mac 7200/90 comes with several attractive features, including a guad-speed CD-ROM drive, but its speed is nothing to write home about. For tunately, you can supercharge Apple's new low-cost PCI Mac by adding a 256K L2 cache. The Power Mac 8500/120 is a screamer right out of the box — it will have special appeal to graphics and digital-video professionals.



mostly offer faster Ethernet, SCSI, or graphics, so we expect most 7200 buyers will be content with a stock machine. However, it's nice to know that if your needs change or that if one of the other new PCI cards now in the pipeline — MPEG video-playback cards or DOS/Windows coprocessor cards, for example — catches your fancy, you can easily slap in a card.

All in all, the scalability, expandability, and attractive base price of the 7200/90 make it a great system for corporate or small-business users who want to run basic office applications or even some graphics and publishing programs.

Home and education buyers will also find that the 7200 offers plenty of bang for the buck, including 16-bit audio, an unusually strong built-in speaker, and a first-rate CD-ROM drive. Novices, though, will generally be better off with a Performa, which comes complete with a monitor, a keyboard, and a slew of software. Digital-video pros should know that the 7200 has no built-in video-in or -out capabilities. Although PCI cards will someday fill this void, for now, videocapable Macs — such as the Performa 5200 or 6200 or the Power Mac 7500 or 8500 make more sense.

### Apple Power Mac 8500/120

Out of the box, the Power Mac 8500/120 is clearly the Mac of choice for graphics professionals and anyone else who wants and can afford maximum speed but who doesn't need the extra slots, bulk, and expense of the Power Mac 9500. And it's a great choice for almost anyone doing serious work with digital video.

With a 120-MHz PowerPC 604 processor and an internal SCSI bus that can handle as much as 10 MB of data per second, this system flies. You feel its snappiness even when you're doing mundane chores — opening and closing windows, compressing files, and searching with Find File. The 8500 really shines, however, when you challenge it with demanding work, such as manipulating large images with Adobe Photoshop. In our tests using Photoshop 3.0.4 (newly optimized for the PowerPC 604), the program typically runs 50 to 200 percent faster on the 8500/120 than on an 8100/110.

On the digital-video front, the 8500 with its enhanced display, capture, and output capabilities — leaves last year's AV models in the dust. Although the machine isn't quite capable of producing broadcastquality video — capture rates to a Conner CFP1080S drive from our 24/1GB/CD test model fell well short of 30 frames per second — video quality is more than adequate for corporate training tapes or for Quick-Time clips destined for CD-ROM.

Obviously, all this horsepower comes at a

price: The 8500 starts at about \$4,000 for a 16/1GB/CD configuration. Fortunately, this machine comes with a 256K cache. Like the 7200, the system also has the three PCI slots and dual Ethernet connectors, but you get twice as many RAM DIMM slots — eight altogether, for a maximum of 512 MB of RAM.

However, expansion is infinitely more difficult with the 8500 than with the 7200. Instead of using an easy-open case like the 7200's, Apple chose to package its beefier model in the company's standard minitower enclosure, which is notoriously difficult to work with. Just to add RAM, for example, you have to unplug every last cable and card in the system, right down to the processor daughterboard.

One other caveat that applies to both the 7200 and the 8500: If you're moving to one of these machines from a 680x0-based Mac, you may have to upgrade much of your software to ensure compatibility and to take advantage of the PowerPC chip. Even if you're already using a Power Mac, be prepared for some compatibility problems with the new class of machines. Several popular programs, including Now Utilities and most of Symantec's utilities, need updates to work with System 7.5.2. And most seriously, early users of all the new Power Macs have experienced frustration trying to dial into the Internet under Apple's new Open Transport networking scheme.

### The Bottom Line

Apple deserves kudos for the Power Mac 7200/90 and 8500/120 PCI systems. But buyers of the bargain-priced 7200 will want to consider investing an additional \$750 in the machine — the speed gains they'll achieve will be well worth the extra money. / Henry Norr

### Apple Power Mac 7200/90

Price: \$1,900 (estimated street).

Pros: Aggressive price. Excellent case design. Built-in 10BASE-T connector. Quad-speed CD-ROM drive. Three PCI slots. Modest extra investment provides significant speed boost.

Cons: Disappointing speed with base model, due to lack of cache. No built-in digital-video support.

Company: Apple Computer, Cupertino, CA; 800-538-9696 or 408-996-1010.

Reader Service: Circle #401.

### Apple Power Mac 8500/120

Price: \$4,000 for 16/1GB/CD model (estimated street).

Pros: Blazing speed. RAM expandable to 512 MB. Three PCI slots. Fast-SCSI support. Built-in high-quality digital video. Upgradable processor.

Cons: Case design makes RAM expansion

Reader Service: Circle #402.

### Adobe PageMaker 6.0 / Powerful features aside, venerable page-layout program strained in move from Aldus to Adobe.

THE SCUTTLEBUTT on PageMaker 6.0 is that it's no QuarkXPress killer. True, the first upgrade released under the Adobe label isn't exactly flashy, but version 6.0 does boast several key features that address color publishing and printing and that improve on the program's layout flexibility. However, we were surprised to find that several features were poorly executed, giving PageMaker 6.0 the feel of a product still in the midst of a transition from one company to another.

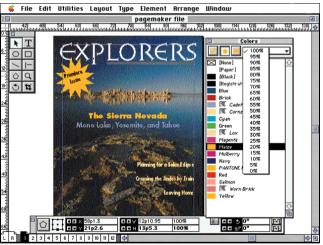
### The New Order

Anyone who appreciates PageMaker's freeform approach to layout will relish the new Arrange menu's features. New commands let you navigate stacked objects one layer at

a time, and you can lock pivotal objects on the page. Version 6.0 also includes two features — the Align Objects command and the Group command — previously available separately as plug-ins. The Align Objects command gives you control over the uniform placement and distribution of multiple objects; the Group command provides an easier way to group multiple objects into one element than its plug-in predecessor did.

As much as we liked PageMaker's new object-grouping command, it performed somewhat inconsistently. For example, we confused the program by applying a text wrap to four objects grouped as one and then ungrouping the objects — the text boundary remained with one of the objects.

### PageMaker 6.0's Colors palette now includes a pull-down menu for quickly applying tints of existing colors. And you can use the new polygon tool to create star bursts, such as the one shown here on this Explorers cover.



### pagemaker file LIS OF THE SPRING THE THE SPRING THE THE WATER EDGE AT DUSK, I WAS CAMEN'S OR CAMA, THE TAILOUTHE LAME AND THE LAME OF 14 BRACE YOURS Left master page: Right master page Feature Well 10-11 Page range: O ALL Cancel DD 50

### Powerful and flexible, PageMaker 6.0's implementation of multiple master pages lets you assign masters to left- and right-facing pages

independently.

PageMaker 6.0 also gives you more control over imported images. You can mask imported TIFF files, using the rectangle, the ellipse, or the new polygon tool. The revamped Keyline plug-in automatically adds borders to images — a great time-saver. And finally, you can specify text and graphic objects as nonprinting.

The ability to apply Photoshop filters to images within PageMaker 6.0 is an interesting idea — too bad this feature doesn't work as well as it should. Adobe ships 12 of its Gallery Effects (GE) filters with the program, but the filters are memory hogs that crashed our Power Mac 7100/80 equipped with 32 MB of RAM. And support for thirdparty filters is spotty at best — for example, Kai's Power Tools 2.1 works fine, but KPT Convolver doesn't. Also, you can apply native Photoshop 3.0.4 (only!) effects to images, but truly useful filters such as Sharpen and Unsharp Mask, which are now built into Photoshop, aren't available to PageMaker. The Acquire, Import, and Export filters aren't supported either, so you have to use TWAIN — an inelegant solution at best to scan images directly into your layout.

### Yes, Master

One very welcome addition to version 6.0 is support for multiple master pages, so you can define unlimited master designs for the pages within a single publication. Using a palette, you create and edit master pages and then apply them either to publication spreads or to right- and left-facing pages independently. Icons indicate which master applies to which page. When the palette is closed, PageMaker's traditional masterpage icon provides a pop-up menu that tells you which page is in use. You can also design a regular page and then elect to save it as a master page — a boon for design-as-you-

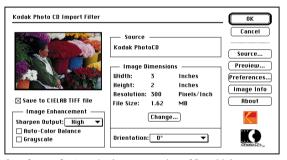
PageMaker's color handling has been improved in version 6.0. The Colors palette now includes a pull-down tint menu that lets you quickly apply percentages of defined colors to lines and fills. The color None has been added, so you can create transparent lines and fills, and you can now define colors based on new color libraries, such as the Pantone Hexachrome sixprocess-color standard. Best of all, with the click of a button, you can eliminate unused colors from a document's palette. Not only

does this cut down on clutter but it also helps prevent the inadvertent generation of unnecessary spot-color plates when printing. Finally, the much lauded TrapMaker plug-in is now built into the program.

#### **Kodak Connection**

For publishing pros, PageMaker's whizziest new features are support for Eastman Kodak's Precision Color Management System (CMS) and Photo CD image format. Precision CMS ensures that color information stays consistent throughout the publishing process, from input device to display to composite printer to proofing device to final output. You select the proper device profiles, and CMS takes over from there. PageMaker 6.0 ships with Kodak profiles for a variety of input, output, and display devices. Support for Apple's ColorSync 2.0 and ICC-compliant profiles is expected by the end of the year.

To take full advantage of Precision CMS, you should define colors and import images by using the appropriate CMS settings. Additionally, for those who plan to create color separations, PageMaker can preseparate



A welcome feature in the new version of PageMaker is the ability to import, scale, sharpen, and color-manage images in Kodak Photo CD format. However, previews and a mechanism for feedback on images are sorely missed.

bitmapped images. During this process, the program creates a new CMYK file from the original bitmapped image. The new file is targeted to the separation device you've specified in the CMS setup process. The advantages of preseparating are twofold: It saves you processing time, because the color-space conversion is accomplished before printing, and it simulates final output on the printer you're using for design composites. This is a powerful addition, but it begs for batch-processing capabilities.

Precision CMS really shines when employed in conjunction with PageMaker's Photo CD support. You can now open, rotate, scale, sharpen. color-convert. and place a Photo CD image in one fell swoop. Here is the way it works: Using the Place command, you open a Photo CD file, crop it, set its final size and resolution, choose a sharpening level, and opt for automatic color balancing and grayscale conversion. The Kodak import mechanism also automati-

cally color-manages the file via Precision CMS when you select the film type used for the original image.


Our only complaint is with the interface to PageMaker's Photo CD features. For starters, there's no image preview when you select a Photo CD file. Given Kodak's absurd Photo CD filenaming convention (for example, IMG0001.PCD;1 doesn't really tell

> you a whole lot about the image), it seems pretty obvious that users desperately need a way to view the files on a Photo CD without opening them first. And while we're on the subject, we'd also like PageMaker to provide a preview of the images that we're importing.

### **Online Publishing**

These days, no major upgrade to a page-layout pro-

gram would be complete without the addition of online-publishing features. However, PageMaker's HTML support serves more as a trendy checklist item than as a practical tool. You can't apply the program's HTML Author plug-in to any PageMaker document and produce files instantly formatted for the World Wide Web. But you can use Page-Maker as a from-scratch HTML authoring tool. The plug-in lets you map PageMaker style sheets to HTML styles, create hyperlinks between pages, and export an entire document or specific pages or stories from a simply designed existing PageMaker file in HTML.



Commands on PageMaker's new Arrange menu let you navigate through stacked objects one layer at a time.

More practical for online publishing is using PageMaker in conjunction with Adobe Acrobat. Version 6.0 lets you save PageMaker files in PDF format, which retains the look of the original document. But we got erratic results when we used this feature, particularly with graphics-rich files — sometimes the PDF command worked, sometimes it didn't. The three-step process is also time-consuming. We agree that it makes sense for PageMaker to work hand in glove with Acrobat, but version 6.0's unpredictable performance suggests that this feature was a hasty addition to the program.

### **The Bottom Line**

Although several of PageMaker 6.0's new features suggest that they were hasty additions by Adobe, the new release gives PageMaker loyalists quite a bit to cheer about. Page-design enhancements, flexible layout tools, and the one-two punch of Kodak's Precision CMS and Photo CD support make for one powerful publishing tool. / Pamela Pfiffner

### Adobe PageMaker 6.0

Price: \$895 (list).

Pros: Flexible object layering and grouping. Good implementation of multiple master pages. Automatic import of Photo CD files. Advanced color-management features.

Cons: Poorly executed Photoshop-filter support. Incomplete Acrobat and HTML features.

Company: Adobe Systems, Seattle, WA; 800-422-3623 or 206-622-5500.

Reader Service: Circle #403.

### Claris Emailer / Claris' electronic postman performs automatic pickup and delivery.

ALMOST EVERYONE these days has at least one electronic-mail address, and many people have several. To avoid the time and tedium of signing onto multiple online services daily, you can use Claris Emailer. Emailer automatically picks up and delivers all your electronic mail directly to your desktop, whether you're using CompuServe, America Online, eWorld, Radiomail, the files to colleagues on America Online and decode binary files received from Compu-Serve. Emailer supports the Multipurpose Internet Mail Enclosures (MIME) protocol, used to transmit files over the Internet, so you can send a file from any online service to another.

Emailer's interface has tabs labeled In Box, Out Box, Filing Cabinet, and Address

> Book. The address book lets you catalog several email addresses for each of your contacts. Comprehensive support for dragand-drop means that you can drag an address from the address book and drop it into the address field of a message or drag a received message out of the in box and drop it into the filing cabinet. You can also drag text out of a word-processing document and drop it into your message and vice versa.

Qualcomm's Eudora Pro may have set the standard

for filtering Internet mail, but Emailer outshines it. Based on text in messages, Eudora Pro can file and label them; Emailer can do that as well as forward the messages and autoreply to them.

For all that's great and innovative about Emailer, there's also a lot that's frustrating. Since all the messages are stored on your hard disk, the filing cabinet gives you a way to organize your mail in a place separate from the in and out boxes. But although you can attach one of eight user-definable labels to messages in your in box, the labels disappear when you move the messages to the filing cabinet.

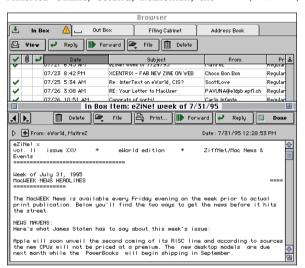
If you're reading through a long list of messages and delete one of them, Emailer will return you to the first message you read in the list, so you have to search for your still unread messages. Emailer does keep track in the in box of which messages you've read and which ones you haven't, but not if you've used a mail filter to let Emailer move some messages into the filing cabinet. You also have to open messages in the filing cabinet if you want see the date and time they were sent instead of the date and time Emailer downloaded them.

Emailer saves each message as an individual file, as America Online, Compu-Serve, and eWorld do, rather than in one large mailbox, as Eudora does. Each file has to take up at least one block on your hard disk, which means the higher-capacity your hard drive, the more space each message will take. For example, electronic text that would take up only 850K in Eudora or as ASCII text took up 1.8 MB of space on a 160-MB hard disk. This method of handling messages also slows down Emailer, because it has to scan through a hard-disk folder to find stored messages; Eudora searches quickly through an index of its files, which is cached in RAM.

Emailer doesn't support styled text. It also can't print more than one message at a time. It doesn't let you selectively download and delete mail on POP Internet mail servers, as Eudora Pro lets you do. And if you're thinking of automating Emailer to, for instance, make it work with your scriptable applications, you're out of luck, because it doesn't support AppleScript.

### **The Bottom Line**

Emailer has a lot of great features for people who use commercial online services or who would like a cheap and easy way to automate their e-mail. But although many of its features demonstrate that Eudora Pro. which doesn't work with commercial services, is far from the ultimate e-mail reader, Emailer's interface and file-system problems leave Eudora as a better choice for those who receive most of their mail over the Internet. / Jason Snell



All your e-mail will arrive in one central in box on your hard disk if you let Claris Emailer become your virtual electronic postman.

Internet, or all of the above. Emailer is truly a time-saver, but interface and engineering problems make it not as fast or as elegant as it should be.

#### Your Mail Is Served

The first time you launch Emailer, it interviews you about which online services you belong to and how often and when you want it to check your files. Emailer can check your services for mail at given intervals, at certain times of the day or week, or whenever you use its Connect Now command.

When you respond to a message you've received, Emailer avoids Internet gateways, if possible. For instance, if you receive a message on your CompuServe account from someone on eWorld, Emailer will send the reply from your eWorld address, if you have one, by default. If you prefer to send all your mail from one account, you can set it as your preference. Emailer knows the native file formats for each of the services, so you can, for instance, enclose compressed StuffIt

### Claris Emailer \*\*\*

Price: \$89 (list).

Pros: Automated access to e-mail from several services in one easy-to-configure interface. Excellent drag-and-drop support. Supports MIME as well as file-enclosure formats for commercial services.

Cons: Inconsistent interface. Slower than Eudora Pro. Inefficient method of storing e-mail. Does not support AppleScript.

Company: Claris, Santa Clara, CA; 800-544-8554 or 408-987-7000.

Reader Service: Circle #404.

### **Apple GeoPort Telecom Adapter Kit**

## Transform your Mac into a speakerphone and digital answering machine.

FOR LESS THAN \$100, the Apple GeoPort Telecom Adapter Kit can turn your Power Mac or AV Mac into a complete telecommunications center. Consisting of several useful, complementary telecommunications-software applications bundled with a single piece of hardware, this kit lets your Mac take the place of your speakerphone, digital answering machine, and fax modem.

### **Digital Conversion**

The DSP (digital signal processor) in AV Macs and the PowerPC processor in Power Macs process modem signals, sound, and speech. However, you can't simply connect your phone line to the processors' external interface, the GeoPort, on the back of your Mac. For this you need the hardware part of this kit, the GeoPort Telecom Adapter, a line adapter that converts the phone line's incoming and outgoing signals into a digital data stream the processor can handle.

The Telecom 2.0 coordinating software deciphers the signals processed by the DSP or PowerPC as fax, modem, or voice communications and routes them to the appropriate program. Without the GeoPort adapter and the Telecom program, you'd have to buy hardware to do what the software in this kit does. Apple's Express Modem and Express Fax also provide all the capabilities of a fax modem in software. The Express Fax even has built-in OCR (optical character recognition) to turn received faxes into editable text. For connecting to your favorite BBS or Internet provider, the package includes Aladdin Systems' SITcomm Special Edition, a scriptable communications program.

### MegaPhone

But by far the prize in the kit's crackerjack box of telecommunications programs is Cypress Research's MegaPhone, a software telephone and answering machine based on Cypress Research's PhonePro (see review, June '95, page 43). The bundled version of MegaPhone includes a 30-day demo of the extended version, which is well worth the extra \$49.

Unlike most computer-based speakerphones, MegaPhone operates in full-duplex mode. This means that you can speak and listen at the same time, using your Mac's speakers, as you would if you were using a regular phone line; you don't have to pause



A telephone and answering machine in software, MegaPhone is the prize component of the Apple GeoPort Telecom Adapter Kit. MegaPhone even provides a telephone book for storing contacts and phone numbers.

for a moment before and after speaking.

As a digital answering machine, Mega-Phone can play outgoing messages and record incoming messages as audio on your hard disk. You can use Call Screening, so you can decide whether or not to answer a call when it comes in, or turn on Do Not Disturb to send messages directly to your digital voice-mail without the phone's ringing. The received messages appear as a list in a window, showing you the date and time of the call, and to play a message, you click on it. As with a real answering machine, you can fast-forward or rewind the messages when they're playing, and you can call in and listen to them from an outside phone.

MegaPhone has its own telephone book, and once you've set up a list of contacts in it, you can dial a number simply by clicking on it. Otherwise, you type in the number from your keyboard. MegaPhone automatically converts alphabet letters to numbers, so you don't have to figure out which numbers correspond to, say, 800-55-JOKES. You can also set up AppleScript scripts to automatically dial numbers at appropriate times, so MegaPhone might call your broker when your stock program informs you that CocaCola stock has dropped to \$30 a share, for

instance. MegaPhone's PowerDial takes care of dialing special prefixes for access codes, area codes, and international codes as well as suffixes for calling-card and credit-card calls.

The only major qualm we had about the GeoPort Telecom Adapter Kit is that the Apple Express Modem's maximum data-transfer speed is only 14.4 kbps, when 28.8-kbps modems are already becoming common. The 14.4-kbps speed seems even odder when you consider that the DSP or

PowerPC could let you connect at high speeds over digital telephone PBXs and ISDN lines, which are off-limits to most ordinary modems. And you can't substitute an ordinary hardware modem for the Express Modem, because MegaPhone works only with the Apple Express Modem and the Global Village TelePort Gold IIv modem, a hardware 14.4-kbps voice/fax modem. But since the Express Modem is software, upgrading to a version that sup-

ports V.34 or ISDN speeds — when it becomes available — should be less expensive than paying for a hardware upgrade.

### **The Bottom Line**

You can buy voice-mail systems and fax software and patch together a telecommunications center with your Mac, but it's unlikely you'll be able to get everything the Apple GeoPort Telecom Adapter Kit delivers for its price. This bundle lets you use the DSP in your AV Mac or the PowerPC in your Power Mac to its fullest — almost — delivering an impressive, full-featured telecommunications system at an even more impressive price. / John Rizzo



### HP DeskJet 1600CM and Lexmark Color Jetprinter 4079 plus / Inkjet printers for business and graphics pros.

THE MOST-AFFORDABLE color printers for business and graphics users are inkjet printers. Two recently introduced models offer major improvements over their predecessors. Street-priced at less than \$2,000, the Hewlett-Packard DeskJet 1600CM is the quickest and most capable inkjet printer we've seen. Although HP has targeted business users, even discriminating graphics pros will be pleased with the quality of the new DeskJet's output. The more expensive Lexmark Color Jetprinter 4079 plus is aimed at users of graphics applications, but the printer's less than stellar output and inconvenient media-selection process detract from its appeal.

### **HP DeskJet 1600CM**

Ideal for small to midsized workgroups, the DeskJet 1600CM produces better-looking output at a faster pace than its predecessor, the DeskJet 1200C/PS. The new PostScript Level 2 printer clearly means business out of the box, it comes equipped with an HP JetDirect card, which lets you connect it to either an EtherTalk or a LocalTalk network, as well as with a Centronics parallel interface. The printer also comes with 4 MB of memory and an Intel RISC processor.

For mixed-platform workgroups, the DeskJet 1600CM can automatically switch between network and parallel interfaces as well as between the PCL 5C and PostScript printer languages. A simple context-sensitive one-button control panel on the front of the printer makes operation easy.

The DeskJet 1600CM prints impressively good-looking color documents at 300 x 300 dpi. There are four ink cartridges, each of which is rated for about 900 prints at 5percent coverage. Each cartridge has a gauge, so you can easily see how much ink it contains. When a cartridge runs out of ink during a print job, two things happen: The printer completes the current page and stops, and the driver software notifies you that a cartridge is out of ink. However, there's no warning that tells you when a cartridge is running low before you start to print — to stay on top of ink levels, you have to remember to lift the front cover and check the gauges.

We achieved the highest-quality color prints with special glossy paper, but the real beauty of the DeskJet 1600CM is that it produces very good-looking output on plain paper. A built-in heater dries the ink, so there's very little paper wrinkling.

The HP DeskJet 1600CM (left) is the most versatile and affordable inkjet printer you can buy for the office or design shop. The Lexmark Color Jetprinter 4079 plus prints vibrant color, but the overall quality of its output isn't on a par with the HP printer's.

HP's proprietary ColorSmart Technology lets the printer make smart decisions about color and dithering, based on each element on a page - text, graphics, and photographic images. But there's a hitch: To take advantage of ColorSmart, you must have Apple's QuickDraw GX extension installed. For black text and line art, the DeskJet 1600CM prints at a 600-x-600-dpi resolution, using HP's REt (Resolution Enhancement technology), so you get nice crisp edges and smooth curves.

The paper-handling features can meet the needs of busy workgroups. The printer comes with an adjustable 180-sheet tray for letter-, legal-, or A4-sized pages. If you need more capacity, you can opt for a \$379 500sheet tray.

### Color Jetprinter 4079 plus

Lexmark's new inkjet printer improves on the print quality and speed of its IBM-made predecessor, with a revamped Canon engine, a PostScript Level 2-compatible RIP, an AMD 29030 RISC processor, and 360x-360-dpi resolution. Considering the printer's target audience — graphics users and publishing pros — Lexmark offers an optional internal hard drive for font storage. Graphics users will also like the Color Jetprinter's ability to handle 11-x-17-inch tabloid-sized pages, but the printer doesn't support tabloid bleeds.

Installation of the printer's four ink cartridges is simple and straightforward, and Lexmark rates each cartridge for 205 pages at 5-percent coverage. For networking, the Color Jetprinter comes with Local Talk builtin — an external EtherTalk adapter is optional and costs \$499. Included with the printer is the MarkVision software utility, which handles basic tasks such as changing the printer's name and downloading fonts and PostScript files.

At print time, you can choose from five output-quality settings — we got the bestlooking results in Pause mode, but of course, printing with it takes the longest. One real drawback is that color pages are still visibly wet, and smearable, when they come out of the printer. And when we printed on plain paper, the ink was so saturated that the paper wrinkled. If you plan to print lots of documents that use generous amounts of color, we recommend that you use coated paper. It ensures that colors stay

### REVIEWS PRINTERS

vibrant and minimizes the amount of ink that seeps into the paper.

One other problem with the Color Jetprinter has to do with media handling. The printer comes with an adjustable built-in flip-down paper tray that holds 100 sheets of letter- or tabloid-sized media. We printed letter-sized documents without a hitch, but when we switched to tabloid-sized documents, using our application's Page Setup command, our documents passed through the printer and came out with letter-sized output. That's because Lexmark requires you to manually change the media size by using the printer's LCD front panel. A much more convenient approach would allow users to control the media size from their Macs.

### Battle of the Inkjets

To gauge how the Color Jetprinter and the DeskJet 1600CM compare in output quality and speed, we used a test suite that mirrors the kinds of documents typically printed by business users and graphics pros. For our speed tests, we chose settings that produced acceptable, although not superior, output from each printer. When we compared output quality from the two printers, we printed on coated media at the highestquality setting for each printer. The Lexmark printer was equipped with 12 MB of memory and the HP printer with 8.5 MB. Our test platform was a Power Mac 6100/60 with 40 MB of RAM running System 7.5.1 over LocalTalk.

In terms of output quality, the HP printer clearly has the edge over Lexmark's offering, for both graphics and text. Although the Lexmark printer's color output is vibrant, it's compromised by striping. Printing in Pause mode minimizes the effect, but it's still visible, especially in solid areas of

In our speed tests, the Lexmark printer was considerably faster than HP's at printing a QuarkXPress document comprising several TIFF images, colored text, downloadable fonts, and clip art (8 minutes for the Lexmark and 11 for the HP printer). The HP printer's drying process contributed to its slower print speed, but because the heater lets you print very successfully on plain paper, it's well worth the speed hit.

When we printed our five-page color Microsoft PowerPoint document, the HP printer finished in 10 minutes, compared to nearly 14 for the Lexmark printer. Neck and neck at printing a complex color Adobe Illustrator document, the two printers finished in about 2 minutes.

Because the HP printer is aimed at the business market, we also speed-tested it by using a ten-page text-only Microsoft Word document — a good indicator of engine speed. Although HP claims that the printer's engine speed is 8 ppm in normal mode, those results are based on printing a PCL file from a PC running under DOS. For printing on the Mac, our results showed the printer's engine speed to be closer to 4 ppm.

### **The Bottom Line**

We were impressed with the HP DeskJet 1600CM — it represents a new class of inkjet printer that offers unprecedented versatility, as well as excellent output quality, for the price. Whether you're searching for an affordable color printer for the design shop or for the office, the new DeskJet is a good buy. The Lexmark Color Jetprinter 4079 plus, on the other hand, boasts vibrant colors, but striping mars the overall quality of the printer's output. / Tony A. Bojorquez

### Hewlett-Packard DeskJet 1600CM **\*\*\***

Price: \$2,479 (list).

Pros: Built-in LocalTalk and EtherTalk. Excellent output quality, even on plain paper. Good

speed.

Cons: ColorSmart requires the QuickDraw GX extension. No indicators to tell you when ink levels are low.

Company: Hewlett-Packard, Santa Clara, CA; 800-752-0900 or 800-387-3867 (Canada)

Reader Service: Circle #406.

### **Lexmark Color Jetprinter** 4079 plus 👯

Price: \$3,199 (list)

Pros: Simple installation. Good speed.

Cons: Striping in color output. Prints are wet and smearable. Confusing media-selection process.

Company: Lexmark, Greenwich, CT: 800-891-0331 or 606-232-2000.

Reader Service: Circle #407.

### Panasonic PowerDrive<sup>2</sup> LF-1000AB / New drive doubles as a CD-ROM player and a removable-storage device.



UNLIKELY TO WIN the heavyweight title as either the fastest CD-ROM drive or the highest-

capacity removable drive, Panasonic's new PowerDrive<sup>2</sup>LF-1000AB nevertheless packs a few good punches as a hybrid device. The switch-hitting PowerDrive<sup>2</sup> works both as a quad-speed CD-ROM drive and as a phasechange optical drive, and with two drives in

one, it's more compact than two separate drives would be and uses only one SCSI ID.

### What It Doesn't Do

It's probably just as important to mention what the PowerDrive<sup>2</sup> does not do as to say what it does. It uses its own proprietary optical media, 650-MB PD cartridges, which cost \$59.95 each. It doesn't work with other optical media. It's neither as fast as a Sy-Quest drive nor as inexpensive as an Iomega Zip drive, and you can't use it instead of a CD-R drive, because only the Power-

Drive<sup>2</sup> can read the PD cartridges. But it's easier to set up and use than a CD-R drive, and you can write to and overwrite the PD cartridges several times.

When you insert a CD-ROM into the PowerDrive<sup>2</sup> tray, the drive works just like any regular CD-ROM drive. The CD-ROM software that ships with the drive is minimal, consisting simply of a driver and the CorelSCSI Audio utility, which lets you use the drive for listening to audio CDs. The PowerDrive2's speed is squarely in the middle of the range for 4x CD-ROM drives. You might want to consider adding a thirdparty CD-ROM program such as FWB's CD-ROM ToolKit or CharisMac Engineering's CD AutoCache to improve its speed.

To use the PowerDrive2 as a removablestorage device, you load a PD cartridge (about the size of a CD caddy) into the CD-ROM tray. The cartridge appears as an icon on the desktop. Once you've initialized and configured the cartridge with the bundled CorelSCSI Tools, you can use drag-and-

drop to move files to it, as you would to any mounted volume.

The PowerDrive2's driver software has an annoying quirk: CorelSCSI Tools must be open whenever you mount a cartridge. If it's not, you get a message asking you to initialize the cartridge, as if you'd inserted an uninitialized floppy. But if you try to use the Mac Finder to initialize the cartridge, you'll



Innovative and convenient, the Panasonic PowerDrive<sup>2</sup> LF-1000AB works as both a CD-ROM drive and a phasechange optical drive, so you get dual functionality at a single SCSI address.

get a dialog box telling you that the cartridge is locked — whether it is or not. If you want to use the cartridges for automated backup, you will also have to buy a backup application, such as Dantz Development's Retrospect.

#### Slow but Stable

Writing to a PD cartridge demonstrates both the pluses and the minuses of optical media. Like those of most optical-media drives, the PowerDrive<sup>2</sup> mechanism does a second pass after it's written data to the cartridge to verify that the data was written correctly. You can turn off the verification, although we recommend leaving it on, because we'd rather have an undamaged backup than a small improvement in speed. In our tests, the PowerDrive<sup>2</sup> was about as fast as current optical drives; about half as fast as SyQuest, Bernoulli, and Zip drives; and one-third as fast as a Quantum 1-GB hard drive.

Depending on your removable-backup

needs, the PowerDrive<sup>2</sup> is either a bargain or a luxury at today's prices. For the same \$995 that buys you the PowerDrive2, you could buy a low-end 230-MB optical-media drive and a 4x CD-ROM drive separately. But for those who need 650 MB of removable storage, the PowerDrive<sup>2</sup> costs less than a highend 650-MB optical drive alone. And other vendors that will be selling the PowerDrive<sup>2</sup> under their labels are expected to price it even more competitively.

Panasonic has a strong commitment to the PowerDrive<sup>2</sup> and has solid plans for its future. The company has an internal model of the PowerDrive<sup>2</sup> and at press time was finalizing agreements with vendors of Maccompatible products to offer the Power-Drive<sup>2</sup> as an option. Panasonic also plans to create a PowerDrive<sup>2</sup> with a Super Density drive that can read the Super Density CD-ROMs, expected in the near future. They will hold 5, 9, 10, and even 18 GB of data on a single disc. There are also plans for a PowerDrive<sup>2</sup> jukebox, a CD changer, and a WORM (write-once, read-many) version of the PD cartridge. And in about a year, the Panasonic drive will be competing against a similar CD-ROM/optical-media drive from Sony and Philips, which might spur competitive pricing.

### The Bottom Line

As convenient as it is to have both a CD-ROM drive and an optical drive occupying only a single SCSI address, the PowerDrive<sup>2</sup> is unlikely to usurp the position of SyQuest or Zip drives as an industry standard for removable media because of its cost. But as production ramps up in the coming months, prices for the drive, as well as for its cartridges, will probably drop to morecompetitive levels — at the same time as Panasonic keeps it on the cutting edge of new technology. / Kristina De Nike

### Panasonic PowerDrive<sup>2</sup> LF-1000AB \*\*\*

Price: \$995; 650-MB PD cartridge, \$59 (list).

Pros: Removable-storage and CD-ROM drive take up a single SCSI ID.

Cons: Slow. Proprietary cartridges.

Company: Panasonic Communications & Systems, Secaucus, NJ; 800-742-8086 or 201-348-7000.

Reader Service: Circle #408

### Merriam-Webster's Collegiate Dictionary

### The last word on words.

IF YOU LOVE WORDS — their etymology, their antonyms, and their modern usage — you'll love the CD-ROM-based Merriam-Webster's Collegiate Dictionary, Deluxe Electronic Edition. The 160,000-word dictionary falls short of the 200,000-word American Heritage and 315,000-word Ran-

dom House electronic dictionaries, but Merriam-Webster more than makes up for it with its informative entries, powerful search routines, and clever word games.

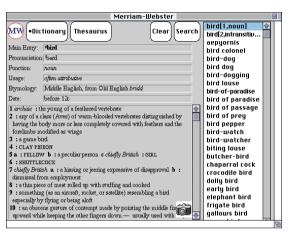
Merriam-Webster's electronic dictionary includes biographical and geographical names, foreign words, and abbreviations. When you look up a word, you get much more than its definition. Separate fields for pronunciation, function, usage, etymology, and date of earliest recorded use bring out the stories behind each word. Synonym and usage para-

graphs show you the differences between similar words, and sample phrases and quotations illustrate each word's current use. The dictionary is linked to a 130,000-entry thesaurus. Clicking on the Thesaurus button takes you from a word's definition to its synonyms and antonyms. However, you can't look up a word by double-clicking on it in a document in a word-processor — a feature in other electronic dictionaries and in this dictionary's Windows version. Merriam-Webster says the Mac version will have this feature in a future release.

If you have 28 MB of free disk space, you can install the dictionary and the thesaurus on your hard disk, for fast searches. As with other electronic dictionaries, you can double-click on a word in any field to see its definition and use wildcard characters to find words you're not sure how to spell. But this dictionary's real strength is its unique search capabilities. For instance, you can type 1958 into the Date field to find all the words that were coined that year. You can do multiple-field searches by using AND and OR operators — for instance, you can find

all the slang words of Spanish origin. If you enjoy word puzzles, you can use the specialized searches to help you cheat, er, find the word or words you need. You can also do wildcard searches in the pronunciation field to find a list of rhyming words.

The dictionary has a few quirks. You have



**In addition to providing** definitions, Merriam-Webster's Collegiate Dictionary, Deluxe Electronic Edition, can tell you when a word was first used, find synonyms, and even solve crossword puzzles.

to click on a camera icon, which sometimes obscures the definition, in order to see an illustration. And the illustrations are indistinct. The online help has useful pronunciation and style guides, but the guides suffer from grammatical mistakes.

### The Bottom Line

Despite a few annoyances, the Merriam-Webster dictionary is a fun and invaluable resource for anyone who works or plays with words. / Aileen Abernathy

## Merriam-Webster's Collegiate Dictionary, Deluxe Electronic Edition 1.0

Price: \$49.95 (list).

**Pros:** Links to included thesaurus. Fast search engine. Unique types of searches. Comprehensive entries.

**Cons:** Cannot define words from within a word processor. Indistinct illustrations.

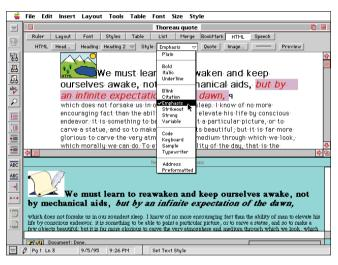
**Company:** Merriam-Webster, Springfield, MA; 800-828-1880 or 413-734-3134.

Reader Service: Circle #409.

# WordPerfect 3.5 / Novell's stellar word processor gains easy-to-use Internet publishing tools.

TEAMING A HEAVYWEIGHT feature set with an elegant and unobtrusive interface, Novell's WordPerfect is giving Microsoft Word a real run for its money. Ironically, as Word for the Mac has grown more Windows-like in version 6, WordPerfect for the Mac — which began life as a rather poorly disguised DOS program — has become a paradigm for well-designed Mac applications. The latest version of WordPerfect gains an even wider lead over its archrival, with more nimble performance than be-

hexadecimal color codes — simply pick a background color or pattern from a palette. The new HTML bar provides easy access to menus that let you format selected text as headings or as body text, and there's a variety of standard character-level formats you can use, including Emphasis, Strikeout, Strong, and the infamous Blink. Additionally, WordPerfect provides buttons for horizontal lines, quotation formatting, and adding images. To see what your page will look like in a Web browser, you simply click on



Create your own
World Wide Web
pages from within
WordPerfect, using
version 3.5's easy-touse HTML tools. Free
with the package is
the Netscape
Navigator Web
browser, which lets
you preview your
Web pages.

fore, plus the addition of several key features, including new easy-to-use Internet publishing tools.

### **Just Browsing**

The big news with WordPerfect 3.5 is its incorporation of HTML (HyperText Markup Language), which means you can import HTML documents from the Internet into WordPerfect and edit them or create your own World Wide Web pages for the Net from directly within WordPerfect. You also get free with the package the latest version of the Netscape Navigator Web browser, which lets you preview the HTML pages you create within WordPerfect as well as browse the Net if you're already connected.

WordPerfect makes many aspects of HTML coding, such as background color and pattern selection, a snap — for example, there's no need to calculate funky

the Preview button to launch Netscape Navigator (or the browser of your choice) and then load your page. When you're happy with your coding, you save your pages as HTML, and then they're ready for your Web site.

Several other HTML features are provided separately from the HTML bar. If you want to create bulleted or numbered lists, you use WordPerfect's bulleted-list and outline-formatting commands. To link text in a document to other text, either in the same document or in other documents, you employ WordPerfect's new BookMarks and HyperLinks. You can even create links to Internet addresses. When you click on a link to an Internet URL (Uniform Resource Locator), WordPerfect launches Netscape Navigator and passes it the address — very slick.

Creating BookMarks and HyperLinks is a

simple point-and-click process. You begin by highlighting the text you want to link to and labeling it as a BookMark. Next, you highlight the text that will take users to the BookMark and define it as a HyperLink. A pop-up menu lets you define your BookMark as the HyperLink's target. When you're done, clicking on the HyperLink text (HyperLinks appear underscored and in a text color of your choosing) takes you directly to the linked BookMark.

### I'll Take You There

All the BookMarks you create appear in a handy pop-up menu — select a BookMark, and WordPerfect takes you to the selected text. The pop-up menu even maintains a historical record of all the BookMarks you've visited, including those located on Web pages. When you save a document containing HyperLinks in HTML format, the links become properly formatted HTML anchor tags.

In addition to HTML features and Book-Marks, WordPerfect 3.5 includes several other noteworthy additions. Text-to-speech capabilities let you hear either an entire document or a specific selection spoken by one of several Apple system voices. The Print Envelope command provides a nicely designed dialog box that lets you enter addresses or retrieve stored ones into a standard or custom-sized envelope. In addition to typical font and size options, WordPerfect provides a wealth of Postal Service-approved bar-code formats.

The unique Make It Fit command lets you specify how many pages long you want your document to be, and WordPerfect will modify line height and spacing, type size, and margins to make it so. You even have control over what gets modified.

WordPerfect 3.5 ships with two miniapplications, called QuickTasks, that you are able to call up from within the word processor. One QuickTask allows you to import data from Excel spreadsheets, the other from FileMaker databases. The noteworthy thing about this feature is that the data comes nicely formatted in a WordPerfect table.

### **Smart Templates**

The new WordPerfect package is chock-full of template documents — there are more than 80 new ones that range from fax cover

### REVIEWS WORD PROCESSING



**Addressing envelopes** is a snap with WordPerfect 3.5's well-designed dialog box.

sheets to business cards to letters. And WordPerfect's templates are more than simple predefined files — they contain built-in macros that prompt you for the information (name, address, and phone number, for example) required to fill in the document. After you have entered the information, the program automatically channels it to the correct location in the document.

WordPerfect also makes it easy to create your own templates, complete with the special macros needed for prompting users for the required information and for placing it in the proper location. To make frequently used templates easy to access, you can place them on the Templates menu under the File menu.

New features aside, WordPerfect's well-designed interface continues to be its most appealing characteristic. It's clean and uncluttered, yet it provides easy access to rich formatting options via various icon bars. You can hide any bars you don't need. Version 3.5 highlights each button or pop-up menu on a bar as you move your pointer over it, which means you don't have to be precise when you click on an item to select it. The one feature we'd like to see that's missing is the ability to collapse a document to an outline and then reorganize it by

Price: \$189 (list).

Pros: Well-designed interface. Robust feature set. Nimble performance. Easy-to-use HTML and HyperLink tools.

Cons: Can't collapse documents to outlines to reorganize them.

Company: Novell, Orem, UT; 800-451-5151 or 801-225-5000.

Reader Service: Circle #410.

moving headings as well as subheadings.

Last, but far from least, Novell has slashed the list price of WordPerfect from \$395 to \$189!

### The Bottom Line

With version 3.5 of WordPerfect, a great tool becomes even better. Novell's word processor is quick and responsive, even when it's being run on a lowly PowerBook Duo 230, and the program is no slouch when it comes to features — there's everything from a built-in draw program to automated tables of contents to on-the-fly spelling correction. And the slick new HTML features in the latest release put WordPerfect users directly on the crest of the Internet wave.

## Wacom ArtPad II, Wacom ArtZ II, and Summagraphics Summa Expression Stop mousing around.

IF YOU'RE STILL using a mouse with your graphics program, your system's due for an overhaul. Smaller graphics tablets that cost less than their full-sized siblings have been available for a while, and now there's even more incentive to purchase one. Wacom has improved its ArtPad and ArtZ tablets and lowered their prices. Another new contender is the Summagraphics Summa Expression, but it offers too little,

Each of the tablets comes with a stylus, which gives you precise control over the cursor, making the tablets well suited for graphics work. You can also use the stylus and the tablet to do anything you'd do with a mouse, such as navigate Mac menus, select spreadsheet cells, and highlight text. Each stylus is also pressure-sensitive.

### Wacom ArtPad II

too late.

The mouse-pad-sized ArtPad is the smallest and least expensive pressure-sensitive graphics tablet you can buy. The latest incarnation has an innovative twist on its stylus: an eraser. The eraser is plastic, and it erases digitally. It's shaped like a pencil-top eraser and houses a spring, so whenever you rub with it, it feels as if you're using a real eraser.

In the graphics applications that support the new digital eraser, whenever you flip the stylus over, the application automatically selects its own eraser tool. When you rub on the tablet with the eraser, the program erases the corresponding parts of your illustration. When you flip the stylus back to its tip, the application returns you to the tool you were using before. Like the tip, the eraser is pressure-sensitive, so the harder you press, the greater the effect you'll get.

Graphics applications that supported the eraser at press time include Adobe Photoshop 3.0.4, Fractal Design Dabbler 1.0a, FutureWave's SmartSketch 1.0, Strata MediaPaint, and the PowerPC-native version of Fractal Design Painter 3.1.

The eraser also works like the Clear command to delete text in applications such as

word processors, PIMs, databases, and spreadsheets. You simply highlight with the eraser the characters you want deleted, and when you lift the eraser from the tablet, they disappear.

The ArtPad II's erasing stylus does not employ batteries, so it is light, trim, and



The best inexpensive drawing tablet is the Wacom ArtPad II (bottom). The Wacom ArtZ II (top) costs more, but it gives you a larger pad and more features. The **Summagraphics** Summa Expression (left) gives you a drawing area the same size as the ArtZ Il's, but it falls short of the Wacom tablet in features.

maintenance-free. But its lightness also means that you can't trace through a stack of documents more than an eighth of an inch thick. (The battery-powered Summagraphics stylus, in comparison, is able to trace through a stack that's up to threequarters of an inch thick.) The product would also benefit from two customizable buttons on the side of the stylus instead of

With a 4-x-5-inch drawing area, the Art-Pad II is unsuitable for tracing anything bigger than a postcard or a snapshot. And it doesn't have any macro buttons on the tablet or as many features as its larger sibling, the ArtZ II. But with a street price that's hovering around \$150, it's a terrific deal for children and people who simply want to doodle.

### Wacom ArtZ II

If you want an erasing stylus and a slightly bigger, but still inexpensive, tablet that has more features, check out the ArtZ II. For about \$330, you get the stylus as well as a to do common operations such as cut, copy, and paste, but their labels are small and

difficult to read.

6-x-8-inch drawing area, a clear-plastic overlay to hold drawings in place for tracing, and a menu bar accessible right on the tablet. It has a large border that is wide

enough for your hand to rest on it when

The on-tablet menu bar is a new feature

in the ArtZ II. The menu bar has 2 buttons

that let you adjust pressure sensitivity as

well as 16 customizable buttons, to which

you can assign keystroke combinations or

macros that you write with a macro pro-

gram. Nine of the buttons are already preset

you're drawing.

The ArtZ II also has advanced customization options, which you access on its control panel. You can set a preferred pressure range, so, for instance, the stylus can produce proportionally thicker lines when you press harder than it would with its normal sensitivity. You can set different ranges of pressure sensitivity for different applications too.

The ArtZ II stylus can sense the angle at which you're tilting the stylus tip or eraser so that applications can translate that information into appropriately broader or thinner strokes.

### **Summa Expression**

The Summa Expression stands out for having controls directly on the tablet, instead of having them hidden in a control panel, for setting up a zip area. A zip area allows you to map the entire screen to a smaller portion of the tablet, so you'll be able to

### REVIEWS DRAWING TABLETS

navigate quickly when you need to.

But at roughly the same size and the same price as the ArtZ II, the Summa Expression gives you fewer features. The tablet has only six customizable buttons, preset to match your first six function keys; if you want to customize them, you have to make use of a macro utility. The drawing area's border, which is decorated with an offbeat design, is uncomfortably small. You can adjust pressure sensitivity, but you can't create different settings for different applications and

the stylus doesn't have tilt sensitivity.

The heavier, wider stylus requires a battery, which can be problematic if the battery dies late at night in the middle of a project. If the Summa Expression stylus's two customizable side buttons or the ability to draw through thicker layers than with the Wacom styli have you considering the Summa Expression over the ArtZ II, you might want to look at the full-featured, similarly sized CalComp DrawingSlate II (see review, July '95, page 44).

#### The Bottom Line

The Wacom ArtPad II is a terrific mouse alternative, with basic features for control and accuracy in draw and paint packages. For more money, you can buy a bigger tablet with more features — the most intuitive product we've seen is the 6-x-8-inch Wacom ArtZ II. Summagraphics' Summa Expression, on the other hand, doesn't offer as much as the ArtZ II or CalComp Drawing-Slate II, reviewed in our last drawing-tablet roundup. / Shelley Cryan

### Summagraphics Summa Expression \*\*\*

Price: \$389 (list).

**Pros**: Heavier pen can trace through thick documents. Pressure scaling and zip features adjustable with on-tablet buttons.

Cons: Awkward tablet design. Only six customizable buttons on tablet, which require writing macros.

**Company:** Summagraphics, Austin, TX; 800-337-8662 or 512-835-0900.

Reader Service: Circle #411.

### Wacom ArtPad II \*\*\*\*

**Price:** \$174.99; bundled with Fractal Design Dabbler, \$189.99 (list).

Pros: Inexpensive. Small. Erasing stylus.

**Cons:** Too small for tracing. Only one button on stylus.

**Company:** Wacom Technology, Vancouver, WA; 206-750-8882.

Reader Service: Circle #412.

### Wacom ArtZ II \*\*\*\*

Price: \$389.99 (list).


**Pros:** Highly customizable. Erasing stylus. Large handrest. Tilt-sensitive.

Cons: Some menu labels difficult to read. Only one stylus button.

**Company:** Wacom Technology, Vancouver, WA; 206-750-8882.

Reader Service: Circle #413.

### **QUICK CLICKS**



### A Passion for Art / Magnificent museum

A SPECTACULAR CD-ROM, A Passion for Art gives you a look inside the private collection of Dr. Albert Barnes, which includes work by the likes of Renoir, Cézanne, Matisse, and Picasso.

To explore the gallery, simply click on one of seven buttons to virtually walk through the gallery and look at the paintings one by one, examine documents and audio archives, create your own slide show of your favorite works, or go on one of four guided tours.

Art History. If you decide that you want to explore the gallery on your own, you can focus on any work that catches your eye and from there access text that gives you more information about the painting, the artist, and other artworks in that person's portfolio. You can even examine the art more closely by using the zoom and superzoom tools, to see, for instance, the painstaking pointillist technique Seurat employed in *Sunday Afternoon on the Island of La Grande Jatte*.

The guided tours are flawlessly presented in a documentary manner, with narration from art-world notables on prominent themes

throughout the collection. There's even a tour about Dr. Barnes that describes his rise from poverty to his amassment of what is widely regarded to be one of the world's greatest art collections.

A Passion for Art is a fantastic accomplishment that imparts the magnificence of the works that adorn its walls along with the spirit of Dr. Barnes. / Kristin M. Balleisen

A Passion for Art \$\$\$\$\\\$\\$\\$\\$\\$\\$\\$\\$\\$/ Price: \$45 (estimated street). Company: Corbis Publishing, Bellevue, WA; 206-526-6000 (distributed by Maxis, 800-526-2947). Reader Service: Circle #415

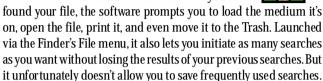


### **QUICK CLICKS**

### File Genie Pro / Conjuring up a search

NEED TO QUICKLY FIND and retrieve files stored on your many optical discs, floppy disks, CD-ROMs, and other removable media? Duet Development's File Genie Pro is a swift and easy-to-use file-search and automatic-disk-cataloging utility that lets you find files

stored on any of your local or removable media. Your File Is Served. Graphic artists who work with various removable media will find File Genie Pro a real time-saver — it searches and catalogs a medium in as little as three seconds. Once you've



It has other limitations: For instance, search results are limited to the first 500 files File Genie Pro encounters and it can't use more than one criterion in a search. Those who like what File Genie Pro does can instead buy a comparably priced cataloging utility such as Continuum Software's Virtual Disk and use it in conjunction with System 7.5's more versatile Find File utility. / Steve Rubel

File Genie Pro 1.1 § § / Price: \$89 (list). Company: Duet Development, Campbell, CA; 408-559-3838. Reader Service: Circle #416.



### FontChameleon Starter Kit Fabulous fonts fast

AN ATTRACTIVE alternative to Adobe's multiplemaster technology, FontChameleon gives you the

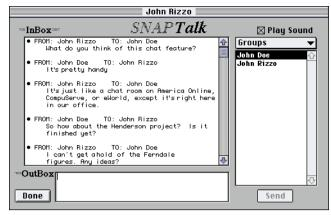
freedom to create unlimited PostScript or TrueType fonts by manipulating aspects of a core set of master font descriptors.

Bargain Typefaces. The new Starter Kit edition contains seven font families (Berkeley Oldstyle, Century Schoolbook, Frutiger, Galliard, Helvetica, Helvetica Neue, and Kabel), with 47 typefaces among them. Each font is in the form of a master font descriptor you manipulate with sliders to change aspects such as x-height, descender depth, and weight. FontChameleon then generates Post-Script or TrueType fonts based on your settings. Each descriptor takes only about 4K of space, so you can create thousands of fonts without needing the disk space thousands of conventional fonts would take up. After you've created a font, you can save it in its entirety or throw it away and save only its descriptor settings so that you can re-create it. FontChameleon can also create fonts by using commercially available AFM (Adobe Font Metrics) files.

The new version can create true italic fonts, the lack of which was a major shortcoming of the first release (see review, October '94, page 55). Furthermore, the redesigned interface in this version sparkles, with easier-to-use sliders and resizable windows.

You can enhance the FontChameleon Starter Kit with any of four FontChameleon add-on type collections, which cost between \$25 and \$40 per collection. If you want a more thorough set of font descriptors and typefaces, you can opt for the \$295 full edition, which comes with 51 font families, including 220 typefaces in all, and is ultimately a better value for those who can afford it. / Gregory Wasson

### **QUICK CLICKS**



### Snap Mail 2.0 / And e-mail for all

IF YOU NEED an electronic-mail system for your small or mediumsized business, you'll find that the inexpensive and easy-to-use Snap Mail 2.0.2 may have all the features you need — including the option of adding an Internet gateway. Snap Mail is also one of the few PowerPC-native e-mail packages available.

Simple Efficiency. First-time Snap Mail users will be pleasantly surprised by its simple, uncluttered interface. The top part of the main window has the InBox, which lists mail you've received and a directory of users. You select a message and click on the Open button to read it. The bottom part of the window has the OutBox, in which you compose and send messages. You have to be careful how you start the message, however, since Snap Mail doesn't have a subject field and automatically uses the first few words to label your message.

This version of Snap Mail is packed with new features. You can now enclose folders and files up to 15 MB in size by dragging them from the Finder and dropping them into the Snap Mail main window. The new Find function can search through the text of all your messages, and you can store received mail in folders. There is also a Talk button, which lets you confer in real time over your network. The only major feature Snap Mail still lacks is an unsend feature.

Snap Mail can work in peer-to-peer mode, which stores messages on your hard disk that can't be delivered immediately (such as if your recipient is off the network temporarily). However, for this mode, you have to leave your computer on if you don't want to lose undelivered messages.

Alternatively, you can use Snap Mail's distributed server mode, which delivers undelivered mail addressed to unconnected users to a server when you turn off your Mac. You can use a single, dedicated server or distribute server work over several users' machines (which have to be left on). You can also set your computer to always send mail to a server and deliver it from there, which is useful for computers that are often disconnected from the network, such as PowerBooks and computers connecting through ARA.

Get Connected. Snap Mail is a Mac-only product, but the Internet gateway you can buy with it, Information Access Technologies' Hologate, lets you exchange mail with a variety of PC and Mac email systems that also have Internet gateways.

For small groups with networked Macs, Snap Mail 2.0.2 is a great alternative to expensive corporate systems. / John Rizzo

**Snap Mail 2.0.2** \* Price: 5 users, \$250; 10 users, \$420; 50 users, \$1,940 (list). Company: Casady & Greene, Salinas, CA; 800-359-4920 or 408-484-9228. Reader Service: Circle #418.

### PhotoMaker / Edit images for less

IF YOU LIKED Micro Frontier's Color It! 2.2, which — for a fraction of the price — gave you much of Adobe Photoshop's imageediting/painting prowess, you'll love Mac-Soft's PhotoMaker. PhotoMaker *is* Color It!. licensed from Micro Frontier and offered at a bargain-basement price of \$29.95. For that modest investment, you get a CD-ROM with PhotoMaker and 100 royalty-free photographic images to play with.

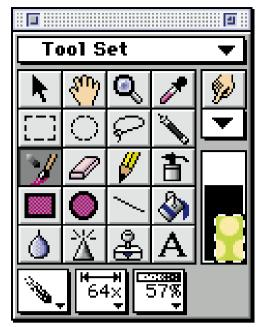
Full of Features. PhotoMaker 1.0 is a slick little program brimming with nifty, userfriendly features. It has a good selection of tools in a customizable tool box (from brushes and airbrushes to smudgers and sharpeners), multiple undo levels, simple and intuitive masking, and support for most Photoshop plug-ins. PhotoMaker's own built-in filters are few but surprisingly useful — especially the Convolution filter, which has most of the power of Photoshop's daunting Custom filter but in a more easily comprehensible package. PhotoMaker does a dandy job of anti-aliasing text against any background, and it has nice select-by-color

features that Adobe got around to fully implementing only in Photoshop 3.0.

Quick and Dirty. PhotoMaker is a useful program to have when you need to modify or create an image in a hurry, even if you do have Photoshop. In the time it takes for Photoshop to load, you can be busily painting away in PhotoMaker.

Although PhotoMaker does many things nicely, it's not a prepress or design powerhouse. It doesn't support CMYK or pressure-sensitive styli, and its color-correction tools are limited. Moreover, the overly chatty user guide has some embarrassingly bad screen shots. But it's hard to fault PhotoMaker, given its user-friendly

pricing. For those who want to have fun with painting and image editing - but aren't ready for the big-bucks investment required by Photoshop, Painter, and Live Picture — PhotoMaker is a great way to start off. Owners of the aforementioned



painting/image-editing heavyweights will also find PhotoMaker a useful arrow to have in their quivers. / Eric Taub

PhotoMaker 1.0 \*\*\* / Price: \$29.95 (list). Company: MacSoft, Minneapolis, MN: 612-559-5140. Reader Service: Circle #419.

#### **QUICK CLICKS**

#### FreeMail 4.0 / Private roads off the information superhighway



WHEN GETTING friends, family, and clients to communicate with you over the information superhighway is too expensive or difficult, you can create your own pri-

vate e-mail system, using the innovative FreeMail. Unfortunately, the Mac version is riddled with serious user-interface and documentation defects.

Friends Ride Free. With a single copy of FreeMail, you can create an unlimited number of child copies. These copies, which can't create child copies of their own, require almost no setup, since they come prewired with all the information others need in order to communicate with you.

The standard version lets users with child copies send short messages, up to 400 characters long, directly to you — if you're the person running the original, parent copy of FreeMail — as well as messages to each other, in which case you have to forward them. The more expensive Extended Family version lets users with child copies send longer messages and enclosed files both to

you and to each other, without your intervention. The Extended Family version also limits the number of child copies to 200, presumably to limit the volume of mail your computer has to handle. You have to leave your computer on so that it can receive and forward messages.

Misfit Windows. FreeMail was originally written for the Windows platform, and the Mac version seems to have been ported with little revision. Some of the resulting interface problems, such as a button that doesn't line up with other buttons, are minor, but most of them are rather serious. For instance, in both the parent and child versions, some interface elements are completely unreadable on a monochrome screen, which is bad news unless you know for sure that everyone with a child copy has a color screen.

The printed documentation is a Windows manual with haphazard additions for Mac users. You'll need to know Mac equivalents of Windows features to understand instructions that tell you, for instance, to maximize

your windows or to press the Alt key. You'll also need to know Windows conventions in order to use the program, such as when a dialog box pops up and asks you whether your floppy disk is in drive A or B.

Oddly, you can't make child disks for Windows, even though your FreeMail network can have both Mac and Windows users. If you have Windows correspondents, you'll have to buy Windows child disks from FreeMail for \$5 each.

If you can work around the program's Windows idiosyncrasies on your Mac, you'll find that FreeMail works well: Sending and receiving e-mail is remarkably easy. When the company cleans up FreeMail's interface and documentation for the Mac, as it promises to do in an upcoming version, FreeMail may just be the ticket for creating your own private e-mail system easily and without fuss. / Michael Swaine

FreeMail 4.0 \*\* / Price: \$74.95; Extended Family version, \$595.95 (list). Company: FreeMail, Bozeman, MT; 406-586-4200. Reader Service: Circle #420.

#### **QUICK CLICKS**

#### APS HyperQIC / Quick and cheap individual backup

IF YOU'VÉ FINALLY RESOLVED to back up your data every night, check out APS' HyperQIC — a straightforward, rugged quarter-inch-cartridge (QIC) tape drive that can store as much as 4 GB of compressed data on each cartridge. The HyperQIC has decent speeds for individual backup, and at \$499.95, it costs considerably less than the average DAT drive, which sells for about \$800. The individual HyperQIC cartridges, however, may be too expensive.

Like most other tape drives, the HyperQIC is easy to set up and simple to use. The APS case has switchable DaTerm (digital active termination), which can prevent termination problems on long SCSI chains. The drive comes with Dantz's Retrospect 2.1, the leading archive application for the Mac.APS does not include a tape with the HyperQIC, but they are available through APS and other vendors for \$32 to \$35 each. The tape, which can hold 2 GB of uncompressed data, comes preformatted and ready to use.

Like It Like DAT. Although the HyperQIC is as fast as the speedy, 28-MB-per-minute Digital Data Storage-2 DAT drive when it comes to throughput with uncompressed data, it does not have hardware compression. If you want to store a full 4 GB of data on a HyperQIC cartridge, you have to use Retrospect's software compression option. With the compression algorithm running on the Mac, the data stream to the tape drive is slower, especially with slower CPUs: With a Power Mac 6100/60, we saw a 20-percent decrease in HyperQIC speed when we turned on software compression.

Because DAT drives use hardware compression, which doesn't

affect the drive's speed, and since a DAT cartridge is cheaper than a Hyper-QIC cartridge (an average 90-meter DAT cartridge costs \$8), a DAT drive is a better choice for network backup and for use with gigabytes of data. DAT



drives are also much quieter than the HyperQIC.

Built to Last. Although the HyperQIC media and drive are sturdily built, potential users should be aware that the HyperQIC's cartridge sticks out of the drive during operation. A light on the front of the case shows when the tape is in use, but the cartridge is not locked in place and you can therefore pull the cartridge out during a write. If this happens, the tape will still be usable but you will have to start the copy process over again.

The HyperQIC is a small initial investment, it's easy to use, and it's plenty fast for single-workstation backup. If you're careful, you shouldn't have any problems with data security. However, the cartridge prices are too high to make the HyperQIC an economical choice for every office. / Kristina De Nike

APS HyperOIC \*\*\* / Price: \$499.95; cartridge, \$34.95 — \$31.95 in quantity (direct). Company: APS Technologies, Kansas City, MO; 800-235-2753 or 816-483-6100. Reader Service: Circle #421.

# TEN FACTS EVERY MAC USER

NEEDS TO KNOW ABOUT THE MAC OS'S

TOP RIVAL. By Rik Myslewski

# Windows 35

#### The smoke from the fireworks has cleared, the stampeders' dust

has settled, and the brass band has packed up and moved on. The Windows 95 comingout party is over, and — like anyone left off a guest list — we Mac devotees may feel a curious mixture of regret and relief: Did we miss something important? Is someone, somewhere, having more fun than we are? Or were we simply lucky enough to have dodged an overpromoted bore?

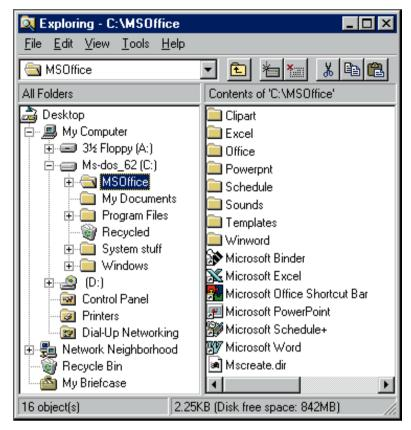
The answers: yes, no, and maybe. Although it's not the Mac killer that Microsoft would like us to think it is, Windows 95 is a landmark product that affects all personal-computer users — including us Mac folks. And although we're lucky enough to avoid installing it on our desktops, we would be naive to remain willfully ignorant of its importance.

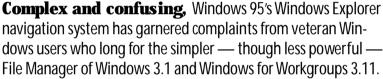
Windows 95 threatens to fool neophytes into believing that a Wintel computer (*Win*-dows operating system, In *tel* microprocessor) is "as good as a Mac." It also strengthens the hand of IS managers who are looking for an excuse to ban Macs from the workplace.

But the Windows 95 user experience (Applespeak for user interface) isn't "as good as a Mac" — not by a long shot. And don't take just our word for it: Read what the PC press has to say (see "What They're Saying . . ."). And as a Mac user, even if you'll never have to worry about your WINSOCK.DLL file being renamed (see Fact 6), you still need to know some basic facts about Windows 95 — if only so you can respond to "It's as good as a Mac" with more than a "Sez who?"

What They're Saying . . .

"Windows 95's look and feel mimics [the] Mac OS . . . but the overhaul is still skin-deep."







Mac's Apple and Application

than the Start button and its

menus were easier to use

associated Task Bar.

#### Fact 1. Windows 95 will be a success.

Don't doubt it for an instant. Forget all the hemming and hawing in the popular press. Ignore reports of untold complaints to Microsoft tech support. Disregard the online rantings of disaffected nerds and the cautious pessimism of many corporate IS managers: Windows 95 will sell like hotcakes and will become the dominant operating system for PC-compatible desktop computers.

In Windows 95's first four days of availability, sales topped 1 million copies — astonishing even amid the frenzied hype of August's Windows Week. Projections are that 30 million desktops will welcome Windows 95 by the end of the year. We're talking huge success — and for one very simple reason: need. Windows 95 has the distinct marketing advantage of being a knight-in-shining-armor product — the OS it replaces is a dog.

## Fact 2. Windows 95 is an improvement over previous versions of Windows.

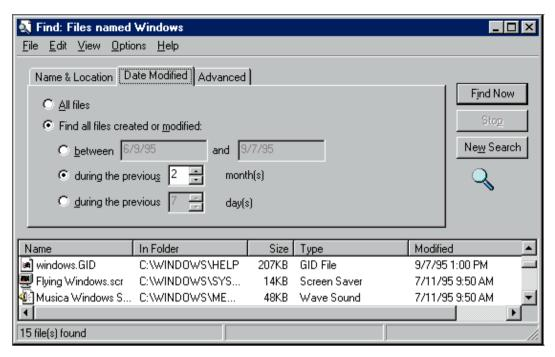
Windows 3.1 and its more robust successor, Windows for Workgroups 3.11, stink. They're hard to install. They're hard to use. They crash a lot. They make it a colossal pain to add hardware.

Windows 95, despite its flaws, is a blessing to Wintel folks. As Apple's advertisements have justly indicated, however, Win 95's biggest innovations are old news to Mac users: long filenames, a trash can (called the Recycle Bin — appropriate for a P.C. universe), aliases (called shortcuts), a real honest-to-goodness desktop, easy switching among applications, and the promise of plug-and-play simplicity (once the peripherals industry implements Microsoft's standards).

### **Fact 3.** Windows 95 is more difficult to use than the Mac OS.

You may be thinking, "It's a Mac magazine. They have to say that." Well, we never doubted it, but one of our sister magazines *measured* it: When *PC/Computing* tested Windows 95 in its Usability Lab, novice users rated it *poor* for managing files and *unacceptable* for working with applications (they actually preferred Windows for Workgroups 3.11). "Testers were frustrated with even the simplest tasks in Windows 95," was one comment. Furthermore, *PC/Computing* said, "The carefully controlled Macintosh environment is still the usability standard." Thanks, guys.

"... if Micros oft had been the innovative company that it calls itself, it would have taken the opportunity to



**A full-featured file finder** that lets users search by multiple criteria and save complex searches is one of the best-executed aspects of the Windows 95 interface. Mac and Mac-compatible users won't get a utility this powerful until the next version of the Mac OS ships next year — or the year after that.

For many and varied reasons, users find the Mac easier to navigate than Windows 95. For example, take Windows 95's much vaunted Start button and Task Bar. Sorry, but we're underwhelmed: Apple's menu bar, application menu, and Apple menu do the same jobs far more elegantly.

A more specific (and quite typical) example is the Windows 95 "shortcut" for adding an item to the Start menu: Move the pointer to the Task Bar, and click the right mouse button. When the pop-up menu appears, type R (no, it's not listed on the menu, but don't let that distract you — this is a shortcut, remember?). Now type Control-Tab and then A. You'll be presented with a series of dialog boxes that ask you first to enter the name of the item you want added to the Start menu, then to choose where you want to put it, then to type in what you want to call it, and finally to choose what icon you want to represent it. By contrast, if you want to add an item to the Apple menu in the Mac OS, you select it and then choose "Add Alias to Apple Menu" from Automated Tasks on the Apple menu. Done.

Another area where Windows 95 lags well behind the Mac OS is removable-media management. Floppy-drive and CD-ROM-drive icons are always on the desktop — even when no media are inserted. Click on the floppy-drive icon, and you get an alarming dialog box that proclaims, "A:\ is not accessible. The device is not ready." Sure, it's ready, guys. It's just *empty*. But if you insert a floppy or a CD, the icons don't tell you the name of the inserted disk — they don't even change to let you know that they're now "ready."

Finally, there are the frequent reminders that just below Windows 95's slick surface lurks a soul of pure DOS. For example, each time we restart one of our test PCs in MacUser Labs, we get this warm and friendly DOS-font message: "Invalid VxD dynamic link call from ATR( $\emptyset$ 1) +  $\emptyset$ 0 $\emptyset$ 0 $\emptyset$ 0AA3 to device "3155", service E." Microsoft tech support was baffled, and so are we.

## **Fact 4.** Windows 95 has some advantages over the Mac OS.

But enough Windows-bashing. If you're going to argue convincingly that the Mac remains superior, you'll have to give some ground and concede that there are some ways in which Windows 95 beats the Mac OS.

System administration, for example, is more advanced. Network honchos are positively drooling over two new Windows 95 tools: the Registry and the System Policy Editor. The Registry enables administrators to peek at and tweak individual users' system-configuration information, and the System Policy Editor lets administrators impose standard settings on every PC across the network (or portions of it) — for parameters ranging from available printers and servers to desktop "wallpaper" patterns. These features may sound Orwellian, but they're a godsend to corporate IS managers — and plenty of Mac administrators would love them.

On paper, Windows 95's networking capabilities look awesome. They include support for the industry-standard NetWare and

take a radical leap beyond the Mac, instead of producing a feeble, me-too implementation."

#### WHO'S GOT THE EDGE? / dispatches from the operating-system battles

Windows 95 has taken a lot of heat for its (ahem) appropriation of Macintosh interface features, but many of its components put new spins on familiar Mac functions — or introduce altogether new tricks of their own. Conversely, the Mac OS still offers many features that Windows 95 does not (cannot?) approximate. So which OS has the edge — and in what task areas? Here's our breakdown of features —and of which OS has the advantage.

FEATURE Overall ease of use		EM 7.5.2) consistent and intuitive orface remains unequaled.	ADVANTAGE	WINDOWS 95	A huge advance over Windows 3.1 but still labyrinthine.
Customizability		satile, but wait for Copland the big improvements.	<b>4 •</b>		Basic viewing options are well handled.
File management	The it's s	Finder is showing its age, but still powerful and intuitive.	<b>4</b>		The Windows Explorer intimidates even veteran users.
Peripherals support	The no-l	justly acknowledged leader of hassle computing.	<b>4</b>		Plug and Play is a promising beginning— if the industry plays along.
File searching	Find in C	d File will be greatly enhanced opland.	•	<b>3</b>	A powerful Find command is a must in this Byzantine system.
File deletion	1.4 88	venerable Trash still does duty.	<b>4</b>	<b>W</b>	The Recycle Bin: Trash with a trendy name.
Networking	<b>最简</b> but	en Transport is an improvement, administrative support remains imentary.	•		A rich — if finicky — set of network connections with excellent administrative support.
Online help	Not coa	hing beats Apple Guide's ch marks.	•	<b>②</b>	Text-based help is thorough though simple.
Remote dial-in	App but	ole Remote Access costs extra, it's worth it.	•		A clean interface to a powerful feature.

Microsoft network operating systems and for enough network protocols to satisfy any net administrator's wildest dreams. The vision just gets better when you fold in seamless remote-dial-in support and simultaneous support for multiple networks using multiple protocols — the same *multihoming* feature that Apple recently added through its Open Transport system extension.

However, as might be expected, the Utopian vision is clashing with reality. Early reports from the field indicate that Windows 95's networking goodies are plagued with incompatibilities that may take quite a while to resolve.

### Fact 5. Windows 95 has a more advanced architecture than the Mac OS.

The most powerful advantage Windows 95 has over the Mac lies deep inside. That unmistakable edge is its *preemptive multitasking* capability. This isn't hype — it's a real boon. In a preemptively multitasking system, the OS takes over the parceling out of CPU time: Background processes can peacefully — and efficiently —

coexist, file transfers and disk formatting can take place without tying up the computer, and user interaction can remain smooth and seamless despite multiple background activities. In Windows 95, however, these benefits will appear only when users are running new 32-bit applications written to take advantage of preemptive multitasking; current 16-bit applications cannot run preemptively.

The Mac OS doesn't support preemptive multitasking. What's worse, the next version of the Mac OS, code-named *Copland*, will support only a limited version, available only to processes that don't require a user interface (file transfers and image rendering, for example). Thus, Mac users will remain behind the preemptive eight ball for the foreseeable future.

Architecturally, the Mac OS has one major advantage over Windows 95: multiprocessing. Specifications developed by engineers at DayStar Digital, and now widely available from Apple, enable developers to write Mac applications that take advantage of multiple processors working on the same task. Windows 95-based PCs can't support multiprocessing.

"Macintosh System 7.5.2 is by far the easiest, smoothest, most usable operating system out there."

- Paul Somerson, PC/Computing

## **Fact 6.** Windows 95 is not fully compatible with existing software.

Compare, if you will, Apple's transition to the Power Macintosh with the Wintel world's transition to Windows 95: Apple offered a rocksolid emulator that enabled Mac users to migrate their existing software with only minor problems. Microsoft created an incompatibility inventory that lists hundreds of applications, utilities, and tools that have some problem with Windows 95. So much for seamless support of legacy applications.

And then there's the case of the missing WINSOCK: Internet users who upgrade from previous versions of Windows and then board the Internet through Microsoft Network or use Windows 95's remote-access features discover that Windows 95 has deftly eliminated their ability to access the Internet through their previous provider. Technically, Windows simply monkeys with the essential WINSOCK.DLL file that instructs the PC where to look for Internet access. Innocent technical glitch — or nefarious roadblock to all Internet on-ramps but Microsoft's? You decide.

## Fact 7. Windows 95 will require multiple software upgrades.

If we weren't so darned concerned about conflict of interest (and the watchful people at the SEC), we'd invest heavily in software companies specializing in Windows 95 applications. Like Power Mac users before them, Windows 95 users will have to upgrade their software to take full advantage of their new systems. Windows 95's speedier memory management and greater crash resistance and the multiple benefits of preemptive multitasking benefit only Windows 95-specific 32-bit applications. Hmmm . . . . Thirty million users, a couple of applications per user — looks like a good year for diskette manufacturers, at least.

## **Fact 8.** Windows 95 may require significant hardware upgrades.

Microsoft claims that the minimum hardware platform for running Windows 95 is a 386DX PC with 4 MB of RAM. Sure — and System 7.5 runs fine on a 4-MB Classic. More realistically, PC WEEK Labs' testing proved that no rational human would call the performance of Windows 95 "good" unless it were running on at least a 33-MHz 486DX4 with 8 MB of RAM.

And that's the ground floor: According to testing done by PC Magazine Labs, to make Windows 95's performance *really* speedy, you would want 16 MB of RAM and a Pentium processor, which takes far better advantage of the additional memory than a mere 486 does. You can almost hear those checkbooks fluttering, can't you?

Most corporate IS managers estimate that Windows 95-fueled upgrade costs for hardware and software will range from \$500 to \$1,000 per PC. Add to that the cost of training — which, according to usability tests, should remain significantly higher than for the Mac OS. All things considered, you don't have to be a hard-nosed bean counter to question the wisdom of an immediate changeover to Windows 95.

#### Fact 9. Windows 95 doesn't improve performance.

Windows 95 is a features upgrade, not a performance upgrade. Testing has shown that the performance of 16-bit applications running on Pentium-based PCs remains essentially the same when the operating system is upgraded from Windows for Workgroups 3.11 to Windows 95.

But what about the future? What about when Intel's newest microprocessor, code-named P6, becomes widely available? The news is not promising for Windows 95 users. Although P6 promises blazing speed for *fully*-32-bit operating systems, such as Windows NT and OS/2 Warp, Windows 95, which contains lots of leftover 16-bit code, won't fare as well. *PC Magazine* testing suggests that current-generation 16-bit applications running on a P6-based, Windows 95-equipped PC will see practically no speed advantage and may actually run slower than on a Pentium-based PC. And Windows 95-specific 32-bit applications will run about 20 percent faster on P6-based PCs than they do on Pentium-based PCs. Are you unim-pressed yet?

On the other hand, expect Mac OS performance to improve significantly when Copland is released. Unlike the current Mac OS, which contains significant chunks of code that must be run in emulation mode on PowerPC-based Macs and Mac-compatibles, Copland will be 95 percent native. Native code plus PowerPC equals a speedy OS.

#### **Fact 10.** The Mac is here to stay.

Windows 95 is a much needed improvement over its predecessors. However, it faces significant compatibility challenges, it offers no improvement in speed or responsiveness, it requires a substantial investment in new hardware and software, and — bottom line — it's just plain difficult to use. To paraphrase Senator Lloyd Bentsen, confronting a different well-financed rookie, "I know the Macintosh. I work with the Macintosh. And you, Windows 95, are no Macintosh."

But quality alone is not a guarantee of success. (If it were, we'd all be dubbing quadraphonic sound tracks onto Betamax cassettes of "My So-Called Life.") No, numbers are what count in business, and the PC industry is no exception.

But even if numbers alone are the barometer of success, the Mac is doing quite well, thank you: More than 20 million Macs have been sold. One out of every ten desktop PCs is a Mac. The U.S. Mac market is expected to total well over \$10 billion this year — a jump of more than 30 percent from last year.

Then there's one less reported — but possibly even more important — number: This year's Apple Worldwide Developers Conference was by far the most well attended in history, with more than 4,100 in attendance — a 30-percent increase in developer participation over last year. Cutting-edge software will continue to be available for the Mac and Mac OS-compatibles.

The Mac is alive and well.

Rik Myslewski, a veteran *MacUser* executive editor, says his favorite operating system is still MP/M.

# PHOTOGRAPHY / MICHAEL LAMOTTE

# BREAKING SPEED LIMIT

RAID LEVEL 0 PROVIDES THE SPEED YOU **NEED FOR** HANDLING LARGE **GRAPHICS** AND VIDEO FILES.

By Kelli Wiseth  $\begin{picture}(20,0) \put(0,0){\line(1,0){100}} \put(0,0){\line(1,0){100$ and Eliot Ness storming into secret hideaways. But although this storage technology doesn't involve moonshine, it may quench your thirst for speed in graphics, video, and prepress environments. RAID systems provide faster access to data than do regular, stand-alone hard drives — you'll especially appreciate the increased speed if you work with large files.

A RAID (redundant array of inexpensive disks) system combines multiple hard drives so that they behave as a single unit. On your Mac's desktop, you see a single volume, but behind the scenes may be anywhere from two to seven hard drives working in unison. It's the old divide-and-conquer approach: Files are split among the drives, as is the workload — the reads and writes occur on multiple physical drives simultaneously, resulting in faster speed than when you use a single hard drive.

There are six levels of RAID — 0 through 5 — for dealing with multiple drives. Five of these levels provide various degrees of reliability, or fault tolerance (see the "Explaining RAID" sidebar). RAID 0 has no built-in reliability features, but it's the fastest level — and it's the focus of our testing, since speed is of the essence for publishing, prepress, and video applications.

For this report, we tested 17 RAID 0 systems — combinations of hard drives, RAID software, and interface cards — in capacities of at least 4 GB. Fourteen vendors are represented, including such newcomers to the Mac market as DPT and xiStor. A veteran of the PC marketplace, DPT is offering its complete line of storage products in Mac versions; xiStor is a recent startup that sells only Mac products. Eight of the systems we tested are for the ultrafast PCI bus, which was recently introduced to Macs in the new Power Mac line; eight are for NuBus Macs; and one, the La Cie Joule RAID, connects to the Mac's built-in SCSI bus.


Among the vendors that are noticeably absent are APS, MegaDrive, Micropolis, and Storage Dimensions. They were in the process of upgrading



their RAID systems at the time we did our testing. Some vendors that use products from Adaptec (a leading vendor of SCSI controllers for PCs) did not have systems available at test time, because Adaptec was acquiring Trillium Research, maker of the Remus RAID software (included with many of the products we tested). Trillium Research will become a wholly owned subsidiary of Adaptec

#### THE BOTTOM LINE

TIME IS MONEY — and the fastest RAID 0 array to the finish line can save you a bundle. When rating RAID 0 arrays, speed weighed heavily but we also considered other factors such as price, features, and support. We've separated the PCI products from the NuBus ones to compare the products fairly. Here's how the field panned out.



and will continue to sell its Remus software to other vendors.

Although we tested only complete systems, do-it-yourselfers can buy drives, SCSI-2 interface cards, and software and build RAID arrays from scratch, RAID software packages such as CharisMac's Professional Storage Suite (\$199 list for RAID 0 and 1), Trillium's Remus (\$590 list for RAID 0, 1, 4, and 5), and FWB's RAID ToolKit (\$399 list for RAID 0 and 1) are the brains behind the softwarebased RAID implementations we tested.

Only one system — the DPT SmartRAID — is a hardware-based RAID implementation. The other systems include Mac-based RAID software (such as the programs just mentioned), but the SmartRAID includes a PCI SCSI-2 interface card that contains a RAID controller and a 32-bit 40-MHz processor. You'd think that with all the heavy-duty hardware, the SmartRAID would blaze past the software-based RAID systems. But we were disappointed by the SmartRAID's speed — the software-based RAID 0 products beat the SmartRAID hands down in our tests.

#### THE CASE OF THE NON-RAID RAID

So just what is a redundant array? In the late '80s, researchers at UC Berkeley were looking for ways around the high cost of the highcapacity hard drives used for minicomputers. The scheme they originally proposed (and documented in a paper with a title reminiscent of a Nancy Drew mystery: "A Case for Redundant Arrays of Inexpensive Disks") consisted of five ways — RAID 1 through 5 of combining what were at the time relatively low-cost drives (which had lower reliability ratings as well). Since these drives weren't built to the rock-solid specifications of the high-priced storage used in large-systems environments, a key component of the RAID scheme was built-in fault tolerance — data redundancy — which enabled rebuilding of the information on any of the drives in the array if a drive failed.

Until recently, RAID has typically been cost-justifiable for personal computers only in the LAN market, for providing fault tolerance for servers. Interest in RAID for nonserver Macs is being stimulated by such factors as promises of overall speed improvements, particularly for high-end graphics. Due to falling hard-drive prices, new PCI hardware development, and the influx of PCI-card vendors to the Mac market, RAID is fast becoming more viable read cost-effective — for Macs. The RAID systems we tested start at less than \$3,000 — as low as \$2,799 for the MacProducts Magic 4 GB RAID.

Although RAID 0 wasn't part of the original Berkeley scheme, it is like the other RAID levels in that it "stripes" data across multiple hard drives. The particulars of striping vary among the RAID levels, and in all cases but RAID 0. either a duplicate of your data or information about that data is also saved to disk — this is the redundant aspect of RAID. Stripes contain the number of blocks of data that can be written (or read) across the entire array; the default stripe size for the products in this review is 64K.

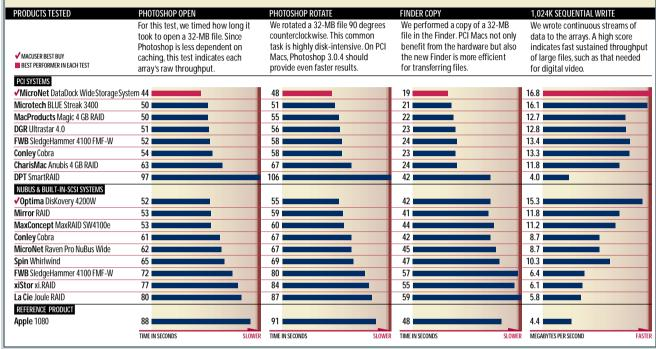
You can see how the speed improvement occurs with RAID if you think about the notion of striping. For example, whereas a single 4-GB drive writes a 64K block of data on a single disk, a 4-GB array composed of four 1-GB drives can simultaneously write four 16K chunks. (The more drives in a RAID array, the faster it is.) When reading files back, splitting the reads among the four physical drives

#### THE NEED FOR SPEED / the top finishers and the also-rans

publishers, Desktop graphic artists, and video producers can never have too much speed when they're working with large files. Fortunately, a RAID 0 array can cut down on a lot of the thumb twiddling that normally happens while, say, you're opening large files. To compare their speed, we ran the arrays through a series of real-life tests. First, we timed how long it took to open a file in Adobe Photoshop 3.0.1 (Photoshop 3.0.4 was not available at testing time) in order to find out how well each array handled a large data flow. Next, we rotated an image in Photoshop — a time-consuming. common, and disk-intensive task. Our third test, a Finder copy, also tested throughput and let us compare the different Power Mac bus architectures as well as the difference between the Finder that ships with the older Power Macs and the revised one that ships with the Power Mac 9500/132.

We also ran the MacBench 2.0 1,024K-sequential-write test. A high rate signifies an array that offers fast, continuous throughput, such as that needed for processing digital video.

All PCI RAID systems were tested with a Power Mac 9500/ 132, and all NuBus systems and the La Cie Joule RAID were tested with a Power Mac 8100/80. The arrays are listed here in order of overall speed.



also results in overall faster delivery. RAID 0 doesn't have the overhead of calculating redundant data, so it's the fastest of all RAID levels. Since RAID 0's raison d'être is providing fast data throughput, speed is the most important criterion. We tested each system, focusing mostly on how it performed with high-end graphics applications such as Photoshop and QuarkXPress. We also ran key MacBench 2.0 test suites and a Finder copy (see the "Need for Speed" charts).

#### NUMBERS RACKET

In addition to revealing the fastest systems, our tests shed light on several factors you should take into account before buying. Without a doubt, PCI provides faster throughput than NuBus, as you can see from our results. For example, we tested both a PCI and a NuBus version of the FWB SledgeHammer 4100 FMF-W (according to FWB, the only difference between the two systems is the interface). Opening a 32-MB Photoshop file took about 38 percent longer on the NuBus system — 72 seconds compared to the PCI version's 52 seconds. You can expect faster results with Photoshop 3.0.4, which wasn't available during testing but is now shipping.

In a production environment, where you may be saving a file every 15 minutes, you'd save about 10 minutes over the course of an 8-hour day, which adds up to a full 40-hour week a year. Although that may not seem like much, consider all the other tasks you may do in Photoshop or any other disk-intensive application — rotating, applying filters, resizing — and your time savings can easily amount to weeks.

Regardless of whether your Mac is NuBus- or PCI-based, make sure the mix of components makes sense: There's little reason to invest in a RAID 0 system if you don't have a SCSI-2 Fast and Wide interface and Fast and Wide drives. This isn't rocket science — it's basic math: A Power Mac's SCSI bus can handle only up to 5 megabytes per second, so attaching a Fast and Wide drive capable of 20megabyte-per-second throughput is a waste — like slamming your foot on the brakes just as you merge onto the autobahn.

A case in point: Compare the results for the La Cie Joule RAID with those for our baseline storage system, a non-RAID Apple 1080 external drive. Because the Joule RAID also connects to an external SCSI bus and is thus limited to 5 megabytes per second, the SCSI bus becomes the bottleneck, making the Joule RAID fare little better than our baseline drive. At \$3,999 for 8 GB of storage, the Joule RAID may sound like a bargain, but you'll be disappointed with its speed.

Hard-drive mechanisms should also support some type of SCSI-2 bus implementation — Fast, Wide, or Fast and Wide. Each of these has a different bus width and speed. So although the spec for SCSI-2 is 5 megabytes per second, a Fast implementation supports up to 10 megabytes per second; add Wide to this (for 16-bit width instead of 8-bit), and you should see speed increases. With the exception of three systems — the DPT SmartRAID, the La Cie Joule RAID, and the xiStor xi.RAID — the hard-drive mechanisms in the arrays we tested support SCSI-2 Fast and Wide. DPT's mechanisms support Fast but not Wide SCSI-2, La Cie's are narrow Quantum mechanisms, and xiStor's are narrow Seagates.

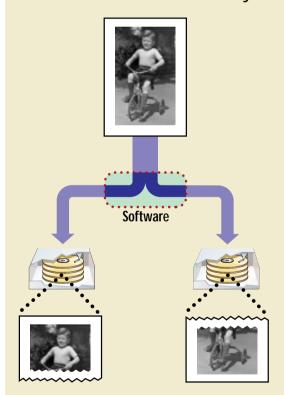
Also be sure the tasks you perform and the applications you use are disk-intensive. In our QuarkXPress test — saving a document as an EPS file — speeds of the RAID systems were either the same as or only 1 percent better than those for our baseline Apple 1080 drive. Since this task involves converting data into PostScript code, it is dependent on the speed of your CPU rather than that of the drives. In cases such as this, where the Mac's processor does most of the work, the money you'd spend for a RAID system would do more good if you upgraded your Mac.

#### **TWO-TIMING BUSES**

Two-timers in old gangster movies usually ended up wearing cement shoes, but two-timing (as in doubling up) on the SCSI can really help your system get the lead out. When it comes to SCSI buses and RAID, more is better. Vendors such as ATTO and MicroNet sell (independently as well as part of their systems) *dual-channel* SCSI-2 interface cards in NuBus as well as PCI configurations. A dual-channel SCSI interface card contains two SCSI controller chips and ports, thus providing for up to 15 devices on each of two separate buses. The advantage of using a single dual-channel card is that you lose only one NuBus or PCI slot in your Mac. Conley ships the MicroNet Raven Pro (a dual-channel card) with its NuBus RAID system, but the system uses only a single channel because of the NuBus bottleneck.

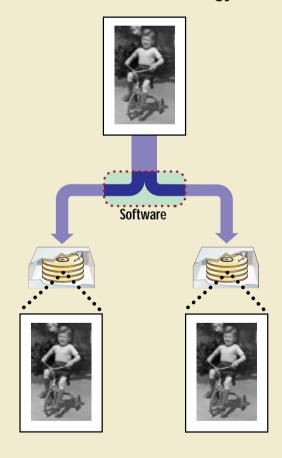
Another approach some vendors take is to bundle two separate SCSI-2 interface cards in the package. The Optima DisKovery 4200W and the Microtech BLUE Streak 3400 each come with two SCSI-2 Fast and Wide interface cards. In terms of pricing, you may

### **EXPLAINING RAID** / what you need to know about the technology



#### RAID 0

RAID 0 provides the fastest throughput, because it allows a file to be *striped*— that is, written across two drives.RAID 0 provides the lowest cost per megabyte, because it offers no fault-tolerant features; all the tracks of the hard disks can be used for storing data. Be sure to implement some backup system — if any drive in a RAID 0 array fails, all is lost.



#### RAID 1

Also known as mirroring, RAID 1 is the most fault-tolerant of the RAID levels, since a second drive contains a complete duplicate of the first.RAID 1 lets you get back to work instantaneously should a drive fail, since you don't have to restore anything. RAID 1 is expensive, because half of your storage is devoted to providing the mirror. Read times are shorter, because more than one drive reads the same file simultaneously, but write times are longer than with RAID 0, because all drives must be written to.

pay a slight premium for the slot-saving convenience of a single dual-channel card. For example, the ATTO ExpressPCI comes in both single- and dual-channel versions; the single-channel ATTO ExpressPCI costs \$395, and the dual-channel version is \$895. In terms of speed, either a dual-channel card or two single-channel cards will give you better speed than one single-channel card.

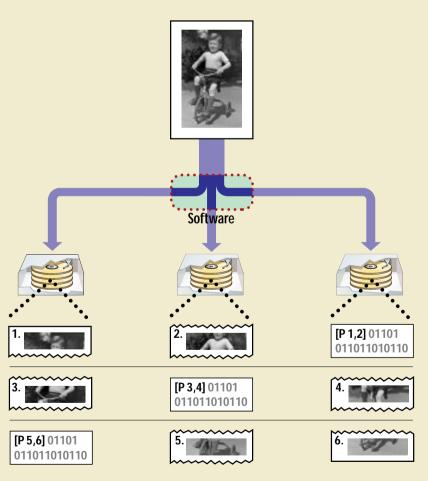
In a single-channel RAID 0 system, the physical hard drives are daisy-chained to each other and in turn to the SCSI bus. The dual-channel approach connects one half of the array — which may be composed of multiple physical drives — to one channel and the other half of the array to the other channel, whether the channels are on the same card or on two separate ones.

A dual-channel RAID 0 system is faster, because data is passing through two channels instead of one. In our tests, the NuBus Optima DisKovery 4200W, with its two ATTO SiliconExpress IV cards, was faster on average for the suite of Photoshop, Quark-XPress, and Finder-copy tests than the CharisMac Anubis 4 GB RAID, a PCI single-channel system. If you look at just the results of

the Photoshop tests (the most important ones, given the focus of RAID 0), you see that the top five performers overall — the MicroNet DataDock Wide Storage System, Microtech BLUE Streak 3400, MacProducts Magic 4 GB RAID, DGR Ultrastar 4.0, and Optima DisKovery 4200W — were dual-channel systems. Of these, the NuBus Optima system was even slightly faster than the FWB SledgeHammer 4100 FMF-W with a single-channel JackHammer PCI card.

The power of dual-channel systems is exemplified in our 1,024K-sequential-write test. The top three performers — the MicroNet DataDock Wide Storage System, the Microtech BLUE Streak 3400, and the Optima DisKovery 4200W, which are dual-channel systems — were about four times as fast as our baseline Apple 1080 drive. On the other hand, the single-channel NuBus FWB SledgeHammer 4100 FMF-W and xiStor xi.RAID were only one and a half times as fast.

Overall speed is influenced a great deal by the type of files you normally work with. For example, the DPT SmartRAID has been



COST AND NOMENCLATURE aside, RAID provides advantages in two key and completely different areas: for networks, where file servers must constantly be up and running, and for graphics and video, which require ever greater speed for accessing and processing large files. RAID 0 through 5 are all about trade-offs: Each level provides a different balance of speed, reliability, and total cost per megabyte. Only RAID levels 0, 1, and 5 are prevalent on the Mac.

#### RAID 5

**Best for networks**, RAID 5 stripes data across multiple drives, a block at a time; parity information is calculated on a series of blocks and then written to a different drive. If one drive fails, then the file can be reconstructed from any other drive. With parity information as well as data striped across all drives, overall throughput is faster than with RAID 1 (but still slower than with RAID 0).

optimized to work with small files, and as a result, it fared dismally in our tests involving a 32-MB Photoshop file. The SmartRAID did exceptionally well, however, in the MacBench 2.0 Disk Mix test, a test of key business-productivity applications that is optimized for small, "bursty" reads and writes. Although the Disk Mix test is not a network test per se, the type of read and write activity it models is comparable to that of a file server — bursty reads and writes, typically with small file sizes. We'd be curious to see how the DPT SmartRAID performs in a network environment, but we don't recommend it for desktop publishing or prepress work — connected to a Power Mac 9500/132, it fared worse than the baseline Apple 1080 drive on the Power Mac 8100/80 in all tests except the Disk Mix test.

#### IT'S A SETUP

Installing and configuring any RAID system takes some time. In addition to the physical installation of the hard drives, the interface cards, and the connections between them, several layers of software are involved, including drivers for the SCSI interface card, drivers for the hard drives, RAID software for striping and configuring the drives, and sometimes management software. Despite this, we had little difficulty installing and configuring most of the systems although the process was sometimes time-consuming.

The software bundled with all these systems (except the xiStor xi.RAID, for which RAID 1 software costs extra) lets you configure them for at least RAID 0 and 1. Most of the products ship with Trillium Research's easy-to-use Remus Lite, which lets you configure an array for RAID 0 or 1. With the Remus Monitor control panel (and the Remus Responder installed on networked Macs), administrators are able to keep a watchful eye on the status of all the Remusconfigured RAID systems.

In addition to striping and mirroring for RAID 0 and 1, Remus lets you configure an array to span multiple disks, which consolidates multiple volumes into a single volume, for easier management. Spanning can be a real boon in a graphics environment or for any desktop littered with numerous, variously sized hard drives.

#### **REMOVABLE BEASTS** / the importance of design

IT'S NOT A ONE-SIZE-FITS-ALL WORLD. The systems we tested run the gamut from small, sleek desktop units to tall stacks of drives. Which one you choose depends on your long-term storage strategy. For example, if you think you may eventually implement RAID 1 or 5, hotswappability — the ability to remove drives without powering down your system — is a feature you'll need. Having removable drives is a prerequisite for hot-swappability, although not all arrays with removable drives support it (see the "Array of Features" table for information on which systems are hot-swappable). Here are your choices when it comes to case design.



#### **REMOVABLE DRIVES**

Some arrays consist of a stack of removable drives. You can slip hard-drive modules into and out of docks that contain the SCSI circuitry and connectors. Unlike with standard removable hard drives, however, you can't easily access the data stored on this type of array from another Mac. The second Mac must not only have the correct dock for holding the drives but it must also have the RAID software installed and, for all systems except the La Cie Joule RAID, it must have the proper controller card installed. Some arrays with removable drives do, however, let you hot-swap drives.



#### **EXPANDABLE BUT NOT REMOVABLE**

With some arrays, you can expand your storage space by stacking drives in vertical or horizontal configurations. The drives are held together by interlocking clips on the enclosures. These systems do not have removable or hot-swappable drives, but they do let you expand the number of drives in your array without taking up additional desk space. Microtech offers a removable version of the BLUE Streak 3400 for a few extra dollars (we tested the nonremovable version).



#### **ALL-IN-ONE UNITS**

These no-nonsense small-to-medium-sized desktop boxes contain the drives that comprise the array in a single enclosure. If you don't plan to make any changes to your RAID configuration, these systems will work quite well. Note, however, that with these all-in-one units, you'll never be able to upgrade to RAID 1 or 5 with hotswappability. Another drawback is that one drive may fail, but the other may still be good. Replacing the failed drive can be cumbersome. To add more capacity, you can daisy-chain additional drives through SCSI.

#### AN ARRAY OF FEATURES / sorting out the specifications

There's more than just speed to consider when you're buying a RAID 0 array. The arrays we tested vary not only in speed but also in the features they offer. Some vendors, for example, use removable drives, whereas others use drives that were meant to find a permanent home on your desktop. There's also the issue of cards and channels — do you

want a single card, dual cards, or a single card with dual channels? How much capacity do you need, 4 or 8 GB? And the software package bundled with the array is important too — some vendors license packages from third-party vendors, whereas others bundle proprietary software. Vendors also vary in the type of support they offer — for

	LIST PRICE	ESTIMATED Street price	CAPACITY	RAID SOFTWARE TESTED	SCSI-2 INTERFACE CARD	RAID LEVEL 5	SINGLE CARD	DUAL Cards
PCI SYSTEMS								
CharisMac Anubis 4 GB RAID	\$5,195	\$3,995	4 GB	CharisMac Anubis RAID	QLogic FastSCSI		•	
Conley Cobra	\$6,999 (direct)	NA	8 GB	Conley SoftRAID	QLogic FastSCSI		•	
DGR Ultrastar 4.0	\$2,899 (direct)	NA	4 GB	Trillium Research Remus	ATTO ExpressPCI			•
DPT SmartRAID	\$7,115	\$5,000	4 GB	DPT Storage Manager	DPT PM 3224-MAC with SM4000	•	•	
FWB SledgeHammer 4100 FMF-W	\$4,899	\$3,700	4 GB	FWB RAID ToolKit	FWB JackHammer		•	
MacProducts Magic 4 GB RAID	\$2,799 (direct)	NA	4 GB	Trillium Research Remus	ATTO ExpressPCI			•
✓ MicroNet DataDock Wide Storage System	\$5,860 <sup>§</sup>	\$5,275	4 GB	MicroNet Power Raven	MicroNet PCI		• ◊	
Microtech BLUE Streak 3400	\$4,875	\$3,645	4 GB	CharisMac Anubis RAID	BLUE Lightning			•
NUBUS AND BUILT-IN-SCS	SISYSTEMS							
Conley Cobra	\$7,499 (direct)	NA	8 GB	Conley SoftRAID	MicroNet Raven Pro		• 0	
FWB SledgeHammer 4100 FMF-W	\$5,099	\$4,000	4 GB	FWB RAID ToolKit	FWB JackHammer		•	
La Cie Joule RAID	\$3,999 (direct)	NA	8 GB	La Cie Joule RAID	NA (uses Mac's built-in SCSI)		NA	NA
MaxConcept MaxRAID SW4100e	\$3,800	\$3,540	4 GB	Trillium Research Remus	ATTO SiliconExpress IV		•	
MicroNet Raven Pro NuBus Wide	\$5,370	\$4,655	4 GB	MicroNet Raven Pro Manager	MicroNet Raven Pro		• 0	
Mirror RAID	\$3,999	\$2,700	4 GB	Trillium Research Remus	ATTO SiliconExpress IV		•	
✓ Optima DisKovery 4200W	\$4,155	\$3,950	4 GB	Optima DiskArray RAID	ATTO SilconExpress IV	•		•
Spin Whirlwind	\$3,599 (direct)	NA	4 GB	Trillium Research Remus	ATTO SiliconExpress IV		•	
xiStor xi.RAID	\$5,560 (direct)	NA	8 GB	ATTO ExpressStripe	ATTO SiliconExpress IV		•	
✓ MacUser BEST BUY *32-bit bus per channel per card.	†8-bit bus per cha	annel.	§\$5,335 witho	out the hot-swap feature.	°Dual channels on a single ca	rd.	**Optional.	

Note that you won't see the kind of speed improvement you get when you stripe an array, since with a spanning configuration, writing to the disks that make up the volume happens sequentially rather than simultaneously.

The DGR Ultrastar 4.0, MacProducts Magic 4 GB RAID, Max-Concept MaxRAID SW4100e, Mirror RAID, and Spin Whirlwind are bundled with Remus Lite. The La Cie array also uses Remus Lite, but the software is bundled under the name La Cie Joule RAID. For \$295, you can upgrade to the full version of Remus, which gives you RAID 4 and 5 support in addition to support for RAID 0 and 1. Remus' documentation is well thought out and includes tutorials on building various RAID configurations.

CharisMac's Anubis RAID software has the most user-friendly interface — it's simple enough that you don't need to look at the manual. Anubis RAID, which supports RAID 0 and 1, comes with the CharisMac Anubis 4GB RAID and the Microtech BLUE Streak 3400. The Conley systems ship with Conley's SoftRAID — the same RAID software that MicroNet bundles with its RAID systems and that Apple bundles with its Workgroup Servers under their own respective names. It's also easy to use, and the documentation is excellent. SoftRAID supports RAID 0 and 1.

At the other end of the spectrum is the DPT Storage Manager software, which proved to be a disappointment. We were teased by

references in several places in the manual to some great features — remote management over both a network and a dial-in connection, for example — only to find that these features were yet to be implemented in the Mac version. The PC version provides numerous low-level configuration settings that can be adjusted to improve throughput, but regrettably, these settings are also not implemented in the Mac version. And although DPT Storage Manager supports RAID 0, 1, and 5 for the Mac, you have to go elsewhere for driver software — it's not included with the DPT system. At DPT's suggestion, we used La Cie's Silverlining, but La Cie confirmed that it does not have a bundling agreement with DPT.

#### **INSURANCE GAME**

Once you've configured your system, you shouldn't have to use the RAID software again, unless you need to add to the existing array or change the configuration. And pray that you don't decide to do that with a RAID 0 array, because if you do, you'll have to back up all your data to tape or some other medium and then reconfigure the whole system. You should back up a RAID 0 system regularly anyway — remember that unlike other RAID levels, which are fault-tolerant and enable you to reconstruct your data in the event of a disk failure, RAID 0 does not include built-in recovery features.

You should back up even fault-tolerant RAID systems as well.

example, toll-free tech support and/or five-year warranties.

Without a doubt, sorting out the prices, channels, software bundles, and other features can be harrowing. Our table can help you figure out exactly what each product offers. Check out "The Bottom Line" for our recommendations and ratings.

16-BIT BUS Per Chann		HOT-SWAPPABLE DRIVES	TOLL-FREE TECH SUPPORT	WARRANTY
•	•		t	2 years
•				5 years
*			•	-
†			•	5 years
'	•	•	•	3 years
•				5 years
*			•	5 years
•	•	•		3 years
•	•**		•	5 years
•			•	5 years
•				6 years
t	•		•	5 years
•				2 years
•	•	•		3 years
•			•	2 years
•				1 year
•			•	5 years
•	•	•	t	5 years

Although it might seem "redundantly redundant" to back up a RAID 1 mirrored system or a RAID 5 array, it isn't. Fault tolerance means that the array can recover from damage to one of the physical disks in the array by reconstructing files from the redundant data stored across the remaining disks. If two (or more) disks fail, you're out of luck. Fires, floods, or other acts of nature — a RAID system won't help you overcome these.

#### CASE CLOSED

The need for speed for DTP, prepress, and video production never diminishes, and using RAID 0 is being touted as one way to increase it. But our tests demonstrated that getting a RAID system is worth the cost only in certain situations. If you've got a PCI-based Power Mac, you'll see a great speed boost when you work with Photoshop files, for example. Any RAID system you get should have hard drives that support Fast and Wide SCSI-2, or you'll be sorely disappointed. Also, RAID systems built around a dual-channel SCSI-2 Fast and Wide card, or two single-channel cards, have an edge over those that use a single channel.

The MicroNet DataDock Wide Storage System is our PCI pick. Its compact enclosure can hold two hot-swappable drives, so you can move the drives to other DataDocks at other workstations. In addition, if you configure the DataDock for RAID 1, the hot-swappable feature will be helpful if one of the drives fails. Better yet, MicroNet offers tech support 24 hours a day, seven days a week.

Although not the fastest in our tests, the DGR Ultrastar 4.0 and MacProducts Magic 4 GB RAID are good buys too. Each took about 40 percent less time than the baseline Apple drive to perform our Photoshop tests. In addition, each company provides a toll-free tech-support number and a five-year warranty.

Among the NuBus systems, the Optima DisKovery 4200W gets the nod. Its two ATTO SiliconExpress IV Fast and Wide interface cards push it a nose ahead of the rest of the pack. Although Optima's standard warranty is only one year, you can extend this to two or three years at an additional cost. And Optima provides cross-ship replacement, meaning that it will send you a replacement unit while you are returning a bum drive. In addition, in case you decide in the future that you need fault tolerance, Optima's software supports RAID 5 (if you have the drives for it). Still, considering how much faster PCI systems are than NuBus ones, graphics and video professionals still working with NuBus Macs might be better off upgrading to a PCI Mac and taking a RAIDcheck.

Kelli Wiseth is a *MacUser* contributing editor. Senior project leader Kristina De Nike managed the testing for this report.



Perform the same tests as MacUser Labs by using your own copy of MacBench 2.0, available online from ZD Net/Mac. See How to Reach Us for instructions on accessing ZD Net/Mac.

# DIRECTORY / vendors of products tested CharisMac Engineering Newcastle, CA Austin, TX Beave

800-487-4420 916-885-4420 916-885-1410 (fax)

Conley New York, NY 212-682-0162 212-682-0071 (fax) 800-622-3475 512-892-4070 512-892-4455 (fax) DPT Maitland, FL

407-260-5366 (fax) FWB Menlo Park, CA 415-325-4392 415-833-4653 (fax)

407-830-5522

La Cie Beaverton, OR 800-999-0143 503-520-9000 503-520-9100 (fax)

MacProducts USA Austin, TX 800-622-3475 512-892-4070 512-892-4455 (fax) MaxConcept San Diego, CA 800-622-3475 619-530-9062 619-530-9032 (fax)

MicroNet Technology Irvine, CA 800-800-3475 714-453-6100 714-453-6101 (fax) East Haven, CT 800-220-9488 203-468-6223 203-468-6466 (fax)

Microtech

Mirror Technology Edina, MN 800-654-5294 612-830-1549 612-832-5709 (fax)

Optima Technology Irvine, CA 714-476-0515 714-476-0613 (fax) Spin Peripherals Marlborough, MA 800-466-2900 508-787-1200 508-787-1201 (fax)

xiStor Reno, NV 800-947-8671 702-824-7777 702-825-3016 (fax)




mage is everything. That used to be the philosophy when you wanted to buy a monitor. But that was when monitors were supposed to be seen and not heard. Sure, image quality still counts, but with the advent of multimedia monitors (monitors that have built-in speakers), you've now got to worry about whether a monitor sounds as good as it looks.

Multimedia monitors have started to show up just in time for the Christmas buying season. Vendors claim that built-in speakers will one day be mandatory for monitors, that the Mac's tiny speakers will not be sufficient when audio applications such as videoconferencing and telephony become commonplace. Right now, however, multimedia monitors are more of an oddity than a must-have.

As of early September, only seven Mac-compatible multimedia monitors were shipping. Of those, only the AppleVision 1710AV represents a second attempt by a company to produce a mainstream product. (Apple's first multimedia monitor, the Audio Vision 14 Display, which shipped in mid-1993, lacks the extensive sound and color-calibration capabilities of the newer model.) The other monitors are first-generation products, from companies just starting to tap into multimedia technology.

To get a better idea of whether multimedia monitors are a good idea or just a passing fad, we tested the units that were available in late summer. We were curious about all sorts of things. How does the image quality compare to that of speakerless monitors? How good is the audio? Do vendors charge a premium for the sound capabilities? Do these monitors offer the features we've come to expect from top-notch products?

To answer these questions, we spent considerable time with each monitor. We performed lab tests on image quality and sound quality; we stared at text documents, line art, and scanned images; we played our favorite audio CDs at office-hours levels and at after-hours levels; we fiddled with knobs and onscreen controls; we checked street prices and warranties. You get the picture. Here's what we learned.



#### THE PROS: WHY YOU'LL LIKE THEM

It didn't take long to find a couple of good reasons to at least consider purchasing a multimedia monitor. First, these monitors generally cost only a tad more than their speakerless counterparts, and second, even the worst-sounding units had better speakers than those built into the Mac. Beyond that, we found several distinct advantages that multimedia monitors offer.

Built-in speakers take up less desk space than stand-alones — a valuable trait in a world where desktop real estate is at a premium. Even better, built-in speakers won't get knocked over nor will they just "walk away." Expensive stand-alone speakers may offer jazzy looks, top-notch sound quality, and easy portability, but these very attributes can work against them, making them prime targets for theft. On the other hand, swiping a multimedia monitor to get at the speakers would be like stealing a house to get at the safe — it just doesn't make sense.

Some users will be charmed by a multimedia monitor's no-assembly-required approach. Unlike many personal stereo systems, an all-in-one system doesn't leave you with a mass of flimsy speaker wires tangled up around your desk nor does it give you any setup headaches. For example, with a multimedia monitor, you don't have to worry about matching the speakers' RCA plugs with a computer's standard stereo miniplug. Instead, you simply attach a short cable that comes with the monitor directly between the Mac's audio-output port and the multimedia monitor's speakers. This nofuss approach is sufficient for those who want a quick-and-easy way to get better sound than what comes out of the tiny speakers in their Mac. True audiophiles, however, might be left wanting more.

#### THE BOTTOM LINE

SILENT NO LONGER: These monitors have a voice, but at what cost? Before buying a monitor with built-in sound capabilities, be sure to compare prices with its speakerless counterparts. After you've checked out the price tag, turn up the volume, take a long look at the screen, and play with the buttons. After all, a good multimedia monitor is more than just a pretty picture.

<b>+</b> /00	TSTANDING	• / AC	CEPTABLE		<b>-</b> / P00R						
RATING	PRODUCT	PRICE	SUPPORT	IMAGE QUALITY	SOUND QUALITY						
BEST	ViewSonic 17GA Areal multimedia bar price, \$850) offers sol ing audio, and a slew of competitive price. The your office mates.	id image of easy-to	quality, wa o-use on-scr	arm colors een contr	s, fine-sound- ols — all at a						
****	Apple AppleVision 1710av	_	•	+	+						
$\frac{1}{3}$ $\frac{1}{3}$ $\frac{1}{2}$	IBM 17S/S	-	•	•	+						
\$\$\$\frac{1}{2}	Nokia 447W		•	+	-						
$\frac{1}{3}\frac{1}{3}\frac{1}{3}\frac{1}{2}$	Panasonic PanaMedia 17	•	+	•	•						
<b>555</b>	Philips 17B		•		-						
\$\$\frac{1}{2}	Philips Brilliance 15A	•	•	•	-						
LISTING	IS ALPHABETICAL WITHIN	LISTING IS ALPHABETICAL WITHIN GROUPS OF EQUAL MOUSE RATINGS.									

#### THE CONS: WHY YOU WON'T LIKE THEM

Even the vendors of multimedia monitors will tell you that built-in speakers will probably never match the sound quality of a home stereo system. Cost issues aside, physics works against including high-quality sound in a monitor. First, the speakers that fit in a monitor are not big enough to produce the full range of sound you can find in a home system. Large speaker cones and enclosures produce deeper, richer bass response than their smaller counterparts, because they can move more air and create deeper reverberations.

Second, it's difficult to acquire surround-sound from stationary speakers. Home-stereo enthusiasts plan speaker placement carefully so that the sound waves bounce and reflect for optimal audio. Monitor speakers, however, don't allow you this luxury.

Finally, large speaker magnets create loud, rich sounds but their magnetic forces can also cause color distortion in your monitor. Manufacturers use special shielding on all computer-compatible speakers to keep them from interfering with the monitor's screen image, but this shielding is not strong enough to protect a monitor from the pull of large speaker magnets.

Because of these technical issues, audio enthusiasts may be disappointed by a multimedia monitor's limited sound capabilities. You won't get booming bass lines, surround-sound, or homestereo-level loudness from any of today's multimedia monitors. Serious music fans will have to shell out extra cash for stand-alone speakers in order to experience audio authenticity.

Graphics professionals may also hesitate before jumping onto the multimedia-monitor bandwagon. None of the monitors we tested had a screen size larger than 17 inches, and only the AppleVision 1710AV and the Nokia 447W offered any color-calibration abilities. The AppleVision 1710AV'S software can create a ColorSync profile, which you can refine by adjusting the screen's white point, ambient light, and gamma point so that the display matches real-life colors. New color-management technology also allows the AppleVision 1710AV to constantly monitor and correct for the effects of ambient lighting, phosphor aging, and glass browning, so that on-screen color remains accurate over time. Nokia supplies its monitor with Colorific, color-calibration software that works in conjunction with ColorSync 2.0 to enable you to match on-screen colors with their printed counterparts. Nonetheless, with so few color-calibration choices available, professional designers might be wise to wait until more products reach the market.

#### HEARING IS BELIEVING

If you're ready to take the plunge and buy a monitor with built-in sound capabilities, you should listen before you leap. We performed objective lab tests to find out how well each monitor reproduced sound. Then we tested the monitors the old-fashioned way, simply listening to a wide variety of sounds. Audio quality ranged from poor AM-radio-style crackle to sound reproduction that held its own against inexpensive stand-alone speakers.

Speaker location has a strong influence on audio quality. Monitors that have speakers hidden underneath the bezel or relegated to the sides of the case, such as the Nokia 447W and both of the Philips models, sacrifice volume and clarity as the sound waves are absorbed by the desktop or dispersed to the side. To achieve superior audio, the speakers should be mounted on the front of the monitor,

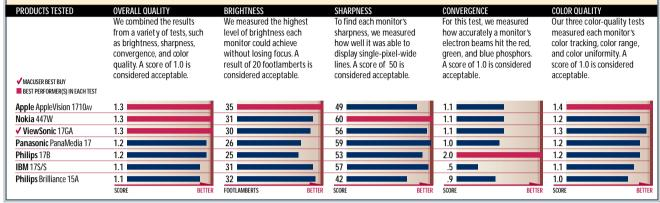
#### LOOKIN' GOOD / multimedia monitors provide solid image quality

We're a tough crowd to please here at *MacUser*, but we didn't find much to complain about when it comes to image quality. Overall, all the monitors gave us clean, colorful images. In

fact, we noted failings only in the brightness tests (the Panasonic PanaMedia 17 and the Philips 17B were noticeably dim) and in the convergence tests (the IBM 17S/S showed visible halos).

In order to test image quality, we ran the monitors through a gamut of lab tests, using sophisticated measuring devices. A spot meter gave us data on each monitor's brightness, sharpness,

convergence, and geometry. A color analyzer revealed how well each monitor fared when reproducing color: It measured color tracking, color range, color uniformity, and color purity.



so that the sound waves travel in a direct path to your ears.

In fact, the AppleVision 1710AV, IBM 17S/S, Panasonic Pana-Media 17, and ViewSonic 17GA each have the speakers on the front of the bezel — and these monitors scored above average in our subjective listening tests. Of these, the AppleVision 1710AV, with its relatively high-powered speakers bulging up and out from the bottom front of the bezel, blasted past the competition in terms of pure power and accurate sound reproduction. No other multimedia monitor came close to matching its extensive bass and treble response; the resulting sound was clean and sharp enough to rival that of the stand-alone Altec Lansing ACS52 speakers we used for comparison.

One explanation for the AppleVision 1710AV's superior sound lies in its design. Like the Altec Lansing ACS52 speakers, the AppleVision 1710AVs gain greater bass-tone reproduction through *porting*, a technique that allows air to pass through the enclosure and causes the speaker cones to reverberate. The rest of the speakers, which lack this feature, offered only minimal bass response (see the "Sounding Off" charts).

The IBM 17S/S performed slightly better than the Panasonic PanaMedia 17 and the ViewSonic 17GA, although all three proved capable of pumping out adequate sound at above-average volume. Each of these units suffered from minimal bass response, but their overall sound quality was far superior to the tinny, scratchy sounds of both the Philips models. We were disappointed with the Nokia 447W's poor sound quality. We also noticed a disturbing trend with the Philips monitors and the Nokia 447W: When we boosted the speakers in these monitors to high volumes, we saw an irritating shimmer on the monitor screen. Speaker vibrations at these volumes were causing the monitors' shadow masks to vibrate.

#### PICTURE PERFECT

Image quality may no longer be a monitor's sole selling point, but don't be deceived by relatively slick-sounding speakers into thinking that it's not important. Listening to your favorite audio CD may

get you through the day, but chances are you'll spend more of your time staring at a spreadsheet than jamming to the beat. To help you determine which monitor offers the best image quality, we ran each through a battery of lab tests and then stared them down ourselves to make sure the numbers didn't lie (see the "Lookin' Good" charts).

Overall, each monitor offered acceptable image quality, but individual strengths and weaknesses may dictate which monitor you prefer. If you work with numbers, for example, you may want the sharpest monitor; if you work with scanned photos, you may need the monitor with the best color quality. Here's what we found.

Brightness. Looking at a dim screen over long periods can place undue stress on your eyes. Thus, it's wise to choose a monitor that's sufficiently bright. You should also make sure the monitor is even brighter than you need — dimness creeps up on monitors as CRTs age over the years, like a receding hairline.

All the monitors we tested offered adequate brightness for most office environments. The AppleVision 1710AV and the Philips Brilliance 15A scored the highest, providing enough brightness to last well into their golden years. Our testers and editors also noted that despite other image flaws, these monitors stood out from their competitors; in general, people have a natural preference for bright screen displays. In comparison, the Philips 17B, which offered the least brightness, proved disappointing and dim.

Sharpness. People who spend most of their day slaving over spreadsheets or staring at word-processing documents will want a monitor that offers crisp text and clean lines. To evaluate screen sharpness, we measured the contrast between adjacent single-pixel-wide black and white lines. The Nokia 447W scored the highest, by a nose, in terms of crisp screen images.

Only the sweet-sounding AppleVision 1710AV and the Philips Brilliance 15A produced unacceptable scores in this test. In each case, text and lines appeared noticeably more blurry than they did on the other monitors. Blurriness has plagued many of Apple's monitors — and the problem is still evident on the AppleVision 1710AV.

Convergence. The sharp, colorful images that pop up on your monitor are the result of electron beams accurately lighting up the red, green, and blue phosphors on the inside of the screen. If these electron beams do not nail the phosphors squarely on the head, you'll see fuzzy, off-color text and color halos rainbowing around the edges of images. Our tests measured the alignment (known as convergence) of these electron beams. Although both the IBM 17S/S and the Philips Brilliance 15A had subpar convergence levels, we noticed only the slightest differences between these monitors and the top-scoring Philips 17B. Most monitors, unfortunately, do not have convergence-correction capabilities.

Color Quality. You don't have to be a graphics guru to appreciate highquality color. Even inexpensive CD-ROM titles such as Passage to Vietnam or games such as DOOM and Buried in Time sport stellar graphics and vivid, photo-realistic images. If you want the most from your multimedia monitor, don't settle for washed-out colors.

We tested each monitor for color purity, range, and uniformity of brightness across the screen. Imperfections in any of these qualities can result in weak colors, limited hues, or a dirty-looking screen. The AppleVision 1710AV and the ViewSonic 17GA scored slightly higher than the rest of the group in these tests, but the color quality of all the monitors was acceptable. Even when we viewed color quality subjectively, it was difficult to pick out any favorites from the mix, although the AppleVision 1710AV garnered praise for its vivid colors and the ViewSonic 17GA earned points for its realistic hues.

#### THE PERFECT ALTERNATIVE / the third option

THE IDEA OF AN ALL-IN-ONE, space-saving multimedia monitor is appealing, but you love the monitor you have. What do you do? One option is to check out the Sony CSS-B100 speaker system (\$99.95 list), which is designed to fit underneath your monitor.

The lightweight set of full-range audio speakers fits below any 17-inch or smaller monitor. Sliding-bar tuners located between the two front-mounted speakers let you adjust the volume or pump up the bass. In order to obtain a full, rich sound, however, you'll want to keep the bass boosted at all times. (Lowering the bass results in a flat, weak sound that's hardly better than what comes out of your Mac.)

With the volume turned up and the bass maxed out, the Sony speakers prove comparable in sound quality to most of the low-cost personal speakers currently being manufactured for use with computers. The Sony CSS-B100s also compete with personal speakers for features. They ship with all the necessary cables, and the front-panel input ports make hooking up headphones, a microphone, or an additional CD player a breeze. You can reach Sony at 800-352-7669

or 408-432-0190.



Other vendors, such as NEC, have also realized the value of space-saving sound systems and will offer similar below-the-base speakers this fall. As sound quality improves and desk space lessens, these stackable speakers may become the perfect audiovisual alternative for tight spaces.

#### EXTRAS AND ERGONOMICS

You might not buy a car solely because it has dual air bags, but the extras that come with a product can, and should, influence your final purchasing decision. Computer monitors are no different. We put together a wish list of features we look for in a top-notch multimedia monitor and then checked to see how each monitor matched up. Here's the scoop:

Resolution. All the monitors support resolutions of 640 x 480 pixels, 832 x 624 pixels, and 1,024 x 768 pixels. Also, the AppleVision 1710AV, IBM 17S/S, and Nokia 447W offer a maximum resolution of 1,280 x 1,024 pixels, which is handy when you need to view large chunks of data. (You need a third-party video card to drive the monitors at this resolution, however.)

Image Controls. All the monitors except for the Philips models offer digital on-screen controls that you manipulate via a set of four or more buttons on the front of the monitor. The Philips monitors take the minimalist approach, by offering analog brightness and contrast knobs in addition to several basic on-screen controls. Some users may prefer analog controls, because accessing them is quick and adjustments are intuitive, but digital on-screen controls offer more fine-tuning options and give you better visual feedback on your adjustments. Many digital controls additionally allow you to revert to the factory settings with a mouse click, making experimentation less risky for users unfamiliar with the more obscure manipulations.

All the monitors have brightness and contrast controls (digital or analog) as well as degaussing and pincushioning adjustments. Pincushioning can occur after you switch resolutions, making controls a necessity. Most monitors include an additional 10 to 15 onscreen digital controls that, for example, let you center an image vertically or horizontally or rotate it. Most also allow you to set the color temperature. You may not *need* all these fine-tuning features, but they can prove useful, especially as your monitor ages or if it is jostled in a move.

The AppleVision 1710AV's controls were our favorites. Easy-tounderstand icons and arrows point you in the right direction as you adjust contrast and brightness, basic geometry, and color temperature. Although the IBM 17S/S, Nokia 447W, Panasonic PanaMedia 17, and ViewSonic 17GA also offer an impressive array of digital onscreen controls, none quite equal the sophistication and simplicity of the Apple monitor's.

Audio Controls. Once again, both Philips models scraped by with the basics, offering only analog volume controls. The IBM 17S/S, the Panasonic PanaMedia 17, and the ViewSonic 17GA earn kudos for separating the mute and volume adjustments from the main onscreen control menu, making them quickly accessible. But it was again the AppleVision 1710AV that earned the highest praises, for its on-screen bass and treble tuners (speaker controls not found on the other monitors). The Apple monitor also lets you set the volume level for your headphones separately from the speaker volume.

Adapters. Most of the monitors can be used with either a Mac or a PC, and most require an adapter to hook up to the Mac. All except for the IBM 17S/S, the Panasonic PanaMedia 17, and the ViewSonic 17GA come with the proper adapters. ViewSonic and Panasonic will include an adapter free of charge, but only if you request it. To hook up an IBM 17S/S to your Macintosh, you must purchase a multiple-

#### **SOUNDING OFF** / sound quality from best to worst

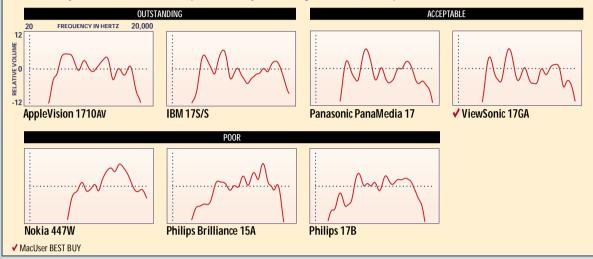
It's all in the expectations. True audiophiles may not like the sounds they hear blasting from even the best multimedia monitors. But for users who are content with sound quality that falls between that produced by the Mac's built-in speakers and a home stereo system, several of the

multimedia monitors will do quite nicely.

We tested the seven units to find out how consistently they could reproduce sound over the varying frequencies that fall within the human hearing range (20 to 20,000 hertz). When we compared our subjective ratings with the objective results, we noticed a pattern. Subjectively, we preferred those speakers that did two things well — covered a high percentage of the human hearing range (how close the start of the line in a chart is to 20 hertz and how close its end is to 20,000 hertz) and produced consistent

volume (how close the line is to the 0 level in a chart).

We've grouped the results subjectively. The volume of each speaker at 1,000 hertz, where human hearing is most sensitive, is given the value 0. The volume at all other frequencies is shown relative to that value.



resolution adapter such as the Liberty Adapter (\$39.95 list), from Enhance Cable Technology (800-717-8757 or 408-232-0200).

Built-in Extras. As multimedia continues to evolve, the definition of multimedia monitors will expand to include more than just builtin speakers. The AppleVision 1710AV, IBM 17S/S, Nokia 447W, Panasonic PanaMedia 17, and ViewSonic 17GA come with built-in microphones that enable you to record sounds and that facilitate teleconferencing. The IBM 17S/S even includes a video-camera compartment on the top front that allows you to hook up a camera for videoconferencing.

Warranties and Guarantees. You may be tempted to toss warranties that come with less expensive appliances, but when you're shelling out \$1,000 or more, you can't afford to be left in the lurch if the item breaks down. The IBM 17S/S, the Panasonic PanaMedia 17, and the Philips Brilliance 15A each come with an impressive, three-year warranty on parts and labor. The AppleVision 1710AV has the worst protection against product failure, with a meager, one-year partsand-labor warranty.

As for money-back guarantees, only the IBM 17S/S has a 30-day money-back offer direct from the manufacturer. Nokia and View-Sonic leave the option of providing money-back guarantees up to dealers. You should check a store's policy before purchasing one of these vendor's monitors.

Manuals and Support. Detailed manuals and toll-free support lines are useful for making sense of the myriad of on-screen controls and for troubleshooting minor glitches. The AppleVision 1710AV's 158page manual covers everything from installation to color calibration, using detailed illustrations and step-by-step instructions. An index quickly guides you to where you need to go.

The manual packaged with the Panasonic PanaMedia 17 also

supplies comprehensive instructions and clearly displays the tollfree help number for anyone with questions. On the other hand, IBM does not list a help number anywhere in its manual. The guide's small type, sterile graphics, and stilted instructions make referring to the guide unpleasant and confusing.

Each company offers toll-free tech support, although operating hours vary. Panasonic deserves recognition for its high level of customer support — it's the only company to offer around-the-clock support, seven days a week. The other companies' support lines are open only between about 7 A.M. and 8 P.M. EST — and don't even think about getting help from any company besides Panasonic if your monitor breaks down on the weekends or major holidays.

#### THE PRICE IS RIGHT

Once you've stared at the screens, jacked up the speakers, and inspected the extras, you may still be confused about which monitor to buy. You may even still be wondering whether you wouldn't be better off buying a plain-old monitor and a pair of stand-alone speakers. Frankly, we still have qualms too.

After looking at all the variables, we've found that you get more for your money with an all-in-one audiovisual package. Yet competitive shoppers may be turned off by the current limited supply. At the time of our testing, the small crop of seven multimedia monitors was small potatoes compared to the abundance of soundless monitors that appear on the scene every month. And the audiophiles among us woefully noted that if you're willing to spend upwards of \$150, you can get superb stand-alone speakers.

That said, we did find two multimedia monitors that we would be perfectly happy to have on our desks — the AppleVision 1710AV and the ViewSonic 17GA. The AppleVision 1710AV garnered high

#### **EXECUTIVE SUMMARY** / the best and worst features

What's hot and what's not — here's the place to find out where each of the monitors shines and where it doesn't. We've also included the key specifications for each monitor, statistics such as the maximum resolution and the

length of the warranty. We didn't, however, list all the standard features the monitors have in common — things such as contrast and brightness controls, antiglare treatment, and Energy Star compliance.

	LIST PRICE	ESTIMATED STREET PRICE	VITAL STATISTICS	HITS	MISSES	WARRANTY	COMPANY INFORMATION
Apple AppleVision 1710av	NA	\$1,159	17-inch Trinitron tube with a maximum resolution of 1,280 x 1,024 pixels at a 75-Hz refresh rate	Deep bass response and a bright, colorful screen. Variety of simple-to-use controls make using this monitor easy to master.	Fuzzy text and slightly blurry lines. Full-figured price tag hurts the wallet.	1 year parts and labor	Cupertino, CA 800-538-9696 408-996-1010
IBM 175/S	\$1,400	\$1,300	17-inch shadow-mask tube with a maximum resolution of 1,280 x 1,024 pixels at a 75-Hz refresh rate	Easy-to-use digital on-screen controls; superior sound reproduction; and a bright, crisp display.	Poor convergence and a downright hefty price.	3 years parts and labor	Research Triangle Park, NC 800-772-2227 914-765-1900 800-426-3395 (fax)
Nokia 447W	\$850 (direct)	NA	17-inch shadow-mask tube with a maximum resolution of 1,280 x 1,024 pixels at a 80-Hz refresh rate	Razor-sharp lines and on-screen controls available in six languages.	Sound quality reminiscent of poor AM-radio reception.	3 years parts and labor, 2 years on CRT	Sausalito, CA 800-296-6542 415-331-6622 415-331-6211 (fax)
Panasonic PanaMedia 17	\$999	\$830	17-inch shadow-mask tube with a maximum resolution of 1,024 x 768 pixels at a 75-Hz refresh rate	Crisp text and sharp lines. Around-the-clock, toll-free support never leaves you in the lurch.	Dark display creates low contrast.	3 years parts and labor	Secaucus, NJ 800-742-8086 201-348-7000 201-392-4760 (fax)
Philips Brilliance 15A	\$599	\$500	15-inch shadow-mask tube with a maximum resolution of 1,024 x 768 pixels at a 75-Hz refresh rate	Small screen equals small price.	Scratchy, muffled audio makes silence sound good.	3 years parts and labor	Knoxville, TN 800-822-1219 615-521-4316 615-521-3210 (fax)
Philips 17B	\$899	\$800	17-inch shadow-mask tube with a maximum resolution of 1,024 x 768 pixels at a 75-Hz refresh rate	Best convergence creates pure colors.	So-so sound quality due to side-mounted speakers. Dark screen makes word processing tedious.	2 years parts and labor	Knoxville, TN 800-822-1219 615-521-4316 615-521-3210 (fax)
✓ ViewSonic 17GA	\$995	\$850	17-inch shadow-mask tube with a maximum resolution of 1,152 x 870 pixels at a 75-Hz refresh rate	Offers the most-consistent audio and image quality. Warm, realistic screen colors.	Speakers provide only minimal bass response.	3 years parts, 1 year labor	Walnut, CA 800-888-8583 909-869-7976 909-869-7958 (fax)
✓ MacUser BEST BUY							

honors, for its full range of sound; extensive controls; and bright, vivid images. But at an estimated street price of \$1,159, it may be too expensive for some budgets.

The ViewSonic 17GA, however, receives our BEST BUY rating. This monitor performed solidly in all of our testing categories, and its screen images displayed warm, realistic color. And with an

estimated street price of \$850, it's definitely priced right. After all, these multimedia monitors are still best suited for users who don't want to pay the high price associated with high end.

Nikki Echler is a *MacUser* assistant editor. Associate lab director Nathan Garcia managed the testing for this report.

# **QUICK**



## The Coolest-Looking Monitor Ever • A Revamped Workgroup Printer • Compact Hard Drives

ot since the days when the Maytag repairman sat forlornly by the phone waiting for a service call has product support — or the lack thereof — created such concern. Despite improved product quality, more and more users want to be reassured that someone will be there to answer questions and replace parts when something goes awry. Vendors, however, aren't always clear about whom to call in your time of need or even what parts they'll replace under warranty.

Before you buy expensive hardware, pore over the warranty to find out exactly what it says. Many vendors offer varying combinations of coverage to reduce costs. For example, a three-year parts-and-labor warranty for a monitor may

not include the picture tube, which is the most expensive item to replace.

To clear up some of this confusion, from now on, Quick Labs' warranty listing will represent the shortest length of time covered by any component of the warranty. Even though a company may cover parts and labor for three years, if the CRT on a monitor is covered only for one year, we will list the warranty as being for one year. By reducing the warranty to its lowest common denominator, we're trying to make you aware of exactly how much "free time" you have with your hardware.

Also new this month: Quick Labs goes online. Check out "MacUser/ZMac Utility of the Month" in this month's New on the Menu for more details.



#### ONE FLEXIBLE PRINTER

The QMS 1660E has been shipping since January 1995, but we decided to test it this month, for two reasons. One is pragmatic — vendors didn't ship any brand-new monochrome printers this month. The other is more practical: QMS just began shipping the 1660E in a new configuration, with 48 MB of RAM instead of the original 16 MB. The extra memory boosts the printer's price by about \$2,000, to roughly \$6,000, but unlike the lower-RAM configuration, which topped out at a resolution of 600 x 600 dpi, 48 MB provides enough imaging power for a workgroup to

print handsome, full-bleed 11-x-17-inch documents at 1,200 x 1,200 dpi.

Text output from the 1660E was outstanding, as we'd expect from a 1,200-dpi laser printer; line art was also excellent. Photographic images, although acceptable for most general-purpose business documents, had some banding along the images' vertical axes — regardless of the images' page orientation.

The 1660E's output speed for our test documents, which were all standard letter-sized pages, was comparable to that of other workgroup workhorses we've tested in recent

months. The 1660E is also flexible enough for most work settings — its RJ-45 connector plugs into any Ethernet network easily; it ships with drivers and software for Windows, OS/2, and UNIX as well as for the Mac OS; and it supports all standard network protocols.

The 1660E comes standard with a letter-sized paper tray that holds 250 sheets and a second 11-x-17-inch tray that can hold paper, transparencies, or envelopes. QMS sells extra trays that hold 250 sheets or 500 sheets, in both 11-x-17-inch and 8.5-x-11-inch sizes.

REVIEWER / JIM SHATZ-AKIN TESTING / JIM GALBRAITH



#### SIX SPACIOUS HARD DRIVES

Big drives, small drives: We tested a few of each this month. The compact FWB Hammer PE 520 and Hammer PE 1000FMF (pictured) are ideal for desks that are tight on space. Each drive has a Quantum Fireball mechanism, and each comes with FWB's Hard Disk ToolKit software, a combination that makes them fast performers for their respective capacity classes. Hard Disk ToolKit sports a rich set of features for users

who want options for formatting, trouble-shooting, and tuning their drive.

The APS MS 1 GB sports a Micropolis mechanism housed in a compact case. The Cutting Edge Diplomat Q850 has a supersmall, easily toted case. Its power supply is external — handy if you need to replace it. Unfortunately, we found Cutting Edge's tech support unresponsive.

If you need a high-capacity drive, check out the Mirror 4.0 GB or the PLI Infinity 4.0 GB. Each has a more traditional, full-sized case, and each is speedy — in all, a competent duo.

We tested drive speed by using MacBench 2.0's Disk Mix test. The results are relative to that of a 250-MB Quantum IDE drive in a Quadra 630, which has a score of 10.

REVIEWER / ROMAN LOYOLA TESTING / KRISTINA DE NIKE

+/OUTSTANDING ● /ACCEPTABLE -/POOR	ESTIMATED STREET PRI	FORMATTED CE CAPACITY	PRICE PER MEGABYT	R WARRANTY E	CASE	SOFWARE/ MANUALS	SUPPORT	COMMENTS	MacBench 2.0 Disk	Mix Score BETTER
\$\$\$\$ APS MS 1 GB	\$649	999.5 MB	\$.65	5 years	+	•	+	Great case, great warranty. An all-around good bargain.		
FWB Hammer PE 1000FMF	\$642	1,039.8 MB	\$.62	2 years	•	+	+	Compact case. Excellent software for tweaking settings.		
FWB Hammer PE 520	\$439	517.8 MB	\$.85	2 years	•	+	+	We like it, but 500-MB drives are no longer value leaders.		_
Mirror 4.0 GB	\$1,299	4,103.0 MB	\$.32	5 years	•	•	•	Has a traditional, full-sized case. Fast, but a tad noisy.		
Cutting Edge Diplomat Q850	\$299	808.5 MB	\$.37	2 years	•	•	-	Teeny, tiny case — cute even. But we're still waiting for tech support.		
PLI Infinity 4.0 GB	\$1,499	4,103.1 MB	\$.37	2 years	•	-	•	Nothing remarkable, but it works just fine — and fast.		
LISTING IS ALPHABETICAL WITHIN GROUPS	OF EQUAL MO	USE RATINGS.		•				·	0 5	1



#### FIVE FINE MONITORS

A clean, sharp screen image and a wide array of controls make Portrait Display Labs' rotating monitor, the Pivot 1700 (pictured), more than just a marketing gimmick. By physically turning this sturdy monitor, you can view images in either portrait or landscape mode. After you flip the monitor, simply click your mouse, and the screen redraws, placing icons and open windows in their correct positions. The monitor can double as a conversation piece, thanks to its pattern of ventilation holes and its curves.

Substituting sensationalism for simplicity,

the ViewSonic 17PS is a high-quality display system with easy-to-use controls. Digital front-panel buttons control an on-screen menu that lets you choose among 19 image adjustments. The LG Electronics Goldstar 2010 offers similar, but fewer, on-screen options through flimsy front-panel controls.

The PowerMax PM17TE+ and the ArtMedia TG1882 twins have the same box design and offer identical screen-geometry and image adjustments. To use the controls, however, you must be part contortionist — for example, to activate the default settings, you must fiddle

with a combination of buttons while pushing in the reset button with a ballpoint pen. If you're willing to sacrifice user-friendly controls, you'll find that either model is a fine choice.

The image-quality scores reflect the results of our tests for image sharpness, focus, brightness, uniformity, pincushioning, color range, color accuracy, and vibrancy. Maintaining focus and sharpness is more difficult on larger monitors, so 20-inch monitors tend to score lower than smaller models. A score of 1.0 is considered acceptable.

REVIEWER / NIKKI ECHLER TESTING / MARTIN WONG

<b>+</b> / 0U		ESTIMATED	SCREEN	MAXIMUM	WARRANTY	MANUALS SUPPOR	CONTROLS	COMMENTS	IMAGE-QUALITY SCORE	
		• • • • • • • • • • • • • • • • • • • •	SIZE	RESOLUTION					B	BETTER
<b>\$\$\$</b> \$	Portrait Display Labs Pivot 1700	\$995	17 in.	1,280 x 1,024 pixels	3 years	+ ●	•	Space-age case holds ace performer.		
$\frac{1}{3}$ $\frac{1}{3}$ $\frac{1}{2}$	ArtMedia TG1882	\$999	17 in.	1,600 x 1,200 pixels	1 year	- •	•	Straight-A screen quality but awkward controls.		
$\frac{1}{3}$ $\frac{1}{3}$ $\frac{1}{2}$	PowerMax PM17TE+	\$999	17 in.	1,600 x 1,280 pixels	3 years	- +	•	Sharp, bright screen images make up for low-end controls.		
$\frac{1}{3}$ $\frac{1}{3}$ $\frac{1}{2}$	ViewSonic 17PS	\$995	17 in.	1,600 x 1,280 pixels	1 year	+ ●	+	Large cast of on-screen controls and a decent display.		
<b>\$</b> \$\$	LG Electronics Goldstar 2010	\$1,599	20 in.	1,600 x 1,280 pixels	2 years	• •	•	Average attributes at a high price.	10	
HISTIN	C IS ALPHARETICAL WITHIN CROUPS	OF FOUAL MOI	ISE DATIN	ics					0 1.0	1.6

GET INFO / APS Technologies 816-483-1600 ArtMedia 408-980-8988 Cutting Edge 619-667-7888 FWB 415-833-4616 LG Electronics 201-816-2000 Mirror Technologies 612-830-1549 Pcl 612-830-1549 Portrait Display Labs 510-227-2700 PowerMax 503-232-9903 QMS 334-633-4300 ViewSonic 909-869-7976

# **DTP & GRAPHICS**

## Reach Out and Retouch Someone

#### Telepaint with Painter 4, animate with Dabbler 2.

MIMICKING A MASTER MOSAICIST and imitating a Disney animator are now possible with Fractal Design's Painter 4 and Dabbler 2. The latest version of Painter also adds the ability to collaborate with other artists over the Internet. Dabbler 2 gives novice artists new animated tutors and tools for creating QuickTime animations. Painter 4. The natural-media paint program has long offered brushes that imitate pencils or oils, but now it creates mosaic tile work too. Instead of being a simple filter that breaks up an image into little boxes, Painter's new Mosaic brush lets you paint with colored squares, controlling the tile size and grout width as you go. For a more realistic look, the mosaic's shapes respond to adjacent tiles by automatically adjusting their position within the image.

Speaking of shapes, Fractal expands Painter's Bézier capabilities with tools for drawing basic shapes and editing Bézier lines.

> Painter even anti-aliases the shapes so they're easier on the eyes.

> > Telecommuting frees users from the office shackles, and now Fractal gives us "telepainting," which lets users collaborate on a piece of art, even over the Internet. This means that a Painter user on a Mac can host other artists using any version of Painter on any platform with AppleTalk, IPX, or TCP/IP

network protocols. Think locally, paint globally. \$499.

**Dabbler 2.** Novice artists not ready for telepainting or Mosaic brushes can learn more about animation by using Dabbler 2. This entry-level paint program gives you nearly two hours of new QuickTime-based tutorials on an included CD-ROM.

Dabbler's Tutors reveal the basics of drawing cartoon-style pictures and animations. Because a Tutor plays in a floating window

next to the Dabbler canvas, vou can stop it at any time to practice what you've learned. The animation Tutor includes rich material from former Disney animator Preston Blair.

Animation is integral to Dabbler's new "flipbook" feature. Like



Painter 3, Dabbler 2 lets users paint frame-by-frame animations with controls for onion-skinning — drawing on successive transparent layers — and fast-forwarding and rewinding flipbooks. You can print the animations as a series of images to cut and staple into an actual flipbook. To help you get started, Dabbler 2 also includes more than 100 paper textures, hundreds of stencil shapes such as map outlines, and character fonts from Image Club. \$69. Upgrade from 1.0, \$29. 408-688-5300. / Sean J. Safreed

#### **ELECTRONIC PUBLISHING /**

### **Adobe Acrobat Strikes Back**

IT'S NOT A MAJOR UPGRADE, but users of PowerPC-based computers will find Adobe Acrobat 2.1 to be an incredible improvement on version 2.0, for one simple reason: The free Acrobat Reader and the \$195 Acrobat Exchange are finally PowerPC-native. Also new to version 1.2 of Reader (available online from Adobe) is Acrobat WebLink, which extends Acrobat's hyperlinks to the Internet — click on an Internet link, and Acrobat will automatically launch a Web browser or FTP client to take you to the appropriate corner of the Net.


With version 2.1, Adobe is also finally offering a Mac version of Acrobat Catalog (\$500; included with the \$1,595 Acrobat for Workgroups), a utility that was previously available only for Windows and that is used for creating full-text-search indexes. And although users previously had to buy a copy of Acrobat Exchange in order to perform full-text searches, Adobe is now offering a tool kit for CD-ROM developers that will enable searching in Acrobat Reader. Upgrade from Exchange 2.1, \$29; upgrade from Acrobat for Workgroups 2.1, \$199, 800-833-6687 or 415-961-4400, / Jason Snell

### ScanVec's Paper Tracing

A PLETHORA OF illustration packages doesn't stop artists from drawing on paper and then scanning sketches to get a digital duplicate. But converting the bitmapped image into PostScript line art doesn't always go smoothly. ScanVec's Tracer makes conversion more accurate, with unique edit-

Like other tracing packages such as Adobe Streamline, Tracer lets you specify whether to follow a bitmapped image's outline, trace its centerline, or use a combination of the two methods. Tracer converts only black-and-white PICT or TIFF images into EPS format for importing into illustration or page-layout applications. Other export formats are HP-GL and DXF.

Unique to Tracer are custom



conversion tools that eliminate the tedious editing of Bézier control points. To create smooth curves, you can set two points and Tracer automatically fits a Bézier line between them, according to the bitmap. The corner tool squares off rounded joins, and any irregular blob can instantly become a perfect circle. \$795. 508-694-9488. / SJS

# Mitsubishi Dye-Subs Let It Bleed

IF YOU'RE GOING TO PAY for an expensive dye-sub printer, why not buy one that can print page spreads at full size with color bleeds? Mitsubishi's new DiamondScript I (a.k.a. the S6600-40U) allows you to print images of up to 11.92 x 17.17 inches at resolutions as high as 300 x 600 dpi.

Unlike Mitsubishi's previous tabloid-capable dye-sub, the DiamondScript I includes an Adobe PostScript Level 2

controller and supports Apple's ColorSync color-matching standard. Priced at \$14,995, this new model ships with 24 MB of RAM, so you can start printing right out of the box. A 260-MB internal hard drive serves as a print spooler and stores frequently downloaded fonts. Parallel, serial, and LocalTalk connections are included, and EtherTalk is a \$990 option.

It accepts four paper sizes — letter, legal, tabloid, and wide tabloid — and uses monochrome. three-color, or four-color ribbons. 800-843-2515 or 714-220-2500. / Pamela Pfiffner

### Plug-ins Meld Illustrator, Photoshop

CROSSING THE BOUNDARIES between bitmapped and vector graphics, Extensis' DrawTools and Human Software's Medley bring creative tools found in image-editing packages to Adobe Illustrator and Macromedia FreeHand. Or if trying to correct the colors in a bitmapped image has you stumped, try Intellihance 2.0, also from Extensis.

DrawTools. Formerly from Scarlett Graphixx, this set of integrated plug-ins sports a new interface and includes modules that can reshape, color-correct, and precisely move objects in Adobe Illustrator or Macromedia FreeHand. The Shape module can wrap vector artwork around a variety of user-definable 3-D shapes à la Adobe Dimensions. In FreeHand, the shape tools work interactively, so you can position 3-D shapes within the work space rather than using a clumsy modal dialog box.

The DrawTools Color module provides vector artists with a number of the colorcorrection options available in Adobe Photoshop, including gamma-curve edit-

ing, color-to-grayscale conversion, and duotone generation. \$149.503-274-2020.

Intellihance 2.0. New to the

Extensis lineup is Intellihance 2.0, formerly from DPA Software. The original filter distilled the arcane control dialog boxes in Photoshop into simple menu choices. Version 2.0 of this Photoshop plug-in offers a revamped interface; before-and-after image previews; and easier-to-use slider controls for tweaking the tone, saturation, and sharpness of images. \$149.

Medley. Human Software takes the powerful masking and layering functions available in its AutoMask Photoshop plug-in and puts them into Medley, a plug-in that works with Illustrator and FreeHand. Like AutoMask, Medley can quickly composite up to 64 RGB or CMYK images, using a variety of blending modes. Medley also has interactive masking brushes for creating soft feathered areas and simple drop shadows. The plug-in requires just 8 MB of RAM, and its images can be more than 100 MB in size, thanks to the proxy-based preview. The final result is an EPS file placed in Illustrator or FreeHand. \$199. After January 1, \$295. 408-399-0057. / SJS



#### FINE PRINT

#### Photoshop by the Book

SOME SAY you can never be too rich or too thin or have too many books on Adobe Photoshop. And judging by the Photoshop tomes flooding our office, we'd tend to disagree. Separating the wheat from the chaff can be tricky. Here are a few titles on which we've come to rely. \* If you spend lots of time in Photoshop color-correcting images and preparing them for print, then you want Real World Photoshop 3: Industrial-Strength Production Techniques. Just

Real World Photoshop

published by Peachpit Press and written by David Blatner and MacUser contributing editor Bruce Fraser, this exhaustive look at how Photoshop really works fearlessly delves into gamma, white point, black

point, tonal curves, and so on. It also covers such mainstream areas as how to get great scans with Photoshop and your desktop scanner. \$35. 800-283-9444 or 510-548-4393. \* Photoshop is famous for its fancy filters and special effects. For those who want to see Photoshop artists in action, there's The Photoshop 3 Wow! Book, newly revised by Linnea Dayton and Jack Davis (Peachpit Press). Richly illustrated with step-by-step techniques, it will inspire and amaze you — who knew there were such, um, diverse talents out there? \$40. And if you want to try your hand at special-effects wizardry, take a look at Photoshop Filter Finesse, which lets you follow along with accomplished digital artist Bill Niffenegger as he plays with scores of interesting techniques. Random House. \$45.800-733-3000 or 212-751-2600. \*\* Two bookshelf mainstays are Photoshop 3 for Macintosh: Visual Quickstart Guide, by Elaine Weinmann and Peter Lourekas (Peachpit again), a kind of Cliff's Notes for Photoshop (\$20) and Advanced Adobe Photoshop: Classroom in a Book, the official training book from Adobe Systems, with a CD-ROM of sample images. A beginner's edition is also available. \$50. Distributed by Macmillan. 800-428-5331 or 317-581-3535. ★ We've only skimmed Photoshop Artistry: A Master Class for Photographers and Artists, by Barry Haynes and Wendy Crumpler (Sybex), but this book of hands-on exercises looks promising. \$50. 800-227-2346 or 510-523-8233.

And the list goes on . . . . / PP

**GIFT GUIDE / BY PAMELA PFIFFNER** 

# **Favorite Things**

Brown-paper packages tied up with string may satisfy some people, but what delights desktop publishers and graphic artists? Here's our guide to DTP holiday giving.

**HO HO HUM.** The holiday season is here, filling us with the anxiety of finding The Perfect Gift. Never fear: We've put together a shopping list to please the graphic artists and desktop publishers on your holiday gift list.

Start your shopping with a trip to the mall — the font mall, that is. Open up the beautifully designed *Precision Type Font Reference* Guide (\$40), and pick a handful of fonts from mainstream stores such as Adobe Systems, Monotype Typography, and ITC or from designer boutiques such as The Font Bureau, T-26, Carter & Cone. Better yet, Precision Type offers font gift certificates ranging in value from \$25 to \$250, so your DTP pals can choose their own. 800-248-3668 or 516-543-3636. Another source of innovative type is FontShop International, which specializes in cutting-edge design with a European flair. Its sleek catalog, FontBook (\$39), is a gift in itself. 800-897-3872 or 312-360-1990. The new AgfaType Creative Alliance offers exclusive fonts (not sold in stores!) designed by a who's who of contemporary type designers. Call for its free AgfaType Catalog. 800-424-8963 or 508-658-5600.

If selecting fonts for a finicky friend is too daunting, slip the **Bitstream MasterWorks** font collection under the tree. This CD-ROM contains 200 of Bitstream's best-selling fonts in PostScript as well as TrueType format. \$399. 800-522-3668 or 617-497-

6222. For fun display type, there's
Image Club Graphics'
LetterPress Special Edition CD-ROM of 160

PostScript fonts, including 20 picture fonts. \$449.800-661-9410 or 403-262-8008.

Compact discs are a holiday classic, but instead of getting the new Oasis CD, opt for a CD-ROM of photographic images or clip art that has a bit more snap and crackle than utilitarian images of busy executives or brilliant sunsets. For example, we like the playful black-and-white Retro Americana (\$299) collection of stock photos, from PhotoDisc. For unique objects that can be plopped into any image, try PhotoDisc's Retro Relics (\$149), Architectural Elements (\$149), or any volume from PhotoDisc's eight-disc CMCD object library of visual symbols, \$159 each, 800-528-3472 or 206-441-9355. The Classic Photographic Image **Objects** library — photos of movie props from Hollywood — is a riot, especially the new Classic Nostalgic Memorabilia collection. \$70. 800-370-2746 or 818-564-8106.

A pioneer of the retro revival, CSA Design sells a whopping two-pound hardcover catalog (\$50) of its distinctive line-art images. Each of the 7,777 images is copyrighted, so you have to pay a fee to use them, but it's a great source of inspiration. Better yet, order the CSA Archive CD-ROM of 100 copyright-free images (\$95). Even better still, dress your desk with neato retro accessories — such as face-changing magnets

(\$20), canned 3-D "clip art," cheeky wristwatches (\$69), Slacks cologne that lets you "smell like your Dad" (\$35), and even actual coffee tables (\$185) bearing CSA's '50s style line art — from the CSA Archive Collection. 612-339-1263.



For the gift that keeps on giving, sign your friends up for a subscription to Art Parts, an eclectic collection of EPS line art with the look of hand-drawn sketches. Each subscription (\$40 per month) comes with the official Art Parts beanie and with Regular Joe the Font. Two "CD-RONs" are also available for \$400 each. 714-771-6754. For the complete Art Parts experience, throw in the delightfully illustrated *A Day with Biff*, a book created entirely of Art Parts and designed by Ron and Joe, the noggins behind Art Parts. The book comes with a sampler disc. \$25. Peachpit Press, 510-548-4393.

Ah, yes, books. Like Tinker Toys or Erector Sets, how-to books make great gifts — we highly recommend *How Desktop Publishing Works* (\$25), by yours truly. ZD Press, 800-688-0448 or 510-601-2000. But the image-conscious may prefer trendy design





books such as A Blip in the Continuum, DTP maven Robin Williams' book on grunge typography, from Peachpit Press. A disc with 22 cutting-edge fonts is included. \$23. Another possibility is *Emigre (The Book)*: Graphic Design into the Digital Realm. For more than ten years, Zuzanna Licko, Rudy VanderLans, and the rest of the gang at Emigre have pushed the envelope in terms of Mac-generated graphic design, with their eponymous quarterly magazine, which incorporates Licko's original fonts (for sale from Emigre) and provocative essays on graphic design. This deluxe, signed, slipcased retrospective of their work comes with a music CD. \$50. 800-944-9021 or 916-451-4344.

#### The Hard Stuff

Remember the thrill of receiving a Polaroid Swinger or, for you younger types, your first Sony WatchMan? This year's equivalent is the Casio QV-10 LCD Digital Camera. We've raved about this sexy little toy before (see "Photo Opportunities," November '95, page 82); it's just the thing for the guy or gal who has to have the latest cool gadget. \$999.800-962-2746 or 201-361-5400.

Most people think that a color printer is out of reach, but now there are options available for most budgets. For less than \$400, you can give the print publisher in your life a personal photo studio, with the Fargo FotoFun! dye-sublimation printer. This little number produces photo-realistic prints the size of 4-x-6-inch snapshots from the local Fotomat. An optional \$30 kit enables you to make four photo mugs — perfect for next year's gift giving .800-327-4622 or 612-941-9470.

For printing layouts, flyers, invitations, and so on, you'll want to give a more versatile printer. The \$400 Apple Color StyleWriter 2400 (800-538-9696 or 408-996-1010) and the \$500 Hewlett-Packard DeskWriter 660C (800-752-0900) offer high-quality inkjet

printing at rock-bottom prices. Throw in GDT Softworks' StyleScript 2.0, software that transforms the 2400 into a PostScript printer, for just \$149.604-291-9121.

Wrapping up a pen as a gift sounds like something Great-Uncle Ernie might do, but not when it's a Wacom Erasing UltraPen for the Wacom ArtPad II and ArtZ II graphic tablets. Sold separately for \$90 or bundled with a tablet (prices start at \$175), the pen acts as if it had a real eraser when used with software that supports it. 206-750-8882. If you're new to the world of pressuresensitive pens and natural-media software. Fractal Design Dabbler (\$69) is a great product to start with. Dabbler provides many of the natural-media brushes and paper textures of its big brother, Painter, including support for the Erasing UltraPen, but Dabbler's interface is easier to use. For a truly great deal, you can buy the Dabbler/ ArtPad II bundle, which includes software, tablet, and erasing pen for just \$190.800-297-2665 or 408-688-5300.

The desktop publishers on your list already have QuarkXPress; Macromedia Free-

Hand; and Adobe Page-Maker, Photoshop, and Illustrator — if they don't, remedy that, pronto — but the holidays are an opportunity to give them software they wouldn't ordinarily buy themselves. KPT Brvce, from HSC Software, is a fascinating program that allows you to render incredibly beautiful photo-realistic landscapes for use in page-layout and multimedia projects. \$199. 805-566-6200. You can

round out the package with Susan Kitchens' *The KPT Bryce Book*, from Addison-Wesley. \$40. 617-944-3700. And for devotees of the cult of Photoshop guru Kai Krause, there is always Nick Clarke's *Kai's* 

**Power Tools: The Illustrated Guide** (\$40), also from Addison-Wesley.

Two fail-safe gifts: a higher-capacity hard drive and a handful of RAM. OK, so they're the digital equivalent of getting underwear and socks from Aunt Edna, but every desktop publisher needs them. Gigabyte hard drives cost less than \$500 — check out our monthly Quick Labs feature for our picks of the latest models. However, even an extra 365 MB of storage (about \$200 mail-order) will be greatly appreciated. To top it off, toss a fistful of SIMMs (or DIMMs, for the new PCI-based Power Macs) into the toe of a Christmas stocking, and watch any Photoshop user grin.

#### **Bits and Pieces**

Pamper them with paper — laser stock that makes even bad news look good. IdeaArt features only recycled papers with soy-ink imprints. The company's sampler pack includes a selection of paper, envelopes, labels, postcards, and so on for \$20. You can order a catalog by calling 800-433-2278 or 615-889-4989.

When price is no object, seek out the Arts and Crafts-style furniture from Green Design Furniture. Made of North American cherry wood, a computer desk with a keyboard tray (\$2,140), a printer stand (\$695), and a bookcase (\$1,190) assemble in minutes, without requiring tools. "Sets up faster than your computer," according to the company. 800-853-4234 or 207-

775-4234. Computers don't replace everything in the publishing process. Put together a grab bag of publishing essentials, all available at local art stores: a loupe for examining images closeup, a pica ruler, and a proportion wheel. Toss in new Pantone swatch books. \$32 to \$195 each. 201-935-5500. Finally, give your high-tech friends some historical perspective. The renowned McKenzie & Harris type foundry sells real metal type in a variety of designs — such as Centaur, Futura, Stymie, and Century — and in sizes ranging from 6-point to 72point. Prices are \$15 per pound. The minimum order is \$25.415-777-0716.

Executive Editor Pamela Pfiffner can do without The Sound of Music, but she does like whiskers on kittens.



GRAPHICS HOW-TO / BY JANET ASHFORD


# Screening Back Making transparent overlays is easy in Illustrator


and FreeHand; just copy and desaturate.

**CREATING CONTRAST** between graphic elements sets items apart and increases the impact of your message, and this is especially important for type. Outlining text with a contrasting color or placing black text over a lightened area (called a screened background) increases readability.


Screening a background is easy to do in Adobe Photoshop, but now you can achieve the same effect by using the Desaturate command in PostScript illustration programs such as Adobe Illustrator 5.5 and Macromedia FreeHand 5.0. Using Illustrator 5.5, I employed this technique to create a panel that sets off the type for a wine label.

Janet Ashford is the coauthor, with Linnea Dayton, of Adobe Illustrator: A Visual Guide for the Mac (Graphic-sha/Addison-Wesley, 1995).






1. Preparing the image. The background image is an original photograph of the Mendocino, California, coast (a). I scanned the image into Photoshop; converted it to grayscale (Mode: Grayscale); and posterized it (Image: Map: Posterize), with a Levels setting of 4, so that it contained only four gray tones (b).



2. Converting to PostScript. Opening the file in Adobe Streamline, I autotraced the scan by using the Outline mode (File: Convert) and saved the resulting file in Illustrator EPS format. In Illustrator, I filled each region with a custom color by selecting all the gray regions (Filter: Select: Same Fill Color) and changing the color in the Paint Styles palette. Streamline can convert color bitmapped images into color EPS files by selecting the most prevalent colors in the image, but I preferred to create a custom color palette.



3. Making the screen. To create the screened background, I first copied the art (Edit: Copy) and pasted it in front of the original (Edit: Paste In Front) so that the two were exactly aligned. I then moved the copy to a new layer (Layers Palette: New Layer). With the objects still selected, I applied the Desaturate filter (Filter: Colors: Desaturate) several times to lighten the image. To create the panel, I positioned an oval over the lightened copy and masked the copy into the oval shape (Objects: Masks: Make). The oval shape falls over the original art, lightening the area and providing plenty of contrast.



4. Applying the type. After using the Desaturate filter, I adjusted the white shapes in the oval area (Filter: Select: Same Fill Color) by adding a pale-green fill (10% cyan and yellow) to the shapes. I then added black type over the panel and a black border with pale-green type at the top (see the finished piece).

**EXPERT TIPS / BY BOB SCHAFFEL AND CHUCK WEGER** 



## All We Want for Business . . .

is our two font geeks. What we want for the holidays can't be wrapped up with a bow. Here's our wish list.

# IN THIS SEASON OF GIVING, we want to propose a few things (in no particular order) that might better the desktop-publishing industry and thereby make our holidays — and our jobs — merry and bright.

Afont-management system that works. After ten years of desktop publishing, we're still struggling with issues of displaying and printing documents properly. Adobe Type Manager takes care of simulating type onscreen when fonts required by the document are missing (as long as they're not symbol or pi fonts). But when printing, we don't want fonts that approximate the real thing — we want the actual real thing. We would like a utility (or system software) that's not only capable of interrogating the document for font requirements but also smart enough to find and install the missing fonts automatically.

Simple systems. Although we think there are numerous useful extensions, we want a system that doesn't require a lot of third-party stuff to achieve basic functionality. Come to think of it, maybe that's what everyone at Apple is calling Copland.

Better testing. Here's a revolutionary idea! How about more interoperability testing by vendors before they drop their products into the marketplace? It's really difficult for publishers to make any money when they're engaged in a never ending industrywide betatest program.

Database management. As more and more data is converted from traditional materials into digital form and as original digital work mushrooms, we need databases that fit our work flow. The trouble is that most people think of a database as a warehouse for files. That seems a bit shortsighted to us. We need to rethink how data is broken down before

it is "checked in" to the database. Instead of organizing databases around primitive field types, why not use databases to store

decision sequences that drive the work flow? The result would be more production flexibility and greater data longevity, allowing for real "repurposing" of content.

Anything other than HTML. Because we are now repurposing our data for electronic content deliv-

ery, we'd like to see an authoring language for the Internet that doesn't look like warmed-over typewriting. In its current version, HTML has about as much pizzazz as dot-matrix printing. Of course there are some very clever HTML programmers creating exciting visual art with the tools, but most are content to produce information in HTML's usual boring format. The recent Adobe/Netscape announcements about supporting online use of Adobe Acrobat may change this dramatically. Stay tuned.

Reasonable RAM prices. Anyone want to start a philanthropic fund to rebuild the apocryphal Japanese manufacturing plant whose destruction by fire is being blamed for skyrocketing RAM prices? The cost of most chips — except RAM — is falling. While we're at it, how about designing computers

that don't have different pin configurations in each model release. In some cases, we invest more in SIMMs and DIMMs than we do in computers. It'd be nice to get longterm use out of them.

Cheap ISDN. Because robust telecommunications is becoming a must for professional publishing, it would be a nice present if the phone companies would offer ISDN for the same price as a regular phone line. In New

York City, ISDN is an operational and economic reality. In many other places around the country, though, it's not only unaffordable — it's also unattainable.

On-time delivery. Someone needs to give Apple a manufacturing schedule that allows it to actually deliver new

computers when they are announced. Building up our expectations about wonderful new machines and then making us wait 30 to 60 days until the product gets into the pipeline seems Scrooge-like.

Affordable digital cameras. How about someone taking the risk to produce a quality digital camera the rest of us can afford? We always hear that the price is high because the market for digital cameras is small. Which came first — the chicken or the egg?

Whatever you have on your shopping list, we hope that you have a healthy and happy holiday season. May the god of installations smile on your technological innovation.





# NETWORKING

Whitetree Branches from **Ethernet to ATM25** 

THE BETTER-KNOWN ATM (Asynchronous Transfer Mode) standard, ATM155, remains a backbone technology limited by high cost and marketplace uncertainty, but another ATM standard — ATM25 — is showing promise for workgroup networking. Embraced by Apple when it joined the ATM Forum, the 25-megabitper-second ATM25 standard is now supported in a workgroup-oriented hub from Whitetree (415-855-0855) that switches among ATM25 and 10BASE-T network media.

The WS3000 (\$7,795) has 12 ports, each of which can function as an ATM25 or a 10BASE-T Ethernet port, depending on the NIC (network-interface card) installed in the connected *end-station* — that is, the computer or network device at the other end of the wire. The hub detects and accommodates the appropriate media type for each port automatically and independently of the other ports.

Two network-option slots provide connectivity to other networks and switches. With Whitetree's ATM155 Network Option Module (\$1,395), the WS3000 can connect workgroups to ATM backbones. The company's Stacking Bus Module (\$1,195) lets you connect a WS3000 to other WS3000s (up to 12 can be stacked), for network expansion. The latter module will ship by year's end.

Whitetree's support of these two networking standards in one product is unique. Organizations currently using Ethernet but interested in moving to ATM25 or an ATM155 backbone can use the

Whitetree hub to split the difference while allowing both network types to coexist.

For those who plan to move up to a high-speed LAN, ATM25 can provide an attractive way to accommodate high-bandwidth applications. Because ATM25 operates in full-duplex mode (data can travel two ways simultaneously), it's faster than would appear from its rated speed — possibly even faster in practice than the 100megabit-per-second Fast Ethernet, which operates in half-duplex mode. ATM25 can also use Category 3 wiring (the dominant wiring standard until a year or two ago), whereas Fast Ethernet requires newer, Category 5 wiring. However, the high prices of ATM cards and hubs compared to those of Fast Ethernet ones will continue to inhibit ATM's growth in the marketplace. / Shelly Brisbin

**CROSS-PLATFORM APPLICATIONS /** 

## AppWare Cozies Up to Visual Basic, OpenDoc

THE DREAM OF EASILY CONSTRUCTING crossplatform applications is coming closer to fruition, as Novell (800-453-1267 or 801-429-5588) readies new versions of its AppWare development system — and as Novell and third parties issue new modules for AppWare.

AppWare lets developers choose from libraries of modules in order to build custom applications for Windows and the Mac OS. The modules — called AppWare Loadable Modules, or ALMs — can perform single functions or complex tasks, such as providing connectivity to an Oracle database or to Word-Perfect for Macintosh. Users need not have traditional programming skills, according to Novell, so the system is well suited to VARs, MIS people, and consultants charged with developing custom applications.

One of the most important AppWare


advances recently is the ALM for Visual Basic Controls (VBXes), which was included with the August release of AppWare 1.2. The free VBX ALM makes AppWare and Microsoft's Visual Basic programming language interoperable, so developers can use VBXes within AppWare without rewriting any code. Once a VBX has been dropped into the AppWare environment, it can be employed in new applications, just like the visual components in any other AppWare library.

Other recently released AppWare tool sets provide new imaging and Newton connectivity capabilities. Alta Impower Tools for Imaging (\$7,500) is a set of ALMs from Alta Technology (800-214-9100 or 801-562-1010) that developers can use to integrate scanning and image-viewing capabilities into their software. Revelar Connection Utility (\$49.95),

from Revelar (800-669-5191 or 801-485-3291), is able to give AppWaredeveloped Newton ap-

plications instant access to such functions as Newton Names, Notes, To Do items, and Dates.

Novell's current plans for AppWare include developing new AppWare-based applications as well as new versions of AppWare. The applications will bring directory access and some NetWare-management functions to the Mac. A PowerPC-native release of AppWare, scheduled for late 1995, will include full support for building and using OpenDoc parts; a Windows 95 version will also be released late this year. In addition, Novell has announced that AppWare VBX Release 2.0 will be available early next year. / Mitzi Waltz



## Dayna Spin-off Brings Cellular to PBs

A NEW PRODUCT AND A SALE of subsidiaries are the latest aftershocks following the restructuring of Dayna Communications. The company's wide-area-wireless subsidiary, newly dubbed AirGo (reachable through Dayna, at 800-531-0600 or 801-269-7200), has announced its first product, the AirGo PhoneCard System. Dayna has also sold its remote-access business.

The AirGo PhoneCard is a Type III PC Card that contains both a modem (14.4 kbps, V.32bis) and a cellular phone. Users can make voice, fax, or data calls with the integrated card, which is compatible with PowerBooks and PC laptops. Connectors on the PhoneCard support the use

of a handset, a DAA (data-access arrangement, for connecting the modem to an RJ-11 phone jack), or an external antenna (for wider reach than the integrated antenna can provide).

The AirGo PhoneCard System also includes a telephone handset of AirGo's design and AirGo Phone-Book software. The software stores contact information and can dial either the fax modem or the cellular phone.

Final pricing for the PhoneCard System was not available at press time. AirGo estimated the cost of the full package (including the PC Card, the handset, and software) at under \$1,000, and the cost of a package containing the PhoneCard, software, and a Jabra Earphone Connector (for supporting voice calls) at under \$800.

AirGo is partially funded by Dayna and uses technology developed there before the company reorganized earlier this year. In addition to splitting off the wireless subsidiary that became AirGo, the reorganization created another subsidiary that manufactured and marketed DaynaLINK remote-access servers. Dayna recently sold the remote-access subsidiary to Ascend Communications (510-769-6001), known for its WAN connectivity products. / SB



#### HIGH-SPEED DIAL-UP /

### **3Com Delivers ISDN Modems**

TELECOMMUTERS, NET SURFERS, and small offices are the intended customers for the Impact ISDN modems, from 3Com (800-638-3266 or 408-764-5000). The external, all-in-one devices include a BRI (basic-rate interface) and an NT-1 (network terminator), the two hardware components necessary for making an ISDN connection.

Both Impact modems — the 3Com Impact with Multilink PPP (\$649) and the 3Com Impact with V.32bis (\$749) — support Multilink PPP (MPPP), an ISDN protocol expected to be adopted as an industry standard in 1996. With MPPP, it's possible to bind the two 64-kbps ISDN channels together, for a total theoretical throughput of

128-kbps on a sin-



Without MPPP, each channel functions separately, allowing two simultaneous, but slower, connections. The higher-priced Impact model also contains a built-in 14.4-kbps modem, for analog data calls.

In addition, both Impact products include an integrated analog voice port, which lets users connect telephone handsets or fax machines to an ISDN line. Users can make phone calls or send faxes on one channel while using the other to connect to the office or the Internet via ISDN.

3Com renamed and upgraded the Impact products after acquiring them from Access-Works Communications, which sold them under the QuickAccess brand name. Having added MPPP support with the upgrade, 3Com says it plans to expand the product line.

Current owners of Impact modems can purchase a Multilink PPP upgrade for \$129 through the end of the year./MW

#### **NET BYTES**

#### Shall We Dance?

NO LONGER A WALLFLOWER, the Mac is expanding Wall Data's RUMBA line, with the release of Mac RUMBA. The Mac RUMBA graphical terminal-emulation packages are based on Apple's SNA·ps products; Wall Data acquired SNA•ps last year. Mac RUMBA for AS/400 and Mac RUMBA for Mainframe are each priced at \$345 per user. 800-487-8622 or 408-369-6900. ★ A new version of MachTen, from Tenon (800-662-2410 or 805-963-6983; info@tenon.com), enhances the only UNIX operating system available for the Power Mac. Power MachTen 4.0 (\$695) features a redesigned architecture, including such UNIX niceties as dynamically linked shared libraries and memory-mapped file access. ★ The developer of MacWeb has turned its attention to Internet security. TradeWave (512-433-5300; info@tradewave.com), formerly El-Net, will soon ship TradeSecret (price not set at press time), a system that secures commercial transactions over the Internet by creating virtual private networks between parties. Businesses can grant sets of access privileges to customers. TradeWave also plans to release a new version of MacWeb, which will include support for tables, mail-to URLs, and other features now available exclusively in Netscape Navigator. MacWeb will continue to be free. \* GenesisRegistration (\$795), a new offering from WebGenesis (607-255-5565; http://www.webgenesis.com), brings access privileges and passwords to Web sites. The Common Gateway Interface (CGI) works with StarNine's WebStar, a Mac Web server. The GenesisRegistration product allows site managers to register users and give them access to specific areas and services on the site.

WebGenesis is also shipping GenesisSurveys (\$495), a Web statistics package, and GenesisJive (\$895), which allows Web-based

surveys

conferencing. ★ Version 2.5 of ISDN Manager (\$2,795; upgrade, \$149), from 4-Sight (515-221-3000), adds a design-collaboration tool called QuickProof. Users of ISDN Manager can share a screen and "mark up" graphics or page layouts over a live ISDN connection. The originator of the images can make requested changes and update the image in real time. / SB

**NET TOOLS / BY SHELLY BRISBIN** 

# 6 Net-Backup Secrets

If your neck's on the line when important data gets lost in a disk crash, don't take any chances — use these tips to make your network backup system a true safety net.

# **BUYING A TAPE DRIVE** and network backup software is a big step beyond just handing your users a stack of floppies. But you also need to set up a smart backup system. Here are six tips for making sure your backup

system won't fail you if — or rather, *when* — disaster strikes.

- 1. Ensure sufficient storage. Make sure your storage media are sufficient to back up all the Macs on your network. Start by adding up the capacities of all the hard drives used in your office, including those attached to servers and PowerBooks. Then estimate the amount of space needed by redundant data (applications and other files that are the same on all of your Macs), and subtract this amount from the sum of the hard-drive capacities. If your backup hardware or software supports data compression, reduce the total by 30 to 50 percent, depending on the compressibility of the files you're backing up (text files, for instance, can shrink by as much as two-thirds). The result is the minimum storage capacity you'll need — more is better.
- 2. Choose a good backup server. You don't need to dedicate a Mac solely to backup tasks. Many system administrators connect backup devices to their own Macs for convenience; others connect them to a Mac that's already being used as a file server. The latter option can provide faster backup (see figure 1) — plus added security, if the server is in a locked closet. However, be sure *not* to use a mail or calendar server as your backup server; programs such as QuickMail and Meeting Maker continuously update information across the network and can conflict with the backup process. Whichever setup you choose, make sure your backup server is a fast Mac (especially when you're using

software-based data compression) with plenty of RAM.

- 3. Stick to a schedule. Back up all of your Macs every day preferably at night, when the network is unused. The first backup always takes the longest, so schedule it over a weekend. Thereafter, set your backup software to perform *incremental backups*, which include only the files that have changed since the last time.
- 4. Make multiple backups. Use two or more sets of backup media. Rotate them so that each set is used on alternate days and the set not being used is off-site, in case of a fire or other disaster.
- 5. Don't forget PowerBook users. Schedule a

regular PowerBook backup time when users are in the office or in their hotel rooms, and ask them to connect then for backup. Duo users are more often on the network, but they're usually using the computer when they're connected; try scheduling Duo backups for lunchtime. If your network has many PowerBook users, consider using Dantz Development's Retrospect 3.0 as your backup software. It can search the network for recently connected PowerBooks and back them up at a time each user can specify.

6. Make an "Up and Running" tape. Finally, make a plan for restoring data when users' systems crash. Create a tape that includes your company's standard applications, system software, and network-access programs. If a user's system goes down, restore the "Up and Running" system to an external hard drive or a spare Mac. That way the user can keep working while you deal with the crashed system and restore the data you so prudently backed up.

The Best Backup Server / file server versus administrator's Mac

Administrator is Mac as backup server

File server as backup server

File server as backup server

If speed is more important than the convenience of backing up from an administrator's

If speed is more important than the convenience of backing up from an administrator's Mac, think about using an existing file server as the backup server. With that approach, data on the file server doesn't need to travel across the network to be backed up; instead, it zips across the SCSI bus to the connected backup device.

MAC TO PC / BY JOHN RIZZO



# **Apple Serves Up NetWare**

By porting NetWare to its PowerPC servers, Apple hopes to finally gain credibility in the world of corporate IS.

**NEIL YOUNG HAS IT.** Pearl Jam has it. Michael Jackson used to have it. Madonna never did have it. I'm talking about what the music industry is calling credibility, or more simply, *cred*. In the lingo, cred is a reputation

for producing quality work without excessive ego. Among corporate informationservices (IS) departments, Apple does not have cred, a fact reflected in the diminishing Mac market share.

Hype doesn't buy cred in the IS world any more than it does in the music industry. That's why Windows 95 doesn't yet have cred with corporate IS. Cred has to be earned, the way Windows NT earned it. NT got its foot in the corporate door as a server platform. Now, NT client workstations are everywhere while many IS departments are forbidding Mac servers on their corporate networks — even in all-Mac workgroups.

Can Apple pull off an NT-like strategy for gaining cred for the Mac? Until now, Apple has focused on the client front and left the server battles largely to PC and UNIX platforms. However, Apple will enter the crossplatform-server arena around the end of this year, when it starts selling NetWare for PowerPC, a port of the venerable network operating system to Mac server hardware.

NetWare for PowerPC is clearly aimed at gaining cred among IS types, not Macoholics. The new product completely dumps the Mac OS — which is not multiuser, not crash-proof, and not designed to run as a server OS — in favor of an OS based on Net-Ware 4.1, which has lots of cred in IS circles.

But Apple will still need to demonstrate some clear advantages of PowerPC hardware over Intel hardware in a server environment. It will also have to calm IS fears about supporting nonstandard hardware. These are daunting tasks, but they're necessary for the long-term success of the

PowerPC-based servers.

#### Real NetWare

NetWare for PowerPC will greatly resemble the NetWare 4.1 running on Intel servers today, right down to the source code

on which it's based. It will provide the same basic services as NetWare 4.1: file, print, and directory services; integrated messaging; network management; protocol routing; and security. There will be out-of-box support for Mac, DOS, Windows, OS/2, and Windows NT clients, and the pricing is expected to be the same as for NetWare 4.1. (Apple will distribute NetWare for PowerPC both as a stand-alone package to run on current Apple Workgroup Servers and as a bundle with one or more as-yet-unannounced PowerPC-based servers.)

However, the most crucial factor influencing the success of NetWare for PowerPC will be the number of NetWare Loadable Modules (NLMs) ported to the PowerPC server. The NetWare operating system is a very small, very efficient piece of code surrounded by hundreds of NLMs. NLMs are similar to applications but often perform very low-level tasks.

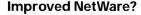
NetWare 4.1 comes with about a thousand NLMs. An Apple spokesperson told me that Novell is porting most of these NLMs to the PowerPC, including NFS (Network File

System, a UNIX standard) and NetWare for Macintosh. However, NetWare for PowerPC may not include all the NLMs that users of Intel systems get, which could hinder the product's acceptance.

Even more important are the NLMs from Novell and third parties that don't come with NetWare but that add important abilities such as e-mail and automated backup.

At press time, Apple couldn't tell us whether Novell's add-on NLMs, such as the GroupWise groupware package, would be ported in time for the first NetWare for PowerPC release. Even though a list of

PowerPC NLMs wasn't available at press time, Apple claims to have worked with Novell to convince top NLM vendors to port their products. Third parties are willing to port, according to Apple, because the process is not difficult. NLMs written according to Novell specs need only a recompile (as opposed to a rewrite) to run on PowerPC-based machines, and this process generally takes less than a day per NLM.



But even if NetWare for PowerPC does everything NetWare 4.1 does, why would corporate IS departments want NetWare running on anything other than Intel boxes? The most obvious benefit would be raw speed. Apple claims that a Power Mac 9500 with a 120-MHz 604 chip runs 51 percent faster than a 120-MHz Pentium-based PC. With NetWare and its NLMs completely PowerPC-native, the Apple servers should do well in CPU-intensive tasks such as database access and graphics and video serving.

Apple also expects the PowerPC's superior speed to result in a lower CPU-

#### **NETWORKING**

utililization rate, allowing the server to run more reliably and accommodate more applications and users. IS groups are likely to appreciate these benefits even more than they will the speed itself.

NetWare for PowerPC won't provide any striking ease-of-use advantages over Net-Ware on Intel. It will have the same command-line interface as NetWare 4.1 and will

be administered through Novell's Windows-based NetWare Admin tool. Although Apple says you'll be able to run the Windows administration tools on a Mac with a DOS Compatibility Card or SoftWindows, the Windows requirement will be disappointing for AppleShare fans who want to upgrade their servers. But NetWare for Power-PC isn't aimed at AppleShare owners; it's for

NetWare partisans. Changing the interface now would only confuse the people Apple is trying to woo.

Still. NetWare for PowerPC may be slightly easier to set up and administer than NetWare on Intel, because of what Apple claims is better integration with the hardware. Just as drivers aren't much of an issue on Macs under the Mac OS, drivers under NetWare for PowerPC should be less of a hassle than they are on Intel servers.

#### **Credibility Through Standards**

A major hurdle NetWare for PowerPC will have to overcome is the reluctance of IS departments to support nonstandard hardware. The PCI bus in the newer Power Macs will help, since it allows the Macs to run the same networking interface cards as PCs.

However, Apple's main weapon here is the Apple/IBM/Motorola common hardware reference platform (CHRP), a standardized PowerPC machine that will be able to run multiple operating systems. No one gets fired for buying an IBM server, and you may be able to buy a CHRP machine from Big Blue as soon as next year. Of course, Apple will have to compete with IBM and the other CHRP clone makers, but it will be competing with a compatible platform.

When CHRP platforms begin shipping, Novell will become the primary distributor of NetWare for PowerPC. For its part, Novell could gain even more credibility than it already has by giving NetWare hardware independence. With the PowerPC added to its platform list and other platforms soon to follow, NetWare takes a big step toward the portability of its competitor Windows NT. On the other hand, it's expected that NT itself will be ported to CHRP by either Apple or Motorola in the near future.

Ironically, the one monkey wrench in the success of the CHRP as a server platform may be Copland, Apple's next-generation client operating system. Apple is rumored to be behind its planned schedule of shipping Copland by mid-1996, and the company may want to delay the CHRP until Copland is ready. Without Copland, Apple won't have a Mac OS to run on CHRP. And a Mac without a Mac OS would definitely not have a lot of cred with Mac users.

Contributing editor John Rizzo is a San Francisco writer and consultant on cross-platform issues and the author of How Macs Work.

## HANDS ON

# Defend Your

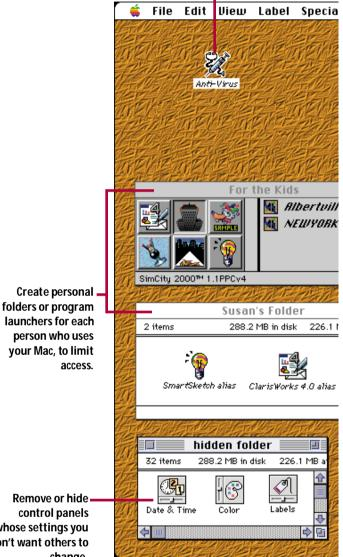
If casual snoopers are a bigger threat to your Mac's data than corporate spies, try these common-sense techniques before investing in expensive security software.

/ BY GREGORY WASSON

OTS TAPPING AND coworkers snooping can alter your Mac faster than Godzilla can wreck downtown Tokyo, leaving trashed documents, a discombobulated desktop, and orphaned files in their wake. The knee-jerk reaction is to call out an army of security software, but before you do, consider the alternatives: some simple techniques that can help keep those desktop- and data-destroying disasters to a minimum. These techniques will help you guard against pilfering intruders and your own mistakes as well.

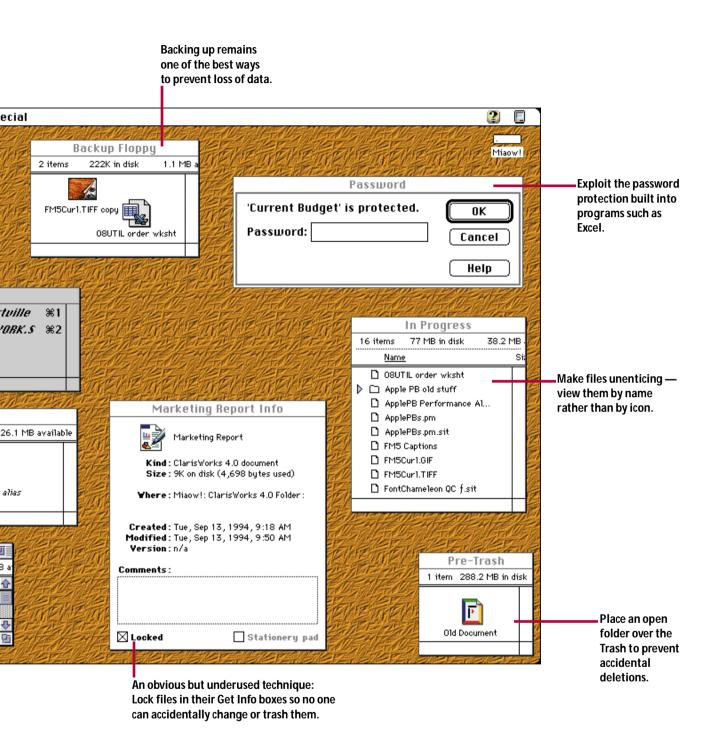
Back up your backup. Backing up is like flossing your teeth. It may seem like a nuisance at the time, but it will eventually pay off — for instance, the next time someone accidentally trashes one of your important files. Make doing frequent backups an ingrained habit. Take advantage of the automatic-backup features found in some programs, such as FrameMaker and WordPerfect. To be on the ultrasafe side, make backups of your backups.

**Inoculate your Mac.** If you don't have complete control over the floppies people insert into your Mac or the files that come across the Inexpensive antivirus programs are essential if you exchange files with anyone — friend or foe.



Remove or hide control panels whose settings you don't want others to change.

Internet, your Mac may be in danger of a viral attack. Install and keep updated a dependable antivirus utility, such as Virex, from Datawatch, or Symantec AntiVirus for the Macintosh (S.A.M.). Disinfectant is an excellent freeware alternative that is available from online services (see end of article for online-access information). **Divide and conquer.** By creating custom folders for the people who use your Mac, you can discourage them from rummaging through all your folders. Place aliases to the programs a person uses in a folder, and teach the user how to save documents to only that folder.



A higher-tech way to achieve the same goal is to use an application launcher such as Square One, from Binary Software (800-824-6279 or 310-449-1481), or DragStrip, from Natural Intelligence (800-999-4649 or 617-876-7680). Launchers let you create customized palettes for giving friends, family members, or coworkers easy access to a selection of specific programs.

**Control your panels.** A few careless clicks in your control panels can send your Mac time-traveling, reset mouse behavior, or change your desktop appearance so that it no longer feels like your own. You can

easily prevent such sabotage by removing relevant control panels from the System Folder. You can place them in another folder hidden a few levels down or put them on a floppy disk and completely remove them from your hard disk. Likely candidates for removal are the Date & Time, Mouse, Color, General Controls, and Desktop Patterns control panels.

Another way to make control panels inaccessible is to disable them. You can do this with Apple's Extension Manager or any other startup manager. Use the system's padlock. Don't overlook the obvious. The Mac operating system provides an easy way to lock files so they can't be altered or trashed — just click on the Locked check box in the Get Info window of any file you want to protect. It's a little inconvenient, since you have to unlock it to make changes yourself, but it could be a real lifesaver, er, file-saver.

Make a decoy. Accidentally deleting a file is a common mishap. It happens often because trashing a file is so easy on the Mac especially if you've turned off the alert option in the Trash's Get Info window. To make accidental deletions less likely, leave the alert on or try this: Create a new folder, and call it something descriptive such as Pre-Trash. Drag it to the desktop near the Trash, and open the folder. Make it as small as possible and drag the open folder window over the Trash. Now when you drag a file to the Trash, it remains in the Pre-Trash folder until you drag the folder's contents to the real Trash. Moving the folder off the Trash when you need to throw something away may be a little inconvenient, but you'll have fewer Trash blunders.

Employ a disquise. Icons are eye candy for adults and kids alike. There's nothing as satisfying to a fun-loving youngster or a new user as double-clicking on colorful icons — unless it's seeing Daddy or Mommy in tears because that important budget spreadsheet has been reduced to meaningless ciphers. You can make the contents of any folder less tempting to casual users of your Mac simply by changing the folder's view option to By Name on the

If you must keep files, folders, and applications on the desktop, where you don't have the option of viewing by name, use aliases rather than the actual icons of files. Also, keep important stuff in folders a level or two down on your hard disk so they're harder to reach.

Protect with passwords. To keep others from deliberately reading those incriminating love letters or confidential financial worksheets, you may want to use programs that have simple password protection. Several popular programs, such as Excel and WordPerfect, keep Nosey Parkers out. Most hard-disk-partitioning software lets you password-protect any volume and any file in it in one easy step. Screen savers such as

#### HARDWARE SECURITY / foiling thieves and power problems

THEFT AND POWER ANOMOLIES can do as much damage to your data as any family member or hacker. To fight these attackers, you sometimes need special hardware. Here are some products we recommend:



The Comp U Lock One Plus No Drill, from Versa Lock (800-248-5625 or 818-886-8962), for about \$55, is a clever device designed to prevent theft of your computer (and attached hardware peripherals, if you like). It's a set of plates — you attach one to your computer and the other to a surface such as a desk and then lock the two plates together. You can remove them from your equipment and furniture

by applying heat. In earthquake-prone areas, it can help prevent damage to your devices by keeping them from dancing across the desk or crashing to the floor.

The **Disk Drive Lock**, from Secure-It (800-451-7592 or 413-525-7039), for about \$25, secures your floppy-disk drive with a locked insert. It thwarts those who might put a floppy disk into your Mac to copy and carry away your private files.



An uninterruptible power supply (UPS), such as the Back-UPS Pro (starting at around \$200), from American Power Conversion (800-800-4272 or 401-789-5735), is a must in areas where the electricity is spotty. These wonderful devices give you 10 to 15 minutes of dependable power when the lights go out —

enough time to safely close documents and shut down your Mac properly.

If your problem is too much power rather than too little, what you need is a good surge protector. The surge protectors from Panamax (800-472-5555 or 415-499-3900) are noteworthy, because they carry a lifetime warranty that covers repair or replacement of any equipment that's damaged by a power surge when connected to one of the company's protectors. The protectors range in price from around \$60 to \$130.

After Dark generally include at least one module that requires a password before it returns you to the desktop. If you opt for password protection, regardless of the product, make the password random, ideally a combination of words and numbers. Using your own name, that of a pet or a child, or a blank password isn't a good idea. Also, long passwords are better than short ones.

Last-resort security. Still feeling ill at ease? Then you may be a candidate for security software. Before you buy, keep in mind one warning: Most security software is to some degree incompatible with data-compression software, such as Symantec's Norton DiskDoubler, or disk-optimization utilities, such as Speed Disk (part of Symantec's Norton Utilities). You often have to disable the security software when you install new system and application software or when you use hard-disk utilities. Forget and you can kiss your data goodbye.

With that warning in mind, if you use your Mac in a home office, stick with something simple such as Apple's At Ease. It prevents access to the Finder (no more trashed files) and can be used to limit access to control panels and applications.

Users of stand-alone Macs in an office environment will be better served by using more-traditional volume-access and encryption software, such as Symantec's Norton DiskLock.

Don't go overboard. For most individual security needs, the maximum protection necessary is a low-end security-software program. Few people really need the most pick-proof, high-end security software.

Even low-end security software may be overkill. The do-it-yourself techniques described here won't deter determined hackers, but they can be an inexpensive and effective shield against your resident Godzillas. 🖫

Contributing Editor Gregory Wasson is continuously en garde, protecting his data against four meanlooking cats, an adventuresome spouse, and sinister electrical surges.

You can find the shareware and freeware programs referenced in this article in the MacUser and ZD Net/Mac areas on

CompuServe and eWorld. See How to Reach Us for instructions on accessing ZD Net/Mac.

**MOBILE MAC / BY SHARON ZARDETTO AKER** 



## The PowerBook Gift Guide

The holidays are upon us once more. Treat that special someone to a little PowerBook present — even if that someone is yourself.

## **MAGAZINE WRITERS LIVE IN** a time warp: It's about three months from the time we write something to the time it's printed in a periodical such as *MacUser*. Once a year, I actually enjoy that delay, because of its

perfect timing: I get to gather ideas for the December gift guide during the August Boston Macworld Expo, where everyone is showing off new products. Although I didn't get a chance to give all of these recommended products a thorough *MacUser* workout, I was able to make sure they all passed some vital points of inspection: namely, each is well made, useful, nifty, not over \$100, and — most importantly — something I personally would be willing to pay for based on the information at hand.

#### Let There Be Light

The backlight on a PowerBook eats up lots of power — especially on a color screen, which takes more light to keep those pretty

colors visible.

You can try saving battery power by turning your backlight all the way down and holding a penlight between your teeth to shine at the screen. Or you can use the NoteLight (\$9), from Interex. This clever little device plugs into the ADB port and snakes its way around the case to shine onto the screen, the way a personal book light directs its rays to the page. Since the power comes from the PowerBook, the light itself

needs no batteries. The power draw from the ADB port is less than what the backlight itself uses, so you can save power and look clever at the same time.

You can also get the NoteLight as part of the PowerBook Compatible Accessory Kit (\$25). Besides the NoteLight, the kit includes a portable surge protector and a Copy Clip—a clip you attach to the top of the PowerBook to hold as many as five sheets of paper. You can slide an arm on the clip in and out, so it's unobtrusive when you're not using it. Still, I'm not convinced I want to mar the lid of my PowerBook with a Copy Clip.

#### **Energize While You Drive**

Cigarette smoking may not be as popular as it used to be, but now there's another use for the lighter in your car: recharging a Power-Book battery. Just plug in a PowerBook DC converter (you'll probably have to unplug the radar detector), and charge as you drive. Or pull over when inspiration strikes

and use your hooked-up PowerBook to compose journal entries without draining any battery power.

Several companies make these converters, including Battery Technology and Lind, but up to now, I've seen only the ones from Battery Network and VST Power Systems. For a 100-series PowerBook (other than the 190) or a Duo, you can get a Laptop Notebook Auto Adapter (\$70), from Battery Network. For a 500- or 5200-series Power-

Book or for the 190, VST offers the VST Auto Adapter (about \$100). VST's models include *input* 

transient protection, so you don't have to unplug the adapter when you're starting the car. All models from both manufacturers include an LED to let you know when juice is flowing (most late-model cars don't supply power to the cigarette lighter when the engine's off unless you turn the key to the accessory position).

#### Have a Ball

A few years ago, I recommended
APS Technologies' PowerBalls
as a perfect gift for the
PowerBook owner. These
are fun, colorful trackball alternatives that
come in an array of colors, including neon green,
bright yellow, mellow orange, or luscious pink. They are

available in all three trackball sizes. APS has recently come out with PowerBalls II, for Duos and models 140 through 180. The new trackballs come in China blue, fire-engine red, moby grape, and a jet black eightball design (plain black for Duos). The prices of the original PowerBalls are \$5 each or \$7 for the variety pack of four colors. PowerBalls II come in variety-packs only, for \$13.

#### **Keep It Klean**

Don't you just hate it when kompanies spell things wrong on purpose? The names make me wince, but I've been very impressed with Meridrew Enterprises' Klear Screen products: Klear Screen Singles (actually two wipes — one wet, one dry), Klear Screen cleaner (spray-on screen cleaner), and Klear Kloths (lint-free polishing cloths). The cleaning solvents are nonabrasive, nontoxic, and antistatic: just what a PowerBook owner needs. You kan kount on it!

#### Your Number, Please?

A few months ago, I devoted a column to the problems of dialing up telecom services while you're on the road ("Traveling Telecom Tips," September '95, page 121); what with changes in local access numbers, needing to dial out of hotel phone setups, and trying to use a calling-card number, it's not always easy. I presented all sorts of manual solutions, but now I find there's an automatic one: MegaDial (estimated street price, \$80; free 30-day demo version available on various online services), from Cypress Research. MegaDial takes care of

everything. Sure, you have to use the control panel to tell it your phone-card number, where you are, and what number gets you an outside line, but that's all you need to do.

No matter what software you're using or where you're logging on,

MegaDial intercepts any call you initiate from your PowerBook and uses the information you gave it to dial correctly. It looks up the local access number from its database: turns off the call-waiting feature. if any: and waits for a dial tone so your calling-card number can be dialed. Anything you

need to set up in your communications program (and a few things that you might not know *how* to set up) is taken care of.

#### Get a Grip

I ran into ZD Net/Mac's chief sysop, Joe Holmes, at the Macworld Expo (well, OK, at one of the after-hours parties), and he took out his PowerBook to show off his wonderful new home page on the Web. The page was impressive, but it was his clever PowerBook accessory that caught everybody's eye. APS Technologies' Grip-It Strips are skinny, textured adhesive strips you can put on the outside of a PowerBook so that when you're carrying it closed, it won't slip out of your hands. Joe says he's not sure whether they've actually made a difference, but he certainly feels a lot safer. You might be able to find them in a local computer store, but they're also available in the APS catalog. A set of granite-colored or teal strips costs \$9, and a three-pack of purple, teal, and

#### For the Happy Wanderer

black strips costs \$20.

Lots of PowerBook owners subscribe to the backpack philosophy of life, but a briefcase-style PowerBook case looks pretty silly slung on a back. Fortunately, Targus makes a backpack carrier for PowerBooks. The standard \$70 version comes in your basic

luggage colors (black, burgundy, hunter green, and navy), and for \$99, there's also a classy black-leather version. When you want to blend in with the briefcase folks, the backpack straps tuck away, leaving an easy-to-carry handle.

#### Happy New Year, 500s!

The which-came-first, chicken-or-egg problem of PC Cards (the lack of products is blamed on a lack of customers, which is itself blamed on a lack of products) is finally over, what with the PC Card slots in the newest PowerBooks. So, once the holidays are over and you're ready to get down to serious work, start the year out with a serious purchase for your 500-series PowerBook: a PCMCIA Expansion Module (\$219), commonly known as a *card caqe*.

This handy item from Apple Computer will let you use any of the new PC Cards that are poised to flood the Mac

market — that is, assuming that the vendors aren't as late with the cards as some people are with holiday cards!

Sharon Aker plans to celebrate the new year by upgrading both her mobile and her desktop computer equipment — even though she may not pay it off before next holiday season.

#### **Directory**

Apple Computer	
Cupertino, CA	
800-538-9696	
408-996-1010	

**APS Technologies** Kansas City, MO 800-235-2753 816-483-6100

**Battery Network** Somerville, NJ 800-653-8294

908-534-4630

**Cypress Research** Sunnyvale, CA 800-274-6361 408-752-2700 Interex Wichita, KS

316-524-4747

Meridrew
Enterprises
Danville, CA
800-505-5327

Targus Buena Park, CA 714-523-5429

510-838-8774

VST Power Systems Concord, MA 508-287-4600



## Shhh! Online Libraries

Browse the card catalog without leaving your computer — or catch up on great literature online.

#### YOU'RE LOOKING FOR a book: Vladimir Nabokov's Pale Fire, a relatively obscure novel that appears to be out of print and that no used book store in your area has in stock. Looks like it's time for a visit to the library. Well,

the Internet is a library, right? But if the Internet is a library, you say, where's the card catalog? Among the many differences between the Internet and a traditional library (libraries usually aren't open all night, they smell musty, you're supposed to be quiet), one stands out: A library usually has one card catalog, but the Internet has thousands. Some of these catalogs are collections of other sites: one self-appointed Net librarian, John Makulowich, maintains an awesome list of libraries and other such reference-oriented Web sites at http:// www.clark.net/pub/journalism/ awesome.html. Or try the excellent WWW Virtual Library, at http://www.w3.org/ hypertext/DataSources/bySubject/ Overview.html.

Libraries on the Web. Eventually you discover Libweb, a directory of libraries and library-related information, at http:// www.lib.washington.edu/~tdowling/ libweb.html, where you learn just how many libraries have ventured into the electronic realm. An excellent university-library Web site can be found at Indiana University (http://www.indiana.edu/~libweb/ index.html). Borrowers can renew books over the Net and submit interlibrary-loan requests. From this site you can also search other library catalogs throughout the world. You also find that lots of public libraries are online. The size of a site's hometown doesn't seem to have much to do with the quality of its online libraries. The excellent Santa Cruz, California, Public Library page at

http://www.cruzio.com/~sclibs/ includes information about local events and govern-

ment, as well as searchable stacks.

At the city library of Provo, Utah (http:// www.provo.lib.ut.us/), it's easy to get confused about what's actually in the library and what's elsewhere on the Net. Distinctions such as this, you realize, are becoming less and less important.

Finding the Books. After a while you find out

that there really are books on the Net. While browsing the stacks at http://englishserver.hss.cmu.edu/, also known as the English Server at Carnegie-Mellon University, you pick up *The Raven* and dive into Poe's lush verse. And here are Goethe's Faust, Fielding's *Tom Jones*, and more.

You finally find Pale Fire at the public library of Charlotte & Mecklenburg County in Charlotte, North Carolina, at http:// www.plcmc.lib.nc.us/. This is one of the best library Web sites around. True, the clear and attractive Web interface degenerates into clunky Telnet when you access the card catalog, but you're getting used to that by now. (Some institutions, such as the Library of Congress at http://lcweb.loc.gov/ z3950/gateway.html, are experimenting with web-based card catalogs.) You learn, to

your delight, that there are four copies of Pale Fire currently on the shelves. You can reserve a copy now, although you do need a library card — a trifling detail. Then you just drop by the library and . . . . What? You have to, like, go to North Carolina? What a startling intrusion of reality into your virtual search this is! Better ask about interlibrary loans.



If you return to a particular Web page frequently — say John Makulowich's Awesome List try saving it to your hard disk. In **Netscape Navigator** (other browsers can also save pages locally), select Save As, choose Source

as the format, and name the file you're creating. The next time you want to visit this page, choose Open File from the File menu and view the page locally. Graphics won't be displayed; links won't work unless you're online; and of course, you won't see any changes John has made to the page since you downloaded it. But you will have a reference point, and you'll have saved some time on your Web walk.



MacUser maintains a list of frequently asked questions (FAQs) about the Internet, *MacUser* itself, and this column specifically. Send mail to faq@macuser.com. MacUser's address on the World Wide Web is http:// www.macuser.ziff.com/~macuser/.You can reach me at traveler@macuser.com.



#### BY CHRISTOPHER BREEN AND BOB LEVITUS



## Help Folder

A mysterious morning-only backup problem, an unusual ergonomic device, and the pros and cons of clock-chip accelerators.

#### **Backup Blues**

Q. My backup system (an APS DAT drive and Retrospect software) seems to work only first thing in the morning. After I've done a full day's work, the backup software freezes when I try to run it.

I've tried everything to fix it — restarting my Mac before backing up; leaving the tape drive on; leaving the tape drive off; moving the tape drive to a different location, in case it's getting too hot. Nothing seems to work except the morning backup.

Wendy Kuhn Fort Worth, TX

**BOB**: Because the problem occurs only late in the day — which, not coincidentally, is when your Mac and its peripherals and connectors are literally "warmed up" - I think you have a hardware problem.

**CHRIS:** Nailed it, Bob. The fact that Wendy has restarted prior to the failed afternoon backup attempt clinches it.

**BOB**: The reason you see the problem only late in the day is because, when your components warm up, they expand ever so slightly. This can cause a failure in the SCSI chain, at any connector or in any cable.

All you probably need do is replace the SCSI cable that's causing the trouble. If you have multiple SCSI devices, temporarily disconnect all but the DAT drive, to make troubleshooting easier.

#### WRITE TO HELP FOLDER/TIPS

c/o MacUser 950 Tower Lane 18th Floor Foster City, CA 94404

Don't want to wait for an answer? Post your question on ZD Net/Mac, MacUser's online service, or send e-mail to helpfolder@macuser.com or tips@macuser.com.We pay \$25 to \$100 for any undocumented tips we publish.

If installing a new cable doesn't help, you probably have a bad connector on the DAT drive. Contact APS' tech-support department for further instructions.

CHRIS: For others who are experiencing crashes and freeze-ups regularly after a full day's work, the cause may not be hardwarerelated. Rather, the problems can be caused by running a passel of programs that set your Mac up for an eventual fall. If you haven't already done it (as Wendy has), try restarting your Mac to fix the problem.

#### The Pain of Wrist Strain

Q. If I have to use a program that's mouseintensive for more than a few minutes, I get a serious pain in my hand and wrist that lasts for days.

System 7's Easy Access control panel helps, but it's really tedious pressing the arrow keys over and over to move the cursor just a little. Besides, it disables my number pad and must be reenabled each time I start my Mac. Do you have any other suggestions for RSI (repetitive-stress injury) sufferers? L. Brockmann

via America Online

CHRIS: Well, L., it all depends on the severity of your injury. If you want to stay completely away from clicking and tapping devices, look in the January '95 issue for an article entitled "The Easy-Access Mac" (page 119). The article offers plenty of solutions for those with physical limitations.

If your condition is less severe — and considering you're able to use Easy Access, I assume that it is - I can recommend something that may not only help your pain but also cheer you up in the meantime. I'm speaking, of course, of Kernel Productions' ChoiceStick (about \$70).

BOB: Wait a minute, I could swear that's a gaming device I was considering reviewing for The Game Room.



figure 1/Designed for game playing, the ChoiceStick can also give relief to RSI sufferers. Its control panel lets you program game devices to move the cursor and perform a variety of functions, such as emptying the Trash, with just the click of a button.

CHRIS: Right you are, Bob. The ChoiceStick is an adapter for Sega and Atari game controllers and joysticks. Although these game devices are normally used for blasting electronic enemies, they can also help cut back on the kind of repetitive mousing that inflames injured appendages.

You can, of course, hook up a Mac game controller, but the ChoiceStick adapter gives you access to game controllers that typically have more buttons than the Nintendo-style game pads used by most dedicated Mac game controllers. For RSI sufferers, the more programmable buttons, the better, because they don't have to use their injured hands as much.

Not only do you get more buttons out of the deal (see figure 1) but the ChoiceStick's control panel also triples the number of functions of a game controller by letting you assign three separate functions to each button — for instance, one press can bring up an Open dialog box, two presses can click on Open, and three presses can click on Cancel.

Oh, and it's fun to use with games too. BOB: I had some wrist pain last year, so I bought a pair of articulated arm holders that clamp onto my desk and support my forearms as I type. They helped, but they weren't cheap — they ran about \$200.

Another thing I've had success with is a pair of Handeze Energizing and Therapeutic Support Gloves. (I get mine from APS Technologies, for about \$20.) They work better than I ever expected.

Last but not least, instead of a mouse, I use a trackball, because it seems to relieve strain.

#### A Chip off the Old Clock

Q. Ads say "clock chippers" accelerate your Mac, but I'm wary. Do you think installing one is a good idea?

Tracy Lupher via the Internet

CHRIS: Let's start with the basics: These chippers are doodads that clip onto the clock chip of your Mac, pumping up the clock rate. For instance, a 66-MHz Power Mac 6100 could conceivably operate at 90 MHz. For the speed boost you get, they're cheap, starting at around \$75 from vendors such as Newer Technology.

**BOB**: Sure they're cheap and they do speed things up, but your wariness is warranted, Tracy. Boosting the clock speed puts additional strain on your computer's main processor, which translates into excess heat.

#### TIPS / Microsoft Word

#### **POWER INDEXING**

Here's a way to include every occurrence of a particular word in an index in just a few steps in Microsoft Word 5.1 (you can do it automatically in Word 6, with the Mark All feature):

Select Replace, on the Edit menu, and enter the word you'd like to index — LAN, for example - in the Find What field. Now enter that word twice with the characters .i.in the middle and a semicolon at the end (LAN.i.LAN;) in the Replace With field. Click on the Replace All button.

Use the Find and Replace command again, this time finding .i.LAN; and replacing it with the same characters (.i.LAN;) in hidden-text format (from within the Replace dialog box, select Character from the Format pop-up menu; then check the Hidden check box). Again select Replace All.

Your key index words are now properly formatted and ready for Word to start building the index.

Kirk Maule London, England

#### TIPS / Power Mac

#### **CRAMPED UPGRADE CARD**

I've discovered that the case of an LC is intended to support a maximum of 35 pounds. Anything heavier causes the top of the case to bow slightly inward. Normally this isn't a problem, but when I installed a DayStar Power Mac upgrade card — the PowerCard 601 — in my LC 475, put my monitor on top, and let my cat Shadow jump up on the case, my machine froze. When I tried to restart, my Mac played the chimes of doom.



A bowing case puts pressure on the upgrade card, which nearly touches the top of the LC case, and can cause the Mac to lock up.

All I had to do to fix it was open the case and jiggle the card. My tip? Avoid the trouble I had by making a monitor stand out of a couple of two-by-fours and a hunk of plywood, and place it over your Mac.

**Bart Farkas** Alberta, Canada

CHRIS: This heat can prove deleterious to your Mac's finer feelings, and Apple would just as soon not replace processors that have been reduced to a pile of molten goo. I've never heard of that happening, though. In fact, to prevent processor damage, most chipper vendors include small fans that draw heat away from the main processor.

Besides, if the processor gets sizzled, you can always feign ignorance with the "How'd that happen?" look. Raise your eyebrows, bug your eyes out a bit, and let your mouth flop open like that of a spotted grouper. This look is handy not only for computer-related problems but also for automobile mishaps and misunderstandings in relationships.

Unfortunately, there's no predicting whether a chipper will work at all in your Mac. As much as we would like to assure you that all Macs are created equal, it's just not so. You can take two identical Power Macs off the shelf and crank both up to the same blazing speed with identical chippers, and one will work flawlessly while the other crashes before the first extension loads.

Last, a warning for Power Mac 6100/66 users: Your Mac has a Level 2 cache card not found on the 6100/60. This cache card can be mighty finicky about having the clock rate excessively messed with - it was designed to work at 66 MHz, and once you go beyond that, the results are unpredictable. In a real-world test, I had the best success when I replaced the original cache card with a third-party Level 2 cache card designed to work beyond the 66-MHz limit.

BOB: I wouldn't dream of putting a chipper in my Mac. Sure they're cheap, but a logicboard replacement isn't.

CHRIS: I know of more than a couple of savvy Mac users who swear by them. On the other hand, chippers are so new that we have no idea what long-term damage your processor may or may not suffer.

#### **Drubbing Pub-and-Sub**

Q. I use System 7's publish-and-subscribe feature to create a spreadsheet of summary data from data in several other spreadsheets. It works fine on my PowerBook, but when I transfer the files to my IIci, the main spreadsheet can no longer find the published data from the other spreadsheets. How can I make it work on both machines?

**Gregory Welch** via the Internet

CHRIS: I have two ideas: one obvious and tiresome and the other sneaky and complicated. Before I reveal them, a little background is in order.

Publish-and-subscribe, for the 98 percent of you out there who have never used this System 7 innovation, lets you link two or more documents. Every time you make a change to the document designated as the publisher, linked documents, or subscribers, automatically update to include those changes.

The tricky part is that pub-and-sub locates files based on the original pathname — it knows that publisher document Gorgo and subscriber document Son of Gorgo are in the Rubber Monster folder on the Worthless Data disk, for example. Once you move Gorgo and Son of Gorgo to another volume, the pathname is no longer the same and the documents are essentially lost.

Solutions? We got 'em! The really obvious

#### TIPS / Power Mac

#### **IDENTIFY NATIVE APPS, I**

Here's a way to tell whether or not an application is PowerPC-native:

Highlight the application's icon, and choose Get Info (Command-I). If you see a note at the bottom of the Get Info window regarding virtual memory (or RAM Doubler, if it's installed), the application is native. If it's non-native, you'll see just the standard Get Info box.

Alex Rampell via America Online

#### **IDENTIFY NATIVE APPS, II**

To find out if an application is native, highlight the application's icon and press Command-Option-Shift-I. If the dialog box that pops up lists programmers who helped with the 680x0-to-PowerPC transition, then you have a native app. Non-native apps display only the standard Get Info box.

Junius Gunaratne Moorhead, MN

and tiresome way around this is to link the documents again by republishing and resubscribing. Just follow the usual puband-sub procedures on your desktop Mac, and you're done. Ho hum.

The sneaky and complicated solution and the one that will save you time only after you've performed the task hundreds of times — is to make the pathname on your desktop Mac the same as that on your PowerBook. Assuming that you have a common file and folder hierarchy on the two machines, rename the disk on your desktop Mac to match that of your PowerBook disk. BOB: So it's sneaky — but complicated? CHRIS: No. wait — here's where the beautiful part comes in. You can create a macro that renames your desktop disk as well as opens your pubbed-and-subbed documents. When you've finished your work, fire off another macro that closes the program

#### **Virtual-Memory Debate**

properly can take hours!

**Q.** I have a Power Mac with 8 MB of RAM. Is there any advantage to installing Connectix's RAM Doubler as opposed to turning on the Mac's virtual memory?

and then switches the disk's name back

again. Tweaking the macro to make it work

Marty Klatzko St. Paul, MN BOB: I recommend RAM Doubler for two reasons. First, based solely on personal experience, I'd be willing to bet RAM Doubler is faster than the Mac's virtual memory.

Second, RAM Doubler doesn't claim any space on your hard disk until it needs it. When it does need space, it grabs only as much as it needs and grabs it only temporarily. The Mac's virtual memory, on the other hand, creates a *swap file* on your hard disk equal to the size of your installed RAM plus your virtual-memory allocation. That space is unavailable for anything else whenever virtual memory is turned on.

Best of all, RAM Doubler doesn't seem to affect the performance of any of my programs, even the notoriously virtual-memory-averse Photoshop.

CHRIS: Power Mac owners win no matter which of the two virtual-memory options they choose — the one that comes with Macintosh system software or RAM Doubler. That's because native applications require less memory when you're using either of these types of memory than when you're not.

If I had to make a choice, I'd go with RAM Doubler for the last reason Bob mentioned: There are certain applications that, while sneering viciously in the presence of Apple's virtual memory, purr like fuzzy pussycats with RAM Doubler installed.

#### **Best View on the Desktop**

Q. When I set folders to View by Name mode — who can stand anything else? — in the Finder, all my icons turn generic. I've tried reinstalling system software, rebuilding the desktop, and zapping the PRAM about a gazillion times. And I've tried to fix it with TechTool, Save A BNDL, and BNDL Basher — all to no avail. Is there any kind of cure?

Anne Hill Sebastopol, CA

**BOB**: The cure is simple . . .

CHRIS: . . . if, perhaps, elusive.

BOB: Even the power users I quizzed couldn't figure it out right off the bat.

You've probably chosen the smallest icon size in the Views control panel. To make your icons show their true colors once more, choose the middle or large icon size.

CHRIS: There is a good use for that smallestsize icon setting — I often run my color PowerBook in black-and-white mode, and two-toned icons are just this side of useless. Also, the smaller icons eat up less of the PowerBook's precious desktop space.

#### The Fury of Sound

Q. I was told by Apple that I could not hook up an ordinary microphone to my Power Mac, since the microphone jack is *powered*. What good is 16-bit stereo input if I can't get at it?

Aaron Greenberg via the Internet

CHRIS: It's true; you cannot use a standard microphone with the sound-input jack on the Power Mac, as well as on several other Macs, such as the PowerBook 500 series and the Quadra 660AV and 840AV. They have a PlainTalk input, and it works only with a line-level signal (the kind found on cassette decks and VCRs) or with a PlainTalk microphone. Plugging a regular mic into that jack won't hurt anything; it just won't work.

The PlainTalk mic has a plug that's a quarter of an inch longer than a standard miniplug. When you insert the PlainTalk mic's plug into that jack, it makes contact with a powered connector. Contact with the powered connector gives the PlainTalk mic the juice it needs to operate correctly. Standard-length miniplugs can't reach the connector, and for good reason. If they used the extra boost of juice, it would be too much.

The only way to use a regular mic with the PlainTalk input jack is to run the mic through a *preamp* (a device that adjusts the mic's signal). You can do this by plugging the mic into a sound-mixing board, since it comes with a preamp, and then plugging the mixing board into the Mac's soundinput port. You can get mixing boards at electronics stores, such as Radio Shack. The cheapest one costs around \$35, but to get a good one, expect to spend around \$300.

BOB: The cheapest way to go is to use a PlainTalk mic for voice input. If you don't already have one, you can pick one up from Apple for under \$40.

Bob LeVitus is the director of evangelism for Power Computing. Christopher Breen is a San Francisco Bay Area musician who suffers from LWAS (Lloyd Webber Aversion Syndrome).

You can find the shareware and freeware programs referenced in this article in the Mac-User and ZD Net/Mac areas on CompuServe and eWorld. See How to Reach Us for instructions on accessing ZD Net/Mac.

## PERSONAL MAC

## Don't Let Them Eat Fruitcake

Sick of fruitcakes, Chia pets, and neckties? Andy's gift guide is guaranteed to satisfy the Mac user in your life — even if you have to treat yourself.

#### BY ANDY IHNATKO

IT'S A COZY, winter-wonderlandish holiday evening. Mom's in the kitchen, doing what she does best: scrutinizing acres of data on her PowerBook, calculating long-range projections of the spot metals market for her investment firm. Dad's in the den, trying to get the holiday lights to work. After two hours of frustration, he will finally determine that it's his scanner refusing to relinquish the serial port, and after a restart and a brief prayer, he will be rewarded by seeing his modem's "OH" and "CD" lights finally come to life. He will indeed be able to log onto America Online and have a basket of exotic

cheeses sent to his mother overnight. And Junior's in his bedroom, snuggling up close to his Performa, looking for saucy images on the Web, sugarplums of a decidedly different sort dancing in his head.

Well, Norman Rockwell it ain't, but these are the '90s, after all, and the members of this family should be thankful that on Christmas Eve they're even in the same house together. And the following items aren't exactly a Red Ryder Pump-Action BB Rifle with a compass in the stock either, but they're nonetheless likely to float the boats of the Mac-heads on your gift list.



YOU'LL NEVER throw away another file again once you have an lomega Zip ▲ removable-cartridge drive connected to your Mac. When you can buy a 100-MB cartridge for \$19, I mean, why bother throwing out all of those Word Settings (x) files? Sure, its technology may be less durable than that of other cartridges, but with a drive that's priced to move at \$199, most people won't care one bit. 801-778-1000.

FOR FUN WITH FIGURES, try Fractal Design's Poser ▶ (\$199), which does for the human figure what KPT Bryce did for planets and terrain. Giving you a variety of basic human models you can customize and then pose in lifelike (or unlifelike) positions, it's not only a useful thing to have in your graphic-design tool chest but also loads of fun to play with. Noodling around with Poser will bring you right back to those days of your youth when you spent hours on the living-room floor with your Barbies. GI Joes. I meant to say GI Joes. 408-688-8800.



WHAT DO NEWTON MessagePad 100 owners envy most of all about the more sophisticated 110 and 120 models? Not the additional memory or the longer battery life but that snazzy built-in lid that protects the screen. Envy no more, with a snappy Flip-Lid Classic ▶, from The MODELSHOP. Made of

sturdy black aluminum, it installs (and removes) in seconds with the use of miracle Velcro technology, and its double hinges allow it to serve as a convenient angled stand. Available from PDADirect, 800-279-4732 or 219-882-5228, for \$39.95.


PHOTOGRAPHY / MICHAEL FALCONER




CHEER UP. Just because vou're a computer geek doesn't mean you can't appreciate the finer arts. But when dressing up a dreaded office or apartment, shun those gaudy and overpriced Renoirs, Chagalls, and Lichtensteins in favor of an actual memory or logic board from a Cray 1 supercomputer, lovingly mounted in space-age acrylic for a lifetime of viewing pleasure. They're \$199 and \$249, respectively, and are available from Tony Cole, at MemoryBilia Computers. 510-881-1772.



LET'S BE FRANK: The World Wide Web caught everyone by surprise. There we were, secure in the knowledge that our V.32bis modems were plenty fast for anything an online service wanted to throw at us, not knowing there were nefarious plans afoot to create an infrastructure for live multimedia via the Internet. Unless you want to wait all day for that live image of a coffeepot in Stuttgart, a 28.8-kbps modem such as the Global Village **Teleport Platinum** ▲ (\$279) is in your future. 408-523-1000.







UNTIL THE EVIL SCIENTISTS of the world perfect cold-fusion power supplies for notebook computers, there will always be those awkward moments when you'll have to shut down your PowerBook and pick up a book

instead. Be prepared with one of these fine titles at the ready: Silicon Snake Oil, a wonderful cautionary essay about the Internet; Microserfs, by Douglas Coupland, a taut novel about Microsoft programmers who flee the mother ship to seek their fortunes; and *MacUser* contributing editor Ted Landau's *Sad Macs*, *Bombs*, *and Other Disasters*, the hardware- and software-troubleshooting guide that ought to ship with every Mac.

#### KWIK KWIZ TIME, KIDS!

What's exactly 3.5 inches high? That's right: the Army's S9JNA field-rocket ammunition! Those little babies helped keep the peace during the Cold War . . . now the sturdy (and I'm talking sturdy) rope-handled crates they were shipped in can keep an eye on more than 600 of your floppies. Angry military stenciling and superdense wood say "No" to would-be masterdisk pilferers, with a capital "Nyet!" Just \$10 from American Science & Surplus, whose catalog is a pretty good gift in itself. 708-982-0870.

WAIT A MINUTE! Still shoving that tired old mouse around? Spinning your wheels in squaresville with a trackball? Get hep to the scene, Daddy-o, with the ALPS GlidePoint ▶ touch-cursor device. Using the same technology as the trackpads in the PowerBook 500 series, the GlidePoint (\$99) offers surprisingly fine, smooth cursor and pointer control in a device that fits in the palm of your hand or in a corner of any keyboard. 800-950-2577 or 408-432-6000.



PARANOID? ME TOO, so here's the ultimate in data security, courtesy of Man & Machine, Inc.: the InvisiView — a special modification to your PowerBook that makes the contents of its screen completely invisible to everyone in the room but you ... provided you're wearing your

special lightly tinted InvisiView spy sunglasses. When you've made it back to C.O.N.T.R.O.L. headquarters, a snap-on screen filter restores the screen to normal operation. \$295, plus the cost of shipping your PowerBook to Man & Machine for installation. 301-277-3760.

DO THE LUCKY FOLKS on your shopping list need a color printer? Unless they want to supplement their scholarships by selling fake



IDs to underage classmates, probably not. But color printers are dang fun nonetheless, and there's no easier way to get toddlers to pick

> up lucrative Photoshop skills than to promise them color output. And these days, you can find color printers that are as cheap, crisp, and easy to run as monochrome inkjet models. The Apple StyleWriter 2400 ◀ (\$525 list) isn't the cheapest color printer available, but its ColorSync software makes it one of the most accurate. 800-538-9696 or 408-996-1010.



**DIFFERENCE** between a Galaxy- and Constitution-class starship? Where is Starfleet Academy's Flight Range located? Which Star Trek episode did Joan Collins appear in? If your kids don't know all this stuff, then for heaven's sake, buy them the Star Trek Omnipedia CD-ROM (\$79.95) before their classmates' heartless taunts of "boch ghlchraj!" cause deep emotional scars. With voice input and output and scads of video clips and stills illustrating practically every aspect of the Trek universe, the Omnipedia can bring almost anyone up to warp speed in no time flat. Simon & Schuster Interactive, 800-983-5333 or 310-793-0600.

#### PEOPLE WITH POWER MACS

and a thirst for speed are usually familiar with the concept of "chipping": yanking out the clock crystal that the Mac came with and substituting a faster one, resulting in a serious speed boost for frighteningly little money. Also more than a little frightening, however, is the prospect of performing that sort of delicate surgery by yourself. The **Newer** Technologies PowerClip ▶

and MacClip products accomplish the same thing with a small clothespinlike device that clips over your Mac's oscillator in a jiffy and can be removed as easily. The PowerClip (\$129) boosts Power Macs' speed by up to 33 percent; the MacClip (also \$129) increases Quadras'

by 40 percent. 316-685-4904.

DO YOU OWN A POWER MAC 9500? We all hate you. Are you whining about the cost

of memory too? We hate you even more. We are also duty-bound, however, to call your attention to the adapters offered by SIMMSaver Technology and Newer Technology, called, respectively, the DIMMSaver (\$79) and the DIMM Tree (\$68).

These nifty gewgaws allow two 72-pin SIMMs to take the place of one 168-pin DIMM. For the proletariat, SIMMSaver also offers adapters for using several old 30-pin SIMMs to take the place of a single 72-pin SIMM. For those who feel that giving such a thing to your sweetheart is like buying him or her a cubic zirconia, real memory is the gift that lasts forever (or at least until the next change in memory-module design). 800-636-7281 or 316-264-2244.

3443, has rooms

reasonably priced

FINALLY, WHAT COULD BE A BETTER GIFT than a getaway

## The Two Dads

BY RIK MYSLEWSKI AND JIM SHATZ-AKIN

**JIM:** The days are getting shorter. **RIK:** The lines at Toys 'R' Us, longer.

JIM: It's that time of year again. RIK: Kwanza. Hanukkah. The solstice.

JIM: Christmas.

**RIK:** Holidays. Family. And the annual appearance of that time-honored holiday tradition: rank commercialism.

JIM: How convenient of you to mention rapacious greed. Gives me a chance to vent. RIK: Here it comes: Daddy Jim's character-licensing

rant.

JIM: Well, it bugs me that some software publishers want you to shop for software just like you do for breakfast cereal.

RIK: What's wrong with well-known fuzzy friends who induce a child to fall under the spell of an educational message?

JIM: Nothing. Trouble is, though, most kids' software based on popular characters is downright *crummy*. Disney's **The Lion King** lumbers immediately to mind. **RIK:** You're right, there. Slapdash animations. Tedious games.

JIM: Turner Interactive's The Pagemaster is a little better but is still underwhelming. Choppy performance. Film clips with sound tracks that don't sync up right.

RIK: In past months, you've complained about ImageSmith's weak Yearn 2 Learn Peanuts and Yearn 2 Learn Snoopy titles and Big Top's snoozy Hello Kitty series.

**JIM:** A lethargic litany of licensed lousiness.

**RIK:** But aren't you being a bit negative for this happy holiday season? Familiar TV and movie characters don't *always* mean wretched software. E\*A Kids'

Sesame Street Letters lives up

to its PBS ancestry, and Big Top's Cartoon Toolbox Starring Felix the Cat lets kids have a blast making their own cartoons.

JIM: OK, I'll temper my rant.

Parents shouldn't shun all

Hollywood software, but they should definitely approach with caution if there's a popular character on the box.

**RIK:** More to the point, the best software stands alone — it

doesn't need characters from movies or TV.

JIM: Let's give some
examples from the best of
the upcoming releases.
They're not out yet, but
you can be sure most
of these will appear in

of these will appear in stores well before that last mad holiday buying rush.

**RIK:** As sure as there's an "X" in Christmas.

JIM: For example, look for MECC's Maya Quest — an inquiry into the disappearance of the Mayan civilization, for ages 10 to 16. And don't miss Theatrix Interactive's Bumptz Science Carnival and Snootz Math Trek; they're fun exploration and skill-drill games for kids in primary school.

RIK: I'd elevate Bumptz and

Snootz from merely fun to downright hilarious. And for more holiday merriment, check out **Pantsylvania**, Headbone Interactive's trek through a trousercentric town.

JIM: Bad puns forever! For kids below the age of pun-sentience, have a look for My Make-Believe Castle, from LCSI; GeoSafari Multimedia, from Educational Insights; and Jack's House, from Kids Count Entertainment.

RIK: Finally, being a shameless fan of most Edmark software, I'll bet that Thinkin' Things
Collection 3 and Trudy's Time and Place House — the newest offerings in the excellent "...
Things" and "... House" series — will join my all-time favorite-gift list

JIM: Speaking of all-time favorites, shall we list a few?
RIK: Better yet, let's wash down a couple of pieces of Hanukkah gelt with some fortified eggnog and indulge in that great — if embarrassing — holiday tradition: caroling.
JIM: You don't mean . . . ?
RIK: Yes. Software in song. You at home, gather the kids by the fire

and join in.

JIM: Are you sure you want to do this?

RIK: Trust me . . .

#### Dads' Gift Directory

#### **Rated products**

Earth Explorer 4444 (ages 10 and up; CD-ROM; list price, \$99), Claris, Santa Clara, CA; 408-987-7000. Elroy Goes Bugzerk § § § (ages 7 − 12; CD-ROM; list price, \$50), Headbone Interactive, Seattle, WA: 206-323-0073. Big Top's Cartoon Toolbox Starring Felix the Cat \*\*\* (ages 7 and up; CD-ROM; list price, \$55), Big Top Productions, San Francisco, CA; 415-978-5363. Jack's House  $441\frac{1}{2}$  (ages 2 – 8; CD-ROM; list price, \$40), Kids Count Entertainment, Evanston, IL: 708-272-9766. The Lion King  $\clubsuit \frac{1}{2}$  (ages 3-9) CD-ROM; estimated street price, \$40), Disney Interactive, Burbank, CA; 818-543-4300. Math Workshop  $\frac{1}{2}$   $\frac{1}{2}$  (ages 6 – 10;

Math Workshop \$\$\$\$ (ages 6 – 10; CD-ROM; estimated street price, \$40), Brøderbund, Novato, CA; 415-382-4400.

The Pagemaster § § § (ages 6 – 12; CD-ROM; list price, \$50), Turner Interactive, Atlanta, GA; 404-885-7972.

Sesame Street Letters § § § § (ages 3 – 6;

Sesame Street Letters § § § § (ages 3 – 6 CD-ROM; estimated street price, \$40), E\*A Kids, San Mateo, CA; 415-571-7171.

#### Other recommended products

Bumptz Science Carnival and Snootz Math Trek, Theatrix Interactive, Emeryville, CA; 510-658-2800. GeoSafari Multimedia, Educational Insights, Dominguez Hill, CA; 310-884-1931. Living Books series, Living Books, Novato, CA: 415-382-7818. Maya Quest, MECC, Brooklin Park, MN: 612-569-1500. My Make-Believe Castle, LCSI, Highgate Springs, VT; 514-331-7090. Pantsylvania, Headbone Interactive, Seattle, WA; 206-323-0073 Reader Rabbit series, The Learning Company, Fremont, CA; 510-792-2101. Thinkin'Things series and . . . House series, Edmark, Redmond, WA; 206-556-8484. Wiggleworks series, Claris, Santa Clara, CA; 408-987-7000.

#### It's a Children's Software Wonderland (to the tune of "Walkin' in a Winter Wonderland")

Holidays! Time for giving,
And extravagant living.
For kids on your list,
Not ready for **Myst**,
It's a children's software wonderland.

There are games that'll teach 'em.
Play's a great way to reach 'em.

Math Workshop is fun;
It's from Brøderbund,
A top kids' company in wonderland.

Thinkin' Things are tons of fun to play with.
We like each collection: 3, 2, 1.
Captivate your kids (if they're creative),

'Cause only teasing siblings is more fun.

Claris software's top-drawer,
Wiggleworks, Earth Explorer,
And Headbone's Elroy,
That bug-lovin' boy,
Will chase his dog through software
wonderland.

(Instrumental break. Kazoos, jugs, and nose flutes are all acceptable.)

Reader Rabbit's cloying but successful,
When it comes to teaching kids to

**Living Books** are clever and less stressful,

But cutesy Rabbit gives kids what they need.

Keep this one rule in mind,
When kids' software you're buyin',
"It's got to be cool,
And more fun than school,"
Then your kids will learn in
wonderland;
Mousin' round in software
wonderland;

It's a — Children's software — Wonderlaaaaaaand!

**RIK:** There. Was that so bad? **JIM:** Yes.

## **The Game Room**

BY BOB LEVITUS

**IF THE BEST GIFTS** are those that go on giving, then computer games are clearly the gift of choice for everyone on your holiday list, right? All you need to do is match the right games to the right loved ones — or not-so-loved ones, since a really good game can also get less favorite folks out of your hair for *months*.

#### For Your Beloved

My motto is, "If you really love 'em, give 'em something addicting."
That way, you'll always know where to find your Mac-enslaved sweetheart.

For puzzle lovers, check out Jigsaw-It! ▼ (**\*\*\***; list price, \$58 on CD-ROM, \$48 on floppy), from Dynaware (415-349-5700), with over 100 puzzles plus the ability to make custom puzzles from any PICT file that fits your beloved's tastes such as, say, a scanned-in photo of you looking your cutest. While you're cranking out custom puzzles, you can also make self-running greeting-card puzzles and send them to all your Mac-owning friends — a nifty and thrifty gift, since all you need is a floppy disk (all those extra AOL disks are perfect).



A more cerebral but equally addicting choice is SimCity 2000 (\$\$\$\$\frac{1}{2}\$; list price, \$50 on floppy, \$70 on CD-ROM), from Maxis (800-336-2947 or 510-254-9700). More than a game, SimCity 2000 is a sophisticated city simulator; addicts have been known to spend months modeling a single city. The player controls everything from power to buildings to water (but not natural disasters), so it's a great way to satisfy your beloved's thirst for power *outside* of your relationship.

For stressed-out significant others in need of a somewhat more contemplative diversion, I suggest Ishido (\$\$\$\$; estimated street price, \$30), from MacPlay (800-462-2752 or 714-553-6655). The board and playing pieces are beautiful, making Ishido refreshingly relaxing

to play. The game itself is insidious — simple to learn but difficult to master. Each game teaches players something new about strategy and leaves them thinking, "I'll try just one more time."

#### For the Party Host

Who needs roasted chestnuts when you can gather everyone around the Mac for a rousing session of the new Trivial Pursuit Interactive Multimedia Game (\$\$\\\^2\)! (list price, \$30) on CD-ROM? Yes, it's the hoary old board game, but Virgin/Parker Brothers (800-874-4607) has spiffed it up for the '90s by incorporating audio, video, and pictures. It's a blast from the past for up to six celebrants, and the new fast-play game provides all the fun of the original but in a lot less time.

If you or your party-hosting friend have the horsepower for it (a Quadra-class or PowerPC system), price, \$70), an incredibly realistic golf simulation — on CD-ROM or floppy — from Access Software (800-800-4880 or 801-359-2900), lets you gather as many as eight buddies for some weatherimpervious virtual golf. Here's the cool part: All eight of you can be at one Mac, or you can play over an AppleTalk network (just tell everyone the party is BYOP bring your own PowerBook). Oh yeah, and with an AV Mac, you can use voice commands to choose your club and shot. FORE!

#### Kid Stuff

OK, I'm not one of *MacUser's* official "Two Dads," but I do have two kids who share their computer with lots of friends and neighbors. With luck, their tastes will be in sync with those of the kids you know.

Six-year-old Allison's friends tend to favor stuff with lots of *click points*— objects they can click on to make things happen. Among their most frequently played CD-ROMs are the ones (there are several)

from Humongous Entertainment (800-499-8386 or 206-485-1212) that star the Putt-Putt and Fatty Bear characters — two faves are Putt-Putt Joins the Parade (意意意意); estimated street price, \$40) and Fatty Bear's Birthday Surprise ( street price, \$40). Also high on their list are any of the Living Books, from Random House/Brøderbund (800-521-6263 or 415-382-7818), especially Arthur's Teacher Troubles ( \*\* \* \* 12; estimated street price, \$40). Threeyear-old Jacob hasn't quite got the hang of the mouse yet, but he still enjoys watching his sister play the **Humongous and Living Books** discs. In my humble opinion, you can't go wrong with either series for kids between 3 and 8.

A more constructive CD-ROM for prereaders would be Reader Rabbit's Interactive Reading Journey (\$\$\$\$; list price, \$99), from The Learning Company (800-852-2255 or 510-792-2101). Allison fell in love with it last spring, played it through two separate times, and pretty much learned to read by summer.

#### In the Teen Spirit

If your favorite teenagers are into weaponry, aliens, and gore-strewn mayhem, by all means get them a copy of the greatest first-person deathfest yet: Marathon (\$\$\$\$; estimated street price, \$40), from Bungie Software (312-563-6200). Rumor has it that Marathon 2 will be in stores by the time you read this; although I haven't seen it yet, it's probably a good choice as well.

For a nonviolent gift that's also in tune with adolescent angst, try Troubled Souls ▶ (養養養士; estimated street price, \$30), a gothic arcade game from Varcon Systems (619-563-6700). Troubled Souls features gorgeous graphics, subtle music, and addictive game play. It requires a nimble mind as well as a deft hand, which makes it

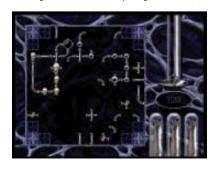
just right for those less pugnacious pubescent types.

#### For Everyone Else

If any of your remaining gift targets are sci-fi fans, try Dark Forces (\$\$\$\frac{1}{2}; estimated street price, \$45), from LucasArts (415-721-3300). Players of this CD-ROM get to join the Rebel Alliance, infiltrate the Empire, and then battle every man and machine the Imperial Forces can muster. Fast and furious finger-twitching battles are interspersed with motion-video sequences to make for a compelling Marathon-meets-Darth-Vader sort of experience.

Got anyone left on your list? Whether they're Generation X'ers or Generation Ex-Lax'ers, I recommend Loony Labyrinth ( ( ) ist price, \$60), the latest pinball simulation from StarPlay (800-203-2503 or 970-447-9562). Those old enough to remember playing real pinball machines will be amazed at how believable it is. It's just like the real thing, except that all the rollovers work all the time and there's no sticky Coke residue on the tabletop. You can even nudge the table to coerce the ball into going where you want it to (but be careful not to Tilt).

Bob LeVitus is undergoing treatment for game addiction. He is also director of evangelism for Power Computing.





## The Applepaedia Britannica

### I LOVE ANOMALIES — I'M ALWAYS

## looking for what's out of whack and trying to understand why — and the high-

technology scene never disappoints me. Here's an anomaly that sticks out like a Mac at PC Expo: We live in an age where information is king and terms such as *information superhighway* are tossed around along with *information at your fingertips* and the regrettably unforgettable *knowledge worker*. How, then, can an information icon such as the Encyclopaedia Britannica be going down the tubes? After all, the Britannica embodies information.

On the surface, you could say it's because this venerable institution exemplifies an old medium floundering in a new age. That may be true, but how many other old-media outlets are dying so quickly? There has to be more to it than that! Besides, there's no new-media substitute for the Encyclopaedia Britannica.

It's probably a combination of societal and market variables that's hurting the Britannica. Its marketing is old-fashioned. Door-to-door sales, if you haven't noticed, are frowned upon nowadays. And the old-fashioned sales pitches probably don't help either.

Whatever the reason for its decline, the Encyclopaedia Britannica must move quickly to a new format and model. Suppose you could get something called the Multimedia Encyclopaedia Britannica (MMEB) on an affordable CD-ROM. Would you even consider the competition? I doubt it. The Britannica company has argued that the entire encyclopedia has to fit on one CD-ROM (who knows why that's the thinking?). So it created a text-only CD-ROM that sells for \$995. Needless to say, sales haven't been brisk. Obviously the company simply doesn't get the picture.

Now how about this for an idea: Have

Apple buy the Britannica operation and maintain it as a resource oriented toward home Mac users. To add value, Apple could make the encyclopedia real-time by turning eWorld into an information server to be used in conjunction with the MMEB CD-ROMs.

Bear in mind that if Apple doesn't do this,

Microsoft will. Forbes magazine has been goading Microsoft to buy Britannica for some time now. Microsoft, in case you haven't noticed, has been buying into publishing houses and obtaining the digital rights to all sorts of stuff. Hang out in publishing circles, and you'll hear that Micro-

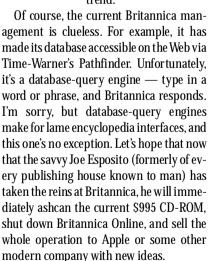
soft could be the world's biggest publisher of print and electronic media sometime after the year 2000.

Until now, Microsoft has concentrated its energies on grabbing rights to old material for repurposing on CD-ROM. But how long before Bill Gates sees a gold mine in the backlist at Simon & Schuster or Random House and starts making multibillion-dollar offers? It's reminiscent of Ted Turner buying old movie studios to get at the archives. There's gold in them thar hills. And the gold is now all the more valuable since Congress changed the copyright laws so fewer and fewer products fall into the public domain.

Both Apple and Microsoft are in a good position to make a move for Encyclopaedia Britannica. So are CompuServe, Prodigy, and America Online, although their combined infatuation with the Internet lessens the chances of their seeing this opportunity.

Here's how it would work: You sell a tendisk CD-ROM system called the Multimedia Encyclopaedia Britannica. You can sell it stand-alone or as a complete computer system (an Apple advantage) or with a modem and an account on the Britannica online service (a part of eWorld, Microsoft Network, or whatever). The online service would be an intense information provider designed for basic research and as a children's homework helper. Prodigy has

already demonstrated that an online homework helper can be a phenomenal success. For years we've heard predictions that there would be a convergence between CD-ROM technology and the online world. The MMEB could be the fuse to ignite a new market segment and begin that trend.



If the new home of Britannica were to be Apple, eWorld could really become a place worth visiting. As important, the intellectual tradition embodied in Britannica would live on. Hey Joe: Do it now.

